2018 ANNUAL REPORT Town of Craftsbury Jan. 1, 2018 - Dec. 31, 2018 & Craftsbury School District



Craftsbury Town Hall

Please bring this report with you Tuesday March 5, 2019 Town Meeting @ 9:00am School Meeting @ 1:00pm

4th Annual Craftsbury Town Meeting Day Food Drive ***To benefit: Hardwick Area Food Pantry, Inc.***

CRAFTSBURY INFORMATION

Website : www.townofcraftsbury.com

Telephone Numbers: Craftsbury Dog Warden—Emily Thompson Craftsbury Fire Dept Craftsbury Fire Warden Andrew Marckres Craftsbury Justices of the Peace: Timothy Fritz Hester Fuller David Rowell Yvette Brown	586-7786 cell 279-5494 586-2887 586-2515 586-7798 586-7766	Town Clerk's Office:Open Tues- Fri 8:30am-4:00 pmMailing Address:P O Box 55Craftsbury, VT 05826E-mail: craftsbury@gmail.comCraftsbury Public Library Hours:Sun. 11:00am - 1:00pmMon. 2:00pm - 5:00pmTues. 10:00am - 8:00pmWed. 10:00am - 1:00pmThur. 2:00pm - 5:00pm
James Flint Craftsbury Post Office (Village)	586-9650	Fri. 10:00am - 8:00pm Sat. 10:00am - 1:00pm
Craftsbury Post Office (Common) Craftsbury Public Library Craftsbury School (Elementary) Craftsbury School (Academy) Craftsbury Select board—Susan Houston Craftsbury Select board—James Jones Craftsbury Select board—Bruce Urie Craftsbury Select board—Bruce Urie Craftsbury Town Clerk's Office Craftsbury Town Clerk (Fax) Craftsbury Town Garage Orleans Southwest Supervisory Union	586-9683 586-9671 586-2541 586-2873 586-2292 755-6713 586-2823 586-2323 586-2271 472-6531	Craftsbury Post Office: <u>Window Hours:</u> MonFri. 7:30am-11:30am/12:30pm-2:30pm Sat. 7:30am - 10:30am <u>Closed (Lunch) 11:30am - 12:30 pm</u> <u>Lobby Hours:</u> Mon Sat. 6:30am - 6:30pm Box mail available by 10:00am <u>Craftsbury Common Post Office:</u> <u>Window Hours:</u> MonFri. 7:30am - 11:30am Sat.8:00am - 11:00pm <u>Lobby Hours:</u> MonFri. 8:00am-5:00pm Sat. 8:00am-11:00am Box mail available by 10:00am
Rescue Squad Emergency VT Fish & Wildlife Dept VT Poison Center VT State Police	472-6666 802-241-3700 802-658-3456	<u>Craftsbury Recycling & Trash</u> www.lrswmd.org (price increase will be happening, check their Website) <u>Saturdays 9:00am—1:00pm</u> <u>Trash cost:</u> 45 gallon bag / \$6.00 30 gallon bag / \$6.00 15 gallon bag / \$4.00 15 gallon bag / \$2.00 <u>Recycling cost:</u> 15 gallon bag / \$1.00
Branch Cemetery: Jane Linck	586-9629	Craftsbury School Board Meetings: 3rd Tuesday of the Month @ Craftsbury Academy 6:00pm
E. Craftsbury Cemetery: Barbara Paterson	586-2863	(note: date/time may change)
Village Cemetery: Carolyn Ryan Common Cemetery: Mike Martin Sexton: Mike Martin	586-2818 586-9956	<u>Craftsbury Select Board Meetings:</u> 1st & 3rd Tuesday of the month @ Craftsbury Town Hall 7:00pm

2018 Dedication

Nancy Richardson & Jane Linck

Every year we dedicate the book to someone who has dedicated their time and efforts to help make Craftsbury what it is. Craftsbury Academy is a huge part of what makes this town special.

Nancy Field Richardson and Jane Merrill Linck are two people who have dedicated a great part of their life to the school system. Their friendly personality and knowledgeable history of the school helped all who walked into or called their office a welcoming and good experience. We, at the Town office knew, if we had a question, they would be the ones to go to get the answers.

They both attended Craftsbury Academy and graduated in 1971.

Nan Richardson worked 43 years at the Academy starting in 1975 - 76. She took one year off to have her son Sterling and worked $\frac{1}{2}$ time the year after her daughter Sara's birth.

Jane Linck worked 33 years at the Academy, beginning in 1972-73. She worked as a paraprofessional from 1985 - 89 with Mrs. Thompson and was back in the office 1981 to 2018. She has two children, Jennifer and Robert.

Their jobs consisted of helping in the kitchen, unskilled nursing, janitor work, scheduling, helping with alumni records, basketball score clock and score books and managed all student accounts and records and daily office work.

They have worked under 14 principals in that time and saw many changes.

The pay during their beginning years was \$70.00 a week. There were 2 people at central office Mr. O'Brian and Mrs.Tousant.

The word is **dedication** and we want Nan and Jane to know that we appreciate their years of service to the Academy and this town.

We hope they have many years of happy and healthy retirement!

Craftsbury Town Report - Table of Contents

Dedication3Table of Contents / Auditors' Report & Town Meeting Information4-6Craftsbury Town Warning7-9Abstract of 2018 Town Meeting Minutes10Elected Town Officers111Appointed Town Officers12-13Select Board Report & Budget14-18Statement of Receipts and Disbursements20Balance Sheet21Statement of Taxes Raised22Statement of Town Indebtedness/Delinquent Taxes/ Town Assets23Additonal Town Accounts24-252017 Billed Grand List—Tax Book Report & Form 41126-27Education Tax Rates28Act 68 Cash Flow29-30FY2018 Education Funding Summary31Dog License Report32Fire Department Report33-35Recreation Committee36-37Antiques & Uniques38Craftsbury Soplings41Conservation Commission Report42Planning Commission Report43Forest Committee44Energy Committee Report43Forest Committee Report44Craftsbury Comment Society Report47Historical Society48Craftsbury College53Wonder Arts54Craftsbury Mental Health Resource Group55Agencies Requesting Town Funds56-57	Craftsbury Information Page	Inside Front Cover
Table of Contents / Auditors' Report & Town Meeting Information4-6Craftsbury Town Warning7-9Abstract of 2018 Town Meeting Minutes10Elected Town Officers111Appointed Town Officers12-13Select Board Report & Budget14-18Statement of Receipts and Disbursements19Town Salaries, Assessments20Balance Sheet21Statement of Taxes Raised22Statement of Town Indebtedness/Delinquent Taxes/ Town Assets23Additional Town Accounts24-252017 Billed Grand List—Tax Book Report & Form 41126-27Education Funding Summary31Dg License Report32Fire Department Report32Fire Department Report33-35Recreation Commitsion Report44Conservation Commission Report44Energy Committee44Energy Committee Report45Website Committee Report46Village Improvement Society Report47Historical Society48Craftsbury College53Wonder Arts54Craftsbury Mental Health Resource Group55Agencies Requesting Town Funds56-57		
Craftsbury Town Warning7-9Abstract of 2018 Town Meeting Minutes10Elected Town Officers111Appointed Town Officers12-13Select Board Report & Budget14-18Statement of Receipts and Disbursements19Town Salaries, Assessments20Balance Sheet21Statement of Taxes Raised22Statement of Taxes Raised22Statement Of Town Indebtedness/Delinquent Taxes/ Town Assets23Additional Town Accounts24-252017 Billed Grand List—Tax Book Report & Form 41126-27Education Tax Rates28Act 68 Cash Flow29-30FY2018 Education Funding Summary31Dg License Report32Fire Department Report33-35Recreation Committee36-37Antiques & Uniques38Craftsbury Soplings41Conservation Commission Report42Planning Commission Report43Forest Committee44Energy Committee Report45Website Committee Report46Village Improvement Society Report47Historical Society48Craftsbury Community Care Center52Sterling College53Wonder Arts54Craftsbury Mental Health Resource Group55Agencies Requesting Town Funds56-57		
Abstract of 2018 Town Meeting Minutes10Elected Town Officers11Appointed Town Officers12-13Select Board Report & Budget14-18Statement of Receipts and Disbursements19Town Salaries, Assessments20Balance Sheet21Statement of Taxes Raised22Statement of Town Indebtedness/Delinquent Taxes/ Town Assets23Additional Town Accounts24-252017 Billed Grand List—Tax Book Report & Form 41126-27Education Tax Rates28Act 68 Cash Flow29-30FY2018 Education Funding Summary31Dog License Report32Sing License Report33-35Recreation Committee36-37Antiques & Uniques38Craftsbury Community Visit Program "Task Force"39-40Craftsbury Saplings41Conservation Commitsion Report42Planning Commission Report43Forest Committee44Energy Committee Report45Website Committee Report47Historical Society Report47Historical Society Center52Sterling College53Wonder Arts54Craftsbury Mental Health Resource Group55Agencies Requesting Town Funds56-57		
Elected Town Officers11Appointed Town Officers12-13Select Board Report & Budget14-18Statement of Receipts and Disbursements19Town Salaries, Assessments20Balance Sheet21Statement of Taxes Raised22Statement of Taxes Raised23Additional Town Accounts24-252017 Billed Grand List—Tax Book Report & Form 41126-27Education Tax Rates28Act 68 Cash Flow29-30Fy2018 Education Funding Summary31Dog License Report32Fire Department Report33-35Recreation Committee36-37Antiques & Uniques38Craftsbury Community Visit Program "Task Force"39-40Craftsbury Saplings41Conservation Commission Report42Planning Commission Report43Forest Committee Report45Website Committee Report45Website Committee Report46Village Improvement Society Report47Village Improvement Society Report48Craftsbury Public Library Annual Report49-51Craftsbury Community Care Center52Sterling College53Wonder Arts54Craftsbury Mental Health Resource Group55Agencies Requesting Town Funds56-57		
Appointed Town Officers12-13Select Board Report & Budget14-18Statement of Receipts and Disbursements19Town Salaries, Assessments20Balance Sheet21Statement of Taxes Raised22Statement Of Town Indebtedness/Delinquent Taxes/ Town Assets23Additional Town Accounts24-252017 Billed Grand List—Tax Book Report & Form 41126-27Education Tax Rates28Act 68 Cash Flow29-30FY2018 Education Funding Summary31Dog License Report32Fire Department Report33-35Recreation Committee36-37Antiques & Uniques38Craftsbury Community Visit Program "Task Force"39-40Craftsbury Spalings41Conservation Commission Report42Planning Commission Report44Energy Committee Report45Website Committee Report47Historical Society48Craftsbury Community Care Center52Sterling College53Wonder Arts54Craftsbury Mental Health Resource Group55Agencies Requesting Town Funds56-57		
Select Board Report & Budget14-18Statement of Receipts and Disbursements19Town Salaries, Assessments20Balance Sheet21Statement of Taxes Raised22Statement Of Town Indebtedness/Delinquent Taxes/ Town Assets23Additional Town Accounts24-252017 Billed Grand List—Tax Book Report & Form 41126-27Education Tax Rates28Act 68 Cash Flow29-30FY2018 Education Funding Summary31Dog License Report32Fire Department Report32Fire Department Report33-35Recreation Committee36-37Antiques & Uniques38Craftsbury Community Visit Program "Task Force"39-40Craftsbury Commission Report42Planning Commission Report44Energy Committee Report45Website Committee Report45Website Committee Report46Village Improvement Society Report47Historical Society48Craftsbury Public Library Annual Report49-51Craftsbury Community Care Center52Sterling College53Wonder Arts54Craftsbury Mental Heatth Resource Group55Agencies Requesting Town Funds56-57		
Statement of Receipts and Disbursements19Town Salaries, Assessments20Balance Sheet21Statement of Taxes Raised22Statement Of Town Indebtedness/Delinquent Taxes/ Town Assets23Additional Town Accounts24-252017 Billed Grand List—Tax Book Report & Form 41126-27Education Tax Rates28Act 68 Cash Flow29-30FY2018 Education Funding Summary31Dog License Report32Fire Department Report33-35Recreation Committee36-37Antiques & Uniques38Craftsbury Community Visit Program "Task Force"39-40Craftsbury Commission Report42Planning Commission Report43Forest Committee44Energy Committee Report45Website Committee Report46Village Improvement Society Report47Historical Society48Craftsbury Ommunity Care Center52Sterling College53Wonder Arts54Craftsbury Mental Health Resource Group55Agencies Requesting Town Funds56-57		
Town Salaries, Assessments20Balance Sheet21Statement of Taxes Raised22Statement Of Town Indebtedness/Delinquent Taxes/ Town Assets23Additional Town Accounts24-252017 Billed Grand List—Tax Book Report & Form 41126-27Education Tax Rates28Act 68 Cash Flow29-30FY2018 Education Funding Summary31Dog License Report32Fire Department Report33-35Recreation Committee36-37Antiques & Uniques38Craftsbury Community Visit Program "Task Force"39-40Craftsbury Saplings41Conservation Commission Report42Planning Commission Report43Forest Committee44Energy Committee Report45Website Committee Report46Village Improvement Society Report47Historical Society48Craftsbury Public Library Annual Report49-51Craftsbury Community Care Center52Sterling College53Wonder Arts54Craftsbury Mental Health Resource Group55Agencies Requesting Town Funds56-57		
Balance Sheet21Statement of Taxes Raised22Statement Of Town Indebtedness/Delinquent Taxes/ Town Assets23Additional Town Accounts24-252017 Billed Grand List—Tax Book Report & Form 41126-27Education Tax Rates28Act 68 Cash Flow29-30FY2018 Education Funding Summary31Dog License Report32Fire Department Report33-35Recreation Committee36-37Antiques & Uniques38Craftsbury Community Visit Program "Task Force"39-40Craftsbury Saplings41Conservation Commission Report42Planning Commission Report43Forest Committee44Energy Committee Report45Website Committee Report46Village Improvement Society Report47Historical Society48Craftsbury Public Library Annual Report49-51Craftsbury Community Care Center52Sterling College53Wonder Arts54Craftsbury Mental Health Resource Group55Agencies Requesting Town Funds56-57		
Statement of Taxes Raised22Statement Of Town Indebtedness/Delinquent Taxes/ Town Assets23Additional Town Accounts24-252017 Billed Grand List—Tax Book Report & Form 41126-27Education Tax Rates28Act 68 Cash Flow29-30FY2018 Education Funding Summary31Dog License Report32Fire Department Report33-35Recreation Committee36-37Antiques & Uniques38Craftsbury Community Visit Program "Task Force"39-40Craftsbury Saplings41Conservation Report42Planning Commission Report43Forest Committee Report45Website Committee Report46Village Improvement Society Report47Historical Society48Craftsbury Public Library Annual Report49-51Craftsbury Community Care Center52Sterling College53Wonder Arts54Craftsbury Mental Health Resource Group55Agencies Requesting Town Funds56-57		
Statement Of Town Indebtedness/Delinquent Taxes/ Town Assets23Additional Town Accounts24-252017 Billed Grand List—Tax Book Report & Form 41126-27Education Tax Rates28Act 68 Cash Flow29-30FY2018 Education Funding Summary31Dog License Report32Fire Department Report33-35Recreation Committee36-37Antiques & Uniques38Craftsbury Community Visit Program "Task Force"39-40Craftsbury Saplings41Conservation Commission Report42Planning Commission Report43Forest Committee44Energy Committee Report45Website Committee Report46Village Improvement Society Report47Historical Society48Craftsbury Community Care Center52Sterling College53Wonder Arts54Craftsbury Mental Health Resource Group55Agencies Requesting Town Funds56-57		
Additional Town Accounts24-252017 Billed Grand List—Tax Book Report & Form 41126-27Education Tax Rates28Act 68 Cash Flow29-30FY2018 Education Funding Summary31Dog License Report32Fire Department Report33-35Recreation Committee36-37Antiques & Uniques38Craftsbury Community Visit Program "Task Force"39-40Craftsbury Saplings41Conservation Commission Report42Planning Commission Report43Forest Committee Report45Website Committee Report46Village Improvement Society Report47Historical Society48Craftsbury Community Care Center52Sterling College53Wonder Arts54Craftsbury Mental Health Resource Group55Agencies Requesting Town Funds56-57		
2017 Billed Grand List—Tax Book Report & Form 41126-27Education Tax Rates28Act 68 Cash Flow29-30FY2018 Education Funding Summary31Dog License Report32Fire Department Report33-35Recreation Committee36-37Antiques & Uniques38Craftsbury Community Visit Program "Task Force"39-40Craftsbury Saplings41Conservation Commission Report42Planning Commission Report43Forest Committee44Energy Committee Report45Website Committee Report46Village Improvement Society Report47Historical Society48Craftsbury Public Library Annual Report49-51Craftsbury Community Care Center52Sterling College53Wonder Arts54Craftsbury Mental Health Resource Group56-57Agencies Requesting Town Funds56-57		
Education Tax Rates28Act 68 Cash Flow29-30FY2018 Education Funding Summary31Dog License Report32Fire Department Report33-35Recreation Committee36-37Antiques & Uniques38Craftsbury Community Visit Program "Task Force"39-40Craftsbury Saplings41Conservation Commission Report42Planning Commission Report43Forest Committee44Energy Committee Report45Website Committee Report46Village Improvement Society Report47Historical Society48Craftsbury Community Care Center52Sterling College53Wonder Arts54Craftsbury Mental Health Resource Group55Agencies Requesting Town Funds56-57		
FY2018 Education Funding Summary31Dog License Report32Fire Department Report33-35Recreation Committee36-37Antiques & Uniques38Craftsbury Community Visit Program "Task Force"39-40Craftsbury Saplings41Conservation Commission Report42Planning Commission Report43Forest Committee Report45Website Committee Report46Village Improvement Society Report47Historical Society49-51Craftsbury Community Care Center52Sterling College53Wonder Arts54Craftsbury Mental Health Resource Group56-57Agencies Requesting Town Funds56-57		
Dog License Report32Fire Department Report33-35Recreation Committee36-37Antiques & Uniques38Craftsbury Community Visit Program "Task Force"39-40Craftsbury Saplings41Conservation Commission Report42Planning Commission Report43Forest Committee44Energy Committee Report45Website Committee Report46Village Improvement Society Report47Historical Society48Craftsbury Community Care Center52Sterling College53Wonder Arts54Craftsbury Mental Health Resource Group55Agencies Requesting Town Funds56-57	Act 68 Cash Flow	29-30
Dog License Report32Fire Department Report33-35Recreation Committee36-37Antiques & Uniques38Craftsbury Community Visit Program "Task Force"39-40Craftsbury Saplings41Conservation Commission Report42Planning Commission Report43Forest Committee44Energy Committee Report45Website Committee Report46Village Improvement Society Report47Historical Society48Craftsbury Community Care Center52Sterling College53Wonder Arts54Craftsbury Mental Health Resource Group55Agencies Requesting Town Funds56-57	FY2018 Education Funding Summary	31
Fire Department Report33-35Recreation Committee36-37Antiques & Uniques38Craftsbury Community Visit Program "Task Force"39-40Craftsbury Saplings41Conservation Commission Report42Planning Commission Report43Forest Committee44Energy Committee Report45Website Committee Report46Village Improvement Society Report47Historical Society48Craftsbury Public Library Annual Report52Sterling College53Wonder Arts54Craftsbury Mental Health Resource Group55Agencies Requesting Town Funds56-57		32
Antiques & Uniques38Craftsbury Community Visit Program "Task Force"39-40Craftsbury Saplings41Conservation Commission Report42Planning Commission Report43Forest Committee44Energy Committee Report45Website Committee Report46Village Improvement Society Report47Historical Society48Craftsbury Public Library Annual Report52Sterling College53Wonder Arts54Craftsbury Mental Health Resource Group55Agencies Requesting Town Funds56-57	Fire Department Report	33-35
Craftsbury Community Visit Program "Task Force"39-40Craftsbury Saplings41Conservation Commission Report42Planning Commission Report43Forest Committee44Energy Committee Report45Website Committee Report46Village Improvement Society Report47Historical Society48Craftsbury Public Library Annual Report52Sterling College53Wonder Arts54Craftsbury Mental Health Resource Group55Agencies Requesting Town Funds56-57	Recreation Committee	36-37
Craftsbury Saplings41Conservation Commission Report42Planning Commission Report43Forest Committee44Energy Committee Report45Website Committee Report46Village Improvement Society Report47Historical Society48Craftsbury Public Library Annual Report52Sterling College53Wonder Arts54Craftsbury Mental Health Resource Group55Agencies Requesting Town Funds56-57	Antiques & Uniques	38
Conservation Commission Report42Planning Commission Report43Forest Committee44Energy Committee Report45Website Committee Report46Village Improvement Society Report47Historical Society48Craftsbury Public Library Annual Report49-51Craftsbury Community Care Center52Sterling College53Wonder Arts54Craftsbury Mental Health Resource Group55Agencies Requesting Town Funds56-57	Craftsbury Community Visit Program "Task Force"	39-40
Planning Commission Report43Forest Committee44Energy Committee Report45Website Committee Report46Village Improvement Society Report47Historical Society48Craftsbury Public Library Annual Report49-51Craftsbury Community Care Center52Sterling College53Wonder Arts54Craftsbury Mental Health Resource Group55Agencies Requesting Town Funds56-57	Craftsbury Saplings	41
Forest Committee44Energy Committee Report45Website Committee Report46Village Improvement Society Report47Historical Society48Craftsbury Public Library Annual Report49-51Craftsbury Community Care Center52Sterling College53Wonder Arts54Craftsbury Mental Health Resource Group55Agencies Requesting Town Funds56-57	Conservation Commission Report	42
Energy Committee Report45Website Committee Report46Village Improvement Society Report47Historical Society48Craftsbury Public Library Annual Report49-51Craftsbury Community Care Center52Sterling College53Wonder Arts54Craftsbury Mental Health Resource Group55Agencies Requesting Town Funds56-57	Planning Commission Report	43
Website Committee Report46Village Improvement Society Report47Historical Society48Craftsbury Public Library Annual Report49-51Craftsbury Community Care Center52Sterling College53Wonder Arts54Craftsbury Mental Health Resource Group55Agencies Requesting Town Funds56-57	Forest Committee	44
Village Improvement Society Report47Historical Society48Craftsbury Public Library Annual Report49-51Craftsbury Community Care Center52Sterling College53Wonder Arts54Craftsbury Mental Health Resource Group55Agencies Requesting Town Funds56-57	Energy Committee Report	45
Historical Society48Craftsbury Public Library Annual Report49-51Craftsbury Community Care Center52Sterling College53Wonder Arts54Craftsbury Mental Health Resource Group55Agencies Requesting Town Funds56-57	Website Committee Report	46
Craftsbury Public Library Annual Report49-51Craftsbury Community Care Center52Sterling College53Wonder Arts54Craftsbury Mental Health Resource Group55Agencies Requesting Town Funds56-57	Village Improvement Society Report	47
Craftsbury Community Care Center52Sterling College53Wonder Arts54Craftsbury Mental Health Resource Group55Agencies Requesting Town Funds56-57	Historical Society	48
Sterling College53Wonder Arts54Craftsbury Mental Health Resource Group55Agencies Requesting Town Funds56-57	Craftsbury Public Library Annual Report	49-51
Wonder Arts54Craftsbury Mental Health Resource Group55Agencies Requesting Town Funds56-57	Craftsbury Community Care Center	52
Craftsbury Mental Health Resource Group55Agencies Requesting Town Funds56-57	Sterling College	53
Agencies Requesting Town Funds 56-57	Wonder Arts	54
	Craftsbury Mental Health Resource Group	55
Craftsbury Land Transfers / Marriages / Births / Deaths 58-60	Agencies Requesting Town Funds	56-57
	Craftsbury Land Transfers / Marriages / Births / Deaths	58-60

I

Craftsbury Town School District - Table of Contents	
Craftsbury Town School District Cover	61
2019 Annual School District Meeting Warning	62
School Board Report	63
2017 - 2018 School Report	64-73
2017 - 2018 (FY18) Audit Report	74-77
2019 - 2020 (FY20) Budget Notes and Proposed Budget	78-79
2019 - 2020 (FY20) Historical Tax Rate Calculation and Description	80-81
Three Prior Years Comparison Sheet	82
2017 - 2018 (FY18) District Employee Compensation Report	83
2018 Annual School District Meeting Minutes	84-85
Orleans Southwest Supervisory Union	<u>86</u>
OSSU Superintendent Report	87
2017 - 2018 (FY18) Audit Report	88-91
2019 - 2020 (FY20) OSSU Shared Services Budget Highlights	92
2019 - 2020 (FY20) OSSU Shared Services Budget Summary	93
2019 - 2020 (FY20) OSSU Budget Assessments	94
2017 - 2018 (FY18) OSSU Employee Compensation Report	95-97

School Board Directors:	Term Ends:	E-Mail Contact:
Harry Miller, Chair	2019	hmiller@ossu.org
Mary Lou Rylands-Isaacson, Vice Chair	2020	mrylandisaacson@ossu.org
Jen Schoen, Clerk	2021	jschoen@ossu.org
Anne Morse	2019	amorse@ossu.org
Kasey Allen	2019	kallen@ossu.org
Officers:	<u>Term Ends:</u>	E-Mail Contact:
Yvette Brown, District Treasurer	2019	craftsbury@gmail.com
Yvette Brown, District Clerk	2019	craftsbury@gmail.com

2017 - 2018 (FY18) Auditor Reports: The reports with financial statements will be made available to the public on the Supervisory Union website. Hard copies will be available upon request.

Additional FY20 Budget Documents: Detailed budget documents, containing additional information within each revenue and expenditure category, can be accessed online at http://craftsburyschoolboard.ossu.org and www.ossu.org.

Auditors' Report

We, the Auditors' for the Town of Craftsbury, have examined the accounts and records of the Town from January 1, 2018 to December 31, 2018. We have found everything to be accurate and true.

Attest:

Cheryl Bailey, Lisa Santamore, Amanda Cookson

Contact us: e-mail address craftsbury.town.auditors@gmail.com

<u>Craftsbury, Vermont</u>

Chartered: August 23, 1781

Acreage: 25,984 acres Altitude: 904 feet

Registered Voters: 910 (as of 1/25/19)

Town Meeting Day Important Information:

4th Annual Craftsbury Town Meeting Day Food Drive 3/5/19

To benefit : Hardwick Area Food Pantry, Inc

Please bring non-perishable items to donate with you to town meeting.

We filled 3 boxes the 1st & 2nd year, and 2 boxes last year.

Lets fill 4 or more boxes this year!

Boxes are just inside the gym doors to the right.

Thank you for your support!

Pancake Breakfast

For the fifth consecutive year, Sterling College is pleased to host a pancake breakfast in honor of the Craftsbury Fire Department and the Craftsbury Road Crew on Town Meeting Day, Breakfast will be served at 7:30 a.m. in Dunbar Dining Hall and is free for residents.

We look forward to seeing you there.

<u>Lunch</u>

Will be provided by:

The Class of 2019

TOWN OF CRAFTSBURY WARNING ANNUAL TOWN AND TOWN FIRE DISTRICT MEETING THE VOTERS ARE HEREBY NOTIFIED AND WARNED TO MEET AT THE CRAFTSBURY ACADEMY GYMNASIUM ON TUESDAY THE FIFTH DAY OF MARCH 5th A.D., 2019 AT 9:00 A.M. TO ACT ON THE FOLLOWING

ARTICLES, TO WIT:

Article 1	To elect a Moderator for the Town and Town fire district.
Article 2	To hear and act upon the Auditors' report.
Article 3	To elect all other officers of the Town and Fire District: Town Clerk and Treasurer - 3yr. term (incumbent is Yvette Brown) Select Board Member - 3yr. term (incumbent is Bruce Urie) Collector of Taxes - 1yr. term (incumbent is Yvette Brown) Lister - 3yr. term (incumbent is Anthony Aiossa) Auditor - 3yr. term (incumbent is Cheryl Bailey) Town Agent -1yr. term (incumbent is David Rowell) Town Grand Juror - 1yr. term (incumbent is Carol Maroni) Cemetery Commissioner - 5yr. term (incumbent is James Jones) Trustee of Public Funds - 3yr. term (incumbent is Jeannine Young) WWII Memorial Fund Trustee -3yr. term (incumbent is Clyde Simmons) Lamoille Solid Waste Management - 2yr. term (incumbent is Adrian Owens)
Article 4	To see how much money the Town will vote to build bridges and defray all other expenses of the town, and direct the Select Board to assess a tax sufficient to meet the same. (page16-18)
Article 5	To see how much money the Town will vote for operation of the Town Fire Department. (page 35)

Article 6	To see if the Town will vote the sum of \$7,7 as follows:	00.00 for local appropriation
	Memorial Day	\$ 500.00
	Recreation Committee	\$1,500.00
	Village Improvement Society	\$1,500.00
	Cemeteries	\$3,200.00
	Block Party Fund	\$1,000.00
	TOTAL	\$7,700.00

Article 7	To see if the Town will appropriate a sum of \$12,000.00 for the Craftsbury Community Care Center.
Article 8	To see if the Town will appropriate a sum of \$40,000.00 for the operation of the Craftsbury Public Library for the ensuing year.

Article 9	To see if the Town will vote the sum of \$ 26,062.00 for follows: (for more info go to page 56 & 57)	appropriat	ions as
	NAME OF ORGANIZATIONS:		Amount
	American Red Cross	\$	500.00
	Aware	\$	1,000.00
	BSA Troop 827	\$	1,000.00
	Green Mountain Farm to School, Inc.	\$	450.00
	Greensboro Nursing Home	\$	2,500.00
	Hardwick Area Food Pantry	\$	500.00
	Hardwick Rescue Squad, Inc.	\$	7,001.00
	Lamoille Family Center	\$	250.00
	North Country Animal League	\$	500.00
	N.E. Kingdom Council on Aging	\$	650.00
	N.E. Kingdom Human Services	\$	1,266.00
	N.E. Vermont Development Assoc.	\$	905.00
	N.E. Kingdom Learning Services	\$	250.00
	Old Stone House Museum	\$	650.00
	Orleans County Citizens Advocacy	\$	800.00
	Orleans County Court Diversion	\$	300.00
	Orleans Essex V.N.A. & Hospice	\$	4,200.00
	Pope Memorial Frontier Animal Shelter	\$	500.00
	Rural Community Transportation	\$	600.00
	VT Assoc. for the Blind & Visually Impaired	\$	500.00
	VT Center for Independent Living	\$	140.00
	VT Rural Fire Protection Task Force	\$	100.00
	Wonder Arts	<u>\$</u>	1,500.00
	Total	\$	26,062.00

Article 10	Shall the Town authorize the Select Board to spend up to \$3,000.00 of the "Good Neighbor Fund" contingent upon the availability of said funds to be used for a radar sign for East Craftsbury.
Article 11	Shall the Town authorize the Select Board to spend up to \$4,000.00 of the "Good Neighbor Fund" contingent upon the availability of said funds for a project manager for the Craftsbury Trails Recreation Grant (VOREC) contingent upon the awarding of the grant.
Article 12	Shall the Town authorize the Select Board to spend up to \$6,000.00 of the "Good Neighbor Fund" contingent upon the availability of said funds, as a town match for the "Better Connections" Grant which supports town economic development and vitality, contingent upon the awarding of the grant.

Article 13	To see if the Town will Authorize the school to receive \$5,000.00 of the "Good Neighbor Fund" contingent upon availability of said funds, to be used for Lawyer fees to establish ownership of school and Academy Trustee properties.
Article 14	Craftsbury Saplings Community Children Center is asking if the Town will support \$6,000.00 from the "Good Neighbor Fund" contingent upon the availability of said funds, for the expansion and operations of Craftsbury Saplings.
Article 15	To see if the Town will vote to continue to exempt the Masonic Hall from property taxes for a period of five years, per "32 V.S.A. 3840".
Article 16	To see if the Town will vote to authorize the Select Board to draw temporary loan orders for the purpose of expenditures for their respective departments in anticipation of taxes.
Article 17	To see if the Town will vote to have the taxes collected by the Town Treasurer.
Article 18	To see if the Town will vote to collect taxes on real property in three installments, with the due dates being July 15 th , September 15 th , and November 15 th (32 V.S.A.4871) and to collect interest on late and delinquent payments of one percent (1%) per month for the first three (3) months starting after December 1 st , and one and one-half percent (1 ½%) thereafter (32 V.S.A. 4873) with no discounts.
Article 19	To transact any other business that may legally come before this meeting.

Dated at Craftsbury, Vermont, January 22nd, A.D., 2019 Select Board:

Bruce Urie James Jones Susan Houston

Craftsbury Town Clerk's Office received the foregoing Warning for record January 22 A.D., 2019, @ 1:30 pm and duly recorded the same before posting.

> Attest: Yvette Brown Town Clerk

CRAFTSBURY TOWN MEETING 3/6/18 - ABSTRACT OF MINUTES

Article 1. Moderator - Jeannine Young was nominated, 1 vote was cast.

Article 2. Auditor's Report – Motion was approved.

Article 3. Select Board Member – (3 year term) – Susan Houston Collector of Taxes – (1 year term) – Yvette Brown Lister – (3 year term) – Jim Whitby Auditor –(3 year term) – Amanda Cookson Town Agent – (1 year term) – David Rowell Town Grand Juror – (1 year term) – Carol Maroni Cemetery Commissioner – (5 year term) – Bob Davis Trustee of Public Funds – (2 year term) – Ruby Chase replace Morris Rowell Trustee of Public Funds – (3 year term) – Yvette Brown WWII Memorial Trustee – (3 year term) – Michael Martin

Article 4. Select Board Budget was \$746,183.00 But was amended by \$3000.00 for Yvette's pay due to the increase in the school pay. Town Budget of \$743,183.00. ***Yes: 115 – No: 5 / article carried.

- Article 5. Fire Dep't budget of \$46,000.00. ***Yes: 104 No: 4 / article carried
- Article 6. Will Town vote amount not to exceed \$125,000.00 to purchase new Town Truck. ***Yes: 98 – No: 8 / article carried
- **Article 7.** Local Appropriation \$7,200.00. ***Voice Vote Article Carried
- Article 8. Appropriation of \$12,000.00 to Craftsbury Community Care Center. ***Voice Vote Article Carried
- Article 9. Appropriation of \$39,000.00 to Craftsbury Public Library. ***Yes: 88 No: 6
- **Article 10.** To vote the appropriations of \$27,012.00 to the various non-profits. ***Yes: 71 – No: 15
- Article 11. Appropriation of \$500.00 for NEW—NorthWoods Stewardship Center. ***Postponed
- Article 12. "Good Neighbor Fund" up to \$5,000.00 to be dispersed at the discretion of the Select Board. ***Voice Vote Article Carried
- Article 13. "Good Neighbor Fund" up to \$20,000.00 to be used on energy efficient upgrades to the Town Garage buildings. ***Yes: 84 No: 3 / article carried
- Article 14. "Good Neighbor Fund" \$6,000.00 for the expansion and operations of Craftsbury Saplings Community Children Center. ***Voice Vote Article Carried
- Article 15. Authorize Select Board to draw temporary loan orders in anticipation of taxes. ***Voice Vote Article Carried
- Article 16. To have Taxes collected by Town Treasurer. ***Voice Vote Article Carried
- Article 17. To have Taxes collected in installments. Jul.15/Sep.15/Nov.15 ***Voice Vote Carried

Article 18. To transact any other business. **Old Home Day on second Saturday in August

Meeting Closed @2:05pm

Elected Craftsbury Town Officers

Moderator: Jeannine Young 2019 Town Clerk: Yvette Brown 2019 Town Treasurer: Yvette Brown 2019 Select Board: Bruce Urie 2019 James Jones 2020 Susan Houston 2021 **Collector of Taxes:** Yvette Brown 2019 Listers: Anthony Aiossa 2019 Barbara Paterson 2020 2021 Jim Whitby School Directors: Harry Miller (3yr term) 2019 Anne Morse Jr (2yr term) 2019 John Smith Jr. (3yr Term) 2020 Jennifer Schoen (3yr term) 2021 Mary Lou Isaacson (2yr term) 2021 Auditors: Cheryl Bailey 2019 Lisa Santamore 2020 Amanda Cookson 2021

Town Agent:	
David Rowell	2019
Town Grand Juror:	
Carol Maroni	2019
Trustee of Public Funds:	
Jeannine Young	2019
Rudy Chase	2020
Yvette Brown	2021
WWII Memorial Fund Trustees:	
Clyde Simmons	2019
Bruce Urie	2020
Michael Martin	2021
Supervisor Lamoille Solid Waste	
Adrian Owens	2019
Craftsbury Public Library Trustee:	
Aliena Gerhard	2021
Cemetery Commissioners:	
Jim Jones	2019
Bruce Urie	2020
Mike Martin	2021
Lillian Fay Waterhouse	2022
Bob Davis	2023
Justices Of the Peace	
Hester Fuller	
David Rowell	
Timothy Fritz	
James Flint	
Yvette Brown	

Appointed Craftsbury Town Officers

Chair, Select Board:

Bruce Urie

Clerk, Select Board:

Michelle Warren

Town Service Officer:

Yvette Brown

Road Foreman:

Steve Marckres

Assistant Town Clerk:

Betty Urie

911 Coordinators:

Bruce Urie

Cheryl Bailey

Pound Keeper/Dog Warden:

Emily Thompson

Inspector of Lumber & Wood:

James Moffatt

Tree Warden:

James Moffatt

Assistant Tree Warden:

Stuart LaPoint

Health Officer:

Annette Jones

Constable:

Eric Britton

Fire Warden:

Andrew Marckres

Fence Viewers:

Chris Masse

Edmund Williams

James Jones

Chair, Green Up:

Sheila LaPoint

NVDA:

Farley Brown

Linda Wells

VT Emergency Management Rep.:

Bruce Urie

Rebeca Tatel

Financial Advisory Group:

Cheryl Crytzer

Marvin Brown

Tom Twetten

Flood Plain Ordinance Administrator:

Gordon Waterhouse

Appointed Craftsbury Town Officers Con't

Town Recreation Comm	ittee:	Conservation Commission:
Jodi Smith (Chair)		Carol Maroni 2020
Fay Wright		Joe Houston (chair) 2020
Angel Prescott Baraw		Diane Morgan 2020
		Farley Brown 2021
		Elinor Osborn 2021
War Memorial Committe	<u>e:</u>	John Brodhead 2021
Everett Demeritt		Farley Brown 2021
Michael Morrison		Steve Wright 2022
Clyde Simmons Jr.		June Cook 2022
Harry Sweatt		Susan Houston (liaison)
Warren Williams		Town Website Committee:
		Yvette Brown 2019
Town Planning Commis	sion:	Michelle Warren (chair) 2020
Tim Patterson	2019	June Cook 2020
Farley Brown (chair)	2019	Donald Houghton 2020
Annie Rowell	2019	
David Rowell	2020	Municipal Forest Committee:
Emily Maclure	2020	Ben Alexander 2019
Linda Ramsdell	2020	James Moffatt (chair) 2019
Ross Davis	2020	James Jones 2019
Gordon Waterhouse	2021	Stuart LaPoint 2020
Rudy Chase	2021	Robert Linck 2020
Energy Committee:		Rob Libby (liaison) 2020
Amelia Fritz (chair)		Ann Ingerson 2021
Lisa Sammet		Barbara Alexander 2021
Kevin Gregoire		Chris Sanville 2021
Mabel Houghton		Logan Jones 2021
Ned Houston		
Anna Kehler		Board of Civil Authority:
Jim Flint		5 Justices of the Peace
Susan Houston (liaison)		3 Select Board
Hannah Dreissigacker (Li	iaison)	Town Clerk

Select Board Report – 2018

The year 2018 has been a relatively quiet year for the select board. Many volunteers who donate hours to serving the town makes our work easier or harder depending on the problem solving which they are working on at any given time.

We were eligible for the State of Vermont so called 2 for 1 grant this year. This enables us to receive approximately \$120,000 towards blacktop or work on Class two roads. We call it a catch up year and this year we were able to pave from the village almost to the top of the Common Hill and to finish paving the Wild Branch Road from where we left off to the bridge by Denton Auto. Pavement is so expensive that it takes a couple of these payments in our ten year cycle to maintain our eleven miles of paved roads.

The road crew with the help of a couple local contractors completed a ditch project on Eden Mountain Road that was partially funded by a Better Roads Grant as well as several hundred feet of ditch maintenance. A second Better Roads grant helped pay for a road inventory looking at hydraulically connected road segments which is now a State requirement for highway maintenance. The inventory will help to plan for future road and ditch work. We hope to receive funding for a river stabilization project on the Wild Branch River where the river is threatening to wash out a part of the Wild Branch Road.

The new International 7600 truck, which was approved at last year's town meeting, finally was delivered the day after Christmas. Many promised build dates came and went and then we had to wait for a slot to have the body and plow installed. Steve reports that the truck is working well.

Our Broadband committee worked with the select board and was able to fulfill the requirements of the grant to hang fiber cable along 14 - 15 miles of town road. An internet company has been chosen to bring service to the fiber but has been slowed by many issues. Please see the broadband report for more details.

Our road crew changed in May when Ethan Morrison retired and Steve Perkins was hired to replace him. Ethan has started or expanded his own excavation company and we wish him well. We look forward to Steve becoming a part of the Crew.

We have had a wide variety of issues that we have talked about throughout the year. These have varied from green burial in local cemetery's, to dog issues (an annual favorite) and we do have a new dog warden in Emily Thompson who took over from Chris Masse.

A local group has been working hard to develop support for mental health issues, particularly suicide, and have come a long ways in firming up their mission. A report about their activities is included in the town report.

SELECT BOARD REPORT 2018 CONTINUED

The Good Neighbor Fund, associated with the Kingdom Community Wind, paid us \$29,197.70 last year and much of the money was voted for energy savings at the town garage. An electrician will soon be doing electrical work to help save energy in the garage. It is a tough place to cut many costs due to the large doors that open and shut during the work day but energy efficient fixtures will be installed.

As always the job would not be as easy as it is without my cohorts Jim and Susie who cover many aspects of the board work. Our town office continues to run smoothly due to all the folks that work there, from listers to auditors to Effie and Betty who answer questions and keep things going every day. Please remember to thank the guys in the big trucks who keep the roads clear and sanded during the winter and maintained during the summer. They do a great job and draw many compliments from people who travel the area. We did sign another 10 year lease on the gravel pit near Eligo Lake, which we have been using for a number of years. The gravel quality is great and is part of the reason for the quality of the town roads. Thanks to Steve, Kent and Steve P for all your work.

Over the last year we have lost some really great long time towns people. I always think of the town history that dies with these people and urge everybody to talk to the folks that are left and have a vast knowledge of the town. Capture all the stories that you can so that that part of history can be passed on to others.

Thank you, to you as taxpayers ,for supporting our budget and our work. We always are happy to hear from you, if you have questions. We are only human and have other work so we try to get questions answered in a timely manner but do try to address all issues brought to us.

Bruce Urie, Select Board Chair

Craftsbury Select Board Budget

Road Dep't Expenses	Budget	Actual	Proposed
	2018	2018	2019
Salaries	\$ 133,000.00	\$ 130,429.47	\$ 134,564.00
Retirement	\$ 6,400.00	\$ 5,264.65	\$ 5,993.00
Social Security & Medicare	\$ 10,200.00	\$ 9,977.85	\$ 10,294.00
Worker's Comp. Insurance	\$ 11,350.00	\$ 11,441.00	\$ 10,756.00
Health Insurance	\$ 48,500.00	\$ 45,056.80	\$ 57,118.00
Uniforms	\$ 6,500.00	\$ 6,471.84	\$ 6,800.00
Salt	\$ 48,000.00	\$ 71,473.19	\$ 62,500.00
Chloride	\$ 32,000.00	\$ 33,067.56	\$ 32,000.00
Fuel	\$ 35,000.00	\$ 36,687.46	\$ 37,000.00
Repairs & Maintenance	\$ 60,000.00	\$ 57,230.99	\$ 60,000.00
Blacktop	\$ 60,000.00	\$ 175,407.40	\$ 60,000.00
Guardrails	\$ 9,000.00	\$ 0.00	\$ 2,000.00
Equipment Insurance	\$ 20,550.00	\$ 20,243.50	\$ 19,177.00
Town Garage Utilities	\$ 8,000.00	\$ 9,028.26	\$ 8,500.00
Bridges	\$ 9,000.00	\$ 10.34	\$ 1,000.00
Ditch Stone	\$ 4,000.00	\$ 4,360.17	\$ 4,000.00
Sand	\$ 23,000.00	\$ 33,428.00	\$ 28,000.00
Gravel	\$ 36,000.00	\$ 41,586.00	\$ 36,000.00
Contract Serv. & Equip. Rental	\$ 11,000.00	\$ 13,010.00	\$ 12,000.00
Culverts	\$ 5,000.00	\$ 5,686.38	\$ 5,000.00
Road Fabric & Drainage	\$ 3,000.00	\$ 572.00	\$ 1,000.00
Mileage	\$ 500.00	\$ 232.65	\$ 500.00
Building Maintenance	\$ 3,000.00	\$ 1,506.50	\$ 3,000.00
911 Expense	\$ 700.00	\$ 0.00	\$ 500.00
Roadside Mowing	\$ 6,500.00	\$ 6,500.00	\$ 6,800.00
Signs & Posts	\$ 2,500.00	\$ 0.00	\$ 1,500.00
Class IV Roads	\$ 2,000.00	\$ 3,300.00	\$ 2,000.00
State of Vermont Permits	\$ 2,640.00	\$ 400.00	\$ 1,000.00
Total Road Dept. Expenses	\$ 597,340.00	\$ 722,372.01	\$ 609,002.00

Craftsbury Select Board Budget								
Select Board Budget Budget Actual Propos								
Town Office Expenses		2018		2018		2019		
Clerk & Treasurer	\$	36,683.00	\$	36,687.20	\$	37,792.00		
Retirement	\$	2,000.00	\$	1,885.89	\$	1,880.00		
Ass't. Clerk	\$	10,000.00	\$	7,845.22	\$	10,000.00		
Select Board Clerk	\$	1,000.00	\$	945.00	\$	1,000.00		
Auditors	\$	4,000.00	\$	3,250.00	\$	4,000.00		
Listers	\$	9,000.00	\$	6,935.50	\$	8,000.00		
Select Board	\$	3,000.00	\$	3,000.00	\$	3,000.00		
Ballot Clerks	\$	1,000.00	\$	710.00	\$	500.00		
Health Insurance & Medicare	\$	11,200.00	\$	14,132.64	\$	15,542.00		
Social Security	\$	4,450.00	\$	4,711.89	\$	4,574.00		
Parcel Map Update	\$	500.00	\$	0.00	\$	500.00		
Mileage	\$	500.00	\$	500.00	\$	500.00		
Office Supplies	\$	14,000.00	\$	13,754.35	\$	14,000.00		
Utilities (Hall & Office)	\$	13,000.00	\$	11,620.12	\$	12,000.00		
Worker's Comp.	\$	310.00	\$	309.00	\$	310.00		
Assessments	\$	24,000.00	\$	21,910.56	\$	22,500.00		
Interest (Line of Credit)	\$	2,000.00	\$	3,567.80	\$	2,500.00		
Office Misc.	\$	1,500.00	\$	635.00	\$	1,500.00		
New Equipment	\$	4,000.00	\$	0.00	\$	4,000.00		
Legal Services	\$	1,000.00	\$	0.00	\$	1,000.00		
Town Committees	\$	1,200.00	\$	1,626.78	\$	1,500.00		
Building Maintenance	\$	1,500.00	\$	1,220.00	\$	1,500.00		
Total Town Office	\$	145,843.00	\$	135,246.95	\$	148,098.00		
Total Road Dept.	\$	597,340.00	\$	722,372.01	\$	609,002.00		
Total Town Office & Road	\$	743,183.00	\$	857,618.96	\$	757,100.00		

Craftsbury Town Expenses

Craftsbury Town Expenses							
Expenses Paid —- Not in Budget Actual 2018							
Appropriations (article 10 voted)	\$	27,012.00					
Town Appropriations (article 7 voted)	\$	7,179.93					
Delinquent Taxes to School	\$	1,360.28					
Yvette Brown (Tax Collector Fees)			\$	6,875.31			
Loan Repayments (see indebtedness)			\$	117,211.56			
LOC Loan			\$	390,000.00			
Loan Interest			\$	9,144.73			
Library Voted (article 9)			\$	39,000.00			
Recreation			\$	4,412.27			
Select Board Good Neighbor Expensed (Article 12	vote	d)	\$	4,962.36			
2019 Town Truck (article 6 voted)			\$	123,371.00			
Craftsbury Saplings (article 14 voted)			\$	6,000.00			
Land Preservation Grant			\$	245.50			
Street Lights			\$	2,192.93			
Dog Expenses			\$	1,405.00			
Logging Expense	\$	400.00					
Beach Expense			\$	537.16			
Fire Prevention (hall & garage)			\$	1,000.00			
Town Garage Energy Upgrades (Article 13 voted)			\$	4,121.65			
Fire Department Expenses			\$	41,672.72			
2017 Fire Truck (voted 2017)			\$	227,611.92			
CCCC Appropriation (article 8 voted)			\$	12,000.00			
Antiques & Uniques			\$	14,139.62			
Reappraisal Expenses			\$	31,848.00			
Broadband			\$	263,945.57			
Misc. & Transfers back to Reappraisal & Antique & I	Uniq	ues	\$	17,998.38			
Subtotal			\$	1,355,647.89			
Total Expenditures			\$	2,213,266.85			
ncome		Budget 2018		Proposed 2019			
Balance Carried Forward	\$	12,398.19	\$	59,793.81			
State Aid (Highway)	\$	135,000.00	\$	139,000.00			
Aiscellaneous	\$	12,500.00	\$	15,000.00			
Current Use	\$	85,000.00	\$	85,000.00			
Fown Tax	\$	498,284.81	\$	458,306.19			
ncome Totals	\$	743,183.00	\$	757,100.00			

STATEMENT OF RECEIPTS & DISBURSEMENTS

Beginning Cash Balance January 1, 2018	\$ 12,398.19
Reappraisal carry over	\$ 41,353.00
Fire Dept carry over	\$ 3,156.46
Bank Interest	\$ 511.73
General Taxes	\$ 628,383.94
LOC Loans	\$ 390,000.00
2019 Truck Loan voted	\$ 125,000.00
Fire Department Taxes	\$ 46,000.00
Fire Dept. Insurance Claim & Misc. Income	\$ 6,437.25
Fire Dept. 2017 truck Loan	\$ 230,000.00
Delinquent Taxes	\$ 102,850.98
Interest on Taxes	\$ 6,044.55
Tax Collector's Fee	\$ 6,134.57
State of Vermont - Highway	\$ 267,720.63
State of Vermont misc.	\$ 1,279.77
Reappraisal	\$ 6,735.00
Dog Fees	\$ 2,430.00
Beverage License Fees	\$ 325.00
Copy/Vault Fees	\$ 1,712.37
Recording Fees	\$ 10,286.00
Weight Permit Fees / Flood Permit Fees	\$ 255.00
Equipment Grant	\$ 4,787.41
Better Back Road Grant	\$ 12,000.00
Current Use Reimbursement	\$ 88,240.15
School Reimbursements Town Report	\$ 748.73
Miscellaneous Reimbursements	\$ 5,145.73
Miscellaneous Income	\$ 5,252.93
Antiques & Uniques	\$ 15,798.00
Broadband Grant	\$ 245,447.98
Recreation	\$ 5,462.27
Good Neighbor	\$ 15,084.01
TOTAL RECEIPTS	\$ 2,230,074.00
Total Funds Available	\$ 2,286,981.65
Less Select Board Expenses	\$ 2,213,266.85
Less Fire Department carryover	\$ 13,920.99
Cash Balance as of Dec 31, 2018	\$ 59,793.81

TOWN SALARIES, ASSESSMENTS

Yvette Brown, Town Clerk & Treasurer	\$ 36,687.20
Yvette Brown, Delinquent Tax Collector	\$ 6,875.31
Cheryl Bailey, Clerk Aide	\$ 892.82
Elizabeth Urie, Assistant Clerk	\$ 6,906.50
Lisa Santamore, Clerk Aide	\$ 45.90
Barbara Paterson, Lister	\$ 3,770.00
Anthony Aiossa, Lister	\$ 1,339.00
James Whitby, Lister	\$ 1,826.50
Lisa Santamore, Auditor	\$ 1,283.75
Cheryl Bailey, Auditor	\$ 1,287.00
Carolyn Ryan, Auditor	\$ 679.25
Steven Marckres, Road Department	\$ 49,121.88
Ethan Morrison, Road Department	\$ 27,760.05
Kent Young, Road Department	\$ 41,751.03
Tyler Anderson, Road Department	\$ 330.00
Steven Perkins, Road Department	\$ 11,466.50
Michelle Warren, Select Board Clerk	\$ 945.00
Susan Houston, Select Board	\$ 1,000.00
Bruce Urie, Select Board	\$ 1,000.00
James Jones, Select Board	\$ 1,000.00
Total Salaries	\$ 195,967.69
ASSESSMENTS:	
County Clerk, County Tax	\$ 19,183.56
VT League of Cities & Towns	\$ 2,405.00
VLCT Insurance	\$ 322.00
Total Assessments:	\$ 21,910.56

TOWN OF CRAFTSBURY

Balance Sheet As of December 31, 2018

ASSETS		
Checking Account (Town & Fire Department)	\$	73,714.80
Conservation Commission	\$	383.00
Appraisal Account CD	\$	17,198.08
Appraisal Account	\$	23,071.89
Beach-Merchants	\$	667.66
Curtain Account	\$	8,198.71
Dustan-Preservation Account	\$	299,551.29
Hatch-Webster-Logging Account	\$	2,373.60
Logging CD	\$	16,944.46
Solid Waste Management	\$	3,034.38
Trustee of Public Funds	\$	4,587.66
Good Neighbor Fund	\$	20,826.18
Antiques & Uniques	\$	4,694.33
Community Bond	\$	50.00
Total of Accounts	\$	475,296.04
Accounts Receivable Delinquent Taxes Receivable TOTAL RECIEVABLES	\$ \$	159,725.62 159,725.62
	φ	155,725.02
TOTAL ASSETS	\$	635,021.66
LIABILITIES		
Current Liabilities		
Craftsbury School Delinquent Taxes	\$	45,000.00
Long Term Liabilities		
2019 Town Truck	\$	101,219.14
Fire Dept. Tanker	\$	140,723.21
2017 Town Truck	\$	62,126.19
TOTAL LIABILITIES	\$	349,068.54
Equity		005 050 10
Net Assets	\$	285,953.12
TOTAL LIABILITIES & NET ASSETS	\$	635,021.66

Town of Craftsbury

Statement of Taxes Raised

Tax Money Voted:	
Exempt Buildings (school portion) + Veteran Exemptions	\$ 4,054.54
General Fund	\$ 498,284.81
Appropriations	\$ 34,212.00
Fire Department	\$ 46,000.00
Loans: New Truck / Grader / Loader / Fire Truck	\$ 126,356.29
Public Library	\$ 39,000.00
Town School District	\$ 1,700,854.71
Craftsbury Community Care Center	\$ 12,000.00
Fax Money Voted	\$ 2,460,762.35

Total Billed:	\$ 2,809,116.77
Plus Tax on State Land	\$ 790.00
Total Billed	\$ 2,809,906.77

Taxes Billed By Department:	
General Fund	\$ 1,063,052.06
Fire Department	\$ 46,000.00
School District	\$ 1,700,854.71
Total Taxes Assessed & Billed	\$ 2,809,906.77

Collections By Departments:	
General Fund	\$ 473,092.32
Education Reimbursement	\$ 398,868.61
Current Use Received	\$ 88,240.15
Fire Department	\$ 46,000.00
School District	\$ 1,700,854.71
Delinquent Taxes	\$ 102,850.98
Total Collections By Department	\$ 2,809,906.77

	STATEMENT OF TOWN INDEBTEDNESS									
Notes Payable	Ma- turity Date	Balance Jan 1, 2018	Principal correction	Borrowed	Interest Rate	Interest Paid 2018	Principal Paid 2018	Balance Dec 31, 2018		
2016 Truck	2020	\$ 92,544.52	\$ (178.97)		2.0%	\$ 1,850.89	\$ 30,239.36	\$ 62,126.19		
FD Truck	2021	\$185,803.57			2.0%	\$ 3,716.07	\$ 45,080.36	\$ 140,723.21		
2019 Truck	2022			\$ 125,000.00	2.5%	\$ 3,125.00	\$ 23,780.86	\$ 101,219.14		
Loader	2018	\$ 18,110.98			2.5%	\$ 452.77	\$ 18,110.98	\$ 0.00		
LOC	2018	\$ 0.00		\$ 140,000.00	2.0%	\$ 2,400.00	\$ 140,000.00	\$ 0.00		
LOC	2018	\$ 0.00		\$ 250,000.00	2.75%	\$ 1,167.80	\$ 250,000.00	\$ 0.00		
Totals		\$296,459.07	\$ (178.97)	\$ 515,000.00		\$12,712.53	\$ 507,211.56	\$ 304,068.54		

STATEMENT OF DELINQUENT TAXES									
Tax Year		Balance 01/01/2018	Abated		To Collector		Collected 2018		Balance 12/31/2018
2014	\$	1,787.50				\$	485.55	\$	1,301.95
2015	\$	5,139.22				\$	4,231.03	\$	908.19
2016	\$	29,231.66				\$	8,809.08	\$	20,422.58
2017	\$	100,090.11		\$		\$	71,051.80	\$	29,038.31
2018	\$	0.00		\$	126,328.11	\$	18,273.52	\$	108,054.59
Totals	\$	136,248.49		\$	126,328.11	\$	102,850.98	\$	159,725.62

CRAFTSBURY TOWN ASSETS							
	Acquired	Replacement Date		Original Cost			
Heavy Trailer	2007	-	\$	4,000.00			
2007 International Truck 10 wheeler	2006	2016	\$	130,000.00			
2012 Grader	2012	2022	\$	200,000.00			
Culvert Thawer	2013	-	\$	7, 300.00			
2012 John Deere Loader	2014	2024	\$	128,244.00			
Solar Tracker	2014	-	\$	30,000.00			
2006 Chevy Silverado 2500	2016	2024	\$	12,043.00			
2017 International 7600 Dump Truck	2016	2026	\$	142,335.79			
2019 International 7600 w/body & plow	2018	2028	\$	178,371.00			

ADDITIONAL TOWN ACCOUNTS

REAPPRAISAL INVESTMENT		
Balance 1/1/2018	\$	6,829.47
Plus: Interest	\$	2.42
Deposits	\$	16,240.00
Balance 12/31/2018	\$	23,071.89
REAPPRAISAL CD ACCOUNT		
Balance 1/1/2018	\$	17,162.87
Plus: Interest	<u>\$</u>	35.21
Balance 12/31/2018	\$	17,198.08
SOLID WASTE MANAGEMENT		
Balance 1/1/2018	\$	3,032.86
Plus: Interest	<u>\$</u>	1.52
Balance 12/31/2018	\$	3,034.38
TOWN LOGGING ACCOUNT		
Balance 1/1/2018	\$	2,773.33
Plus: Interest	\$.27
Withdrawn	\$	(400.00)
Balance 12/31/2018	\$	2,373.60
TOWN LOGGING CD ACCOUNT		
Balance 1/1/2018	\$	16,902.15
Plus: Interest	<u>\$</u>	42.31
Balance 12/31/2018	\$	16,944.46
AUGUSTA DUSTAN PRESERVATION FUND		
Money Market Balance 1/1/2018		479,174.70
Loans Borrowed /Withdrawn		(498,500.00)
Payments on Loans		257,211.56
Interest paid on loans / Interest & dividends	\$	14,882.28
Reinvested	<u>\$</u>	<u>(1,480.78)</u>
Money Market Balance 12/31/2018	\$	251,287.76
Bonds	\$	23,496.33
Mutual Funds	<u>\$</u>	24,767.20
Total Portfolio	\$	299,551.29
CONSERVATION COMMISSION		
Balance 1/1/18	\$	383.00
Expenses	<u>\$</u>	0.00
Balance 12/31/18	\$	383.00

Town Accounts Continued					
STAGE CURTAIN ACCOUNT					
Balance 1/1/2018	\$	8,178.24			
Plus: Interest	\$	20.47			
Balance 12/31/2018	\$	8,198.71			
CRAFTSBURY WORLD WAR II MEMORIAL FUND					
Balance 01/01/2018	\$	21,589.57			
Income Earned	\$				
Withdrawn	\$	(150.00)			
Decrease in value	\$	(155.26)			
Ending Balance 12/31/2018	\$	21,284.31			
BEACH ACCOUNT					
Balance 1/1/2018	\$	1,204.69			
Plus: Interest	\$.13			
Less: Expenses	<u>\$</u>	<u>(537.16)</u>			
Balance 12/31/2018	\$	667.66			
ANTIQUES AND UNIQUES					
Balance 1/1/2018	\$	3,035.32			
Income	\$	15,798.00			
Plus: Interest	\$.63			
Less: Expenses	\$	(11,987.12)			
Total given to local organizations	\$	(2,152.50)			
Ending Balance 12/31/2018	\$	4,694.33			
REPORT OF TRUSTEES OF PUBLIC FUNDS					
Cemetery Trust Funds (Principal as of 1/1/18)	\$	840.00			
Interest earned prior to 1/1/16	\$	3,736.21			
Interest Earned in 2017	\$	11.45			
Ending Balance 12/31/2018	\$	4,587.66			
GOOD NEIGHBOR FUND		· · · · ·			
Balance 1/1/2018	\$	22,566.78			
Deposit	\$	29,197.70			
Plus: Interest	\$	24.06			
Less: Withdrawals	\$	(15,084.01)			
Voted Article #13; not spent yet	\$	(15,878.35)			
Ending Balance 12/31/18	\$	20,826.18			

01/18/2019 10:00 am		Tax Bool	Billed Grand Lis k Report TOTALS ***	t Page 1 of 1 Yvette
	MUNICIPAL		HOMESTEAD	NON-RESI
TAXABLE PARCELS ACRES	23	755 3,569.54		
LAND BUILDING REAL	57,702,600 95,473,500 153,176,100		78,709,800	74,466,300
Add				
(+) NON-APPROVED(+) NON-APPROVED(+) INVENTORY		3	0 0	39,200 0
(+) EQUIPMENT	0			0
Subtract				
(-) VETERAN (-) FARM STAB (-) CURRENT USE (-) CONTRACTS	0 16,940,458 39,200		200,000 0 5,066,873 0	40,000 0 11,873,585 39,200
(-)SPECIAL EXEMP.			0	254,000
GRAND LIST HOMESTEAD HOUSESITE LEASE NON-TAX COUNT NON-TAX VAL.	1,359,564.42 97,401,600 81,870,500 0.00 27 2,175,100		734,429.27	622,987.15
LATE HOMESTEAD PE	ENALTY:			1,087.11
RATE NAME		TAX RATE	X GRAND LIST	= TOTAL RAISED
NON-RESIDENTIAL E HOMESTEAD ED. LOCAL AGREEMENTS LOANS NEW FD TRUCK & NE C. PUBLIC LIBRARY CCCC APPROPRIATIONS FD BUDGET MUNICIPAL	W T	$1.4522 \\ 1.5555 \\ 0.0025 \\ 0.0374 \\ 0.0558 \\ 0.0288 \\ 0.0089 \\ 0.0252 \\ 0.0339 \\ 0.3676$	622,595.15 734,429.27 1,359,564.42 1,359,564.42 1,359,564.42 1,359,564.42 1,359,564.42 1,359,564.42 1,359,564.42 1,359,564.42 1,359,564.42 1,359,564.42	904,132.69 1,142,404.89 3,399.72 50,847.79 75,863.83 39,155.58 12,100.17 34,260.95 46,089.35 499,774.69
TOTAL TAX TOTAL STATE PAYME	INTS			2,809,116.77 398,868.61

01/18/2019 09:57 am

Craftsbury 2018 Billed Grand List Form 411 - (Town code: 168) Main District

(Taxable properties or					
REAL ESTATE	Parcel	Municipal	Homestead Ed	Non-Resi Ed.	Total Education
Category/Code	Count	Listed Value	Listed Value	Listed Value	Listed Value
Residential I R1	189	33,074,900	23,540,900	9,534,000	33,074,900
				15,925,300	57,726,700
Residential II R2	229	57,726,700	41,801,400		
Mobile Homes-U MHU	11	418,300	248,600	169,700	418,300
Mobile Homes-L MHL	31	3,067,300	2,456,600	610,700	3,067,300
Seasonal I S1	51	8,450,400	801,200	7,649,200	8,450,400
Seasonal II S2	56	12,222,400	1,930,600	10,291,800	12,222,400
		8,739,600	0	8,739,600	8,739,600
Commercial C	16				
Commercial Apts CA	0	0	0	0	0
Industrial I	1	285,700	285,700	0	285,700
Utilities-E UE	2	2,537,600	0	2,537,600	2,537,600
Utilities-0 UO	1	71,300	0	71,300	71,300
		11,458,200	5,416,700	6,041,500	11,458,200
Farm F	26				
Other O	1	278,600	0	278,600	278,600
Woodland W	28	2,962,000	77,000	2,885,000	2,962,000
Miscellaneous M	110	11,883,100	2,151,100	9,732,000	11,883,100
TOTAL LISTED REAL	752	153,176,100	78,709,800	74,466,300	153,176,100
P.P. Cable	0	0		0	0
P.P. Equipment	0	0			
P.P. Inventory	0	0			
F.F. Inventory	0	U			
				0	0
TOTAL LISTED P.P.	0	0		0	0
		152 176 100		 74,466,300	 153,176,100
TOTAL LISTED VALUE		153,176,100	78,709,800	74,400,300	155,176,100
EXEMPTIONS					
Veterans 10K	6/6	60,000	50,000	10,000	60,000
	0/0		50,000	10,000	,
Veterans >10K		180,000			
Total Veterans		240,000	50,000	10,000	60,000
P.P. Contracts	0	0			
	0/0	0	0	0	0
Contract Apprv VEPC					
Grandfathered	0/0	0	0	0	0
Non-Apprv(voted)	1/1	39,200			
Owner Pays Ed Tax	0/0	0			
-					
Total Contracts	1/1	39,200	0	0	0
FarmStab Apprv VEPC	0/0	0	0	0	0
	0/0	0	0	0	0
Farm Grandfathered			0	0	0
Non-Apprv(voted)	0/0	0			
Owner Pays Ed Tax	0/0	0			
Total FarmStabContr	0/0	0	0	0	0
	143/143	16,940,458	5,066,873	11,873,585	16,940,458
Carrent Ope		10,040,400	5,000,015		
Special Exemptions	3		0	254,000	254,000
Partial Statutory	0/0	0	0	0	0
Sub-total Exemptions		17,219,658	5,116,873	12,137,585	17,254,458
Total Exemptions		17,219,658	5,116,873	12,137,585	17,254,458
TOTAL MUNICIPAL GRAN TOTAL EDUCATION GRAN NON-TAX	D LIST	1,359,564.42 NON-TAX PARCELS	735,929.27 ARE NOT INCLUDED O	623,287.15 N THE 411	1,359,216.42

Vermont Department of Taxes

NOTICE of EDUCATION TAX RATES for FISCAL YEAR 2019 BASED ON 2018 REAPPRAISAL DATA

TOWN OF CRAFTSBURY

Prepared: June 29, 2018

\$ 1.4522

NON-RESIDENTIAL TAX RATE

Non-Residential Tax Rate to be Assessed:

HOMESTEAD TAX RATE

Homestead Tax Rate to be Assessed:

\$ 1.5555

The Homestead Education Tax Rate is based in part on the education spending per equalized pupil of all the pupils residing in your town. Many town districts are also members of union school districts. Each town and union school district will have a tax rate based on its spending per pupil. For towns with multiple school districts, the tax rate is a combination of those rates.

Town-specific information on education tax rate calculations will be available on the Department of Taxes website at:

http://www.tax.vermont.gov

By law, the legislative body in each municipality shall bill each property taxpayer at the homestead or non-residential rate as determined by the Commissioner for their municipality. 32 V.S.A. Sec. 5402(b)(1)

If you have questions about your education tax rates, please call the Vermont Department of Taxes at (802) 828-5860.

ORIGINAL: Chair Selectboard / City Council COPY: Town / City Treasurer Municipality

Blue Page 1

FY2019 Education Funding Cash F				
Based on PRELIMINARY Education Grand	Lists sent to PV8	&R as of 31-Au	ıg-18	
rict: SU035 Craftsbury	LEA ID: T	055		
s.u.: Orleans Southwest S.U.	County: OI			
S.D.: Orieans Southwest 6.0.	ooung: en			
Y2019 Education Spending Summary		Local		
otal Education Grant Owed to the School Districts line 19, Page	ge 2	2,770,619	-	
ealth Care Recapture otal Education Grant Owed to the School Districts after Health Care Recapture		2,759,438.00	-	
ercent of equalized pupils at school district(s) from SU035 Craftsbury ducation spending SU035 Craftsbury is responsible for	line 1 x line 2	2,759,438.00	0.00%	0.00
	Diference	Municipal	School District	State
Iomestead Education Tax	Reference	Municipal Treasury	Treasury	Treasury
lomestead Education Grand List lomestead tax rate (base rate is \$1.00, adjusted by district spending per pupil and CLA)	728,619.80 1.5555			
Iomistead tax hale (base hate is a not, adjusted by induce openancy por populario car in the law induced EGL x Homestead EGL x				
Total tax credit for tax bills 32 V.S.A. § 60666				
Municipal portion of tax credit Education portion of homestead tax credit	20,935.06 343,229.48			
	-	A		-
Amount raised on homestead properties line 6 - lin	ne 9 790,138.52			
.225 of 1.0% of homestead liability retained by municipality 32 V.S.A. § 5402	2(c)	1,777.81		
let homestead education taxes available for school districts & Education Fund	788,315.71		788,315.71	
ocal amount of homestead tax liability for education spending plus categorical grants	100.00%		-	
tomestead education tax liability to the state treasury			-	
subtotals	790,138.52	1,777.81	788,315.71	
Ion-Residential Education Tax	-			
Ion-Residential education grand list Ion-Residential tax rate (base rate is \$1.58, adjusted by the CLA)	629,800.86 1.4522			
Ion-residential education liability Non-residential EGL x non-residential tax	rate 914,597.00			
Amount Raised on Non-Residential properties	914,597.00	2,058.00		
1.225 of 1.0% of non-residential liability retained by municipality 32 V.S.A. § 5400 let non-residential education taxes available for school districts & Education Fund	912,539.00	2,056.00		
ocal amount of non-residential tax liability for education spending plus categorical grants	100.00%		912,539.00	
lon residential education lighility to the State Traceury			-	
Ion-residential education liability to the State Treasury Subtotals	914,597.00	2,058.00	912,539.00	
line 20 + line	a 32 1,704,735.52	3,835.81	1.700.854.71	
FY2019 Municipality Payment Sch	edule TO the State Trea	isury	-,	
(Homestead payments are based on line 20, September 10, 2018 December 1, 2018 December 10, 2018	non-residential payme		June 1, 20	19
Iomestead taxes 0.00	April 30,		0.00	
Ion-residential taxes 0.00			0.00	
A Payments to the School District by the 16 V.S.A. §§ 426(a)(b); 32 V.S.A. § 60		s	School District	
34. Homestead taxes to the local school district	line 14	788,315.71	Subtotals	3
35. Non-residential taxes to the local school district	line 26	912,539.00	1,700,854.71	3
36.	line 15	× , ÷	.,	3
37.	line 27		-	3
38. 39.	line 16 line 28			3
			·	4
40 Ant 444 level construction property tox cont to the school district by SU035 Craftsbury	L	•		4
40. Act 144 local construction property tax sent to the school district by SU035 Craftsbury 41. Total education tax dollars sent to the school district by SU035 Craftsbury	Total	1,700,854.71		4

If you have any questions about these data, please contact Julie Robinson at 479-1022. If she cannot be reached, contact Brad James at 479-1043.

AOE/School Finance/sc 00-Jan-00

Page 1 Municipality Report reflects data available as of: 31-Aug-18 School District

Blue Page 2

strict: SU035	Craftsbury			LEA ID:	T055		
s.u.: Orleans S				County:			
				oouniy.	enouno		_
Summary Data	ϵ						Rev Codes
	ures as reported by School District			3,646,582			
	uded from local education spending	Act 144, amended by Act 150 of the 2002 Legislative	session	-			
	ed to excluded capital costs ts to be raised by local construction tax	line	2 - line 3				
	nditures, less eligible Act 144 costs		1 - line 2	3,646,582			
	revenues as reported by School District (I	ess Act 144 revenues)		985,000			
Preliminary education			5 - line 6	2,661,582			
Hold-harmless aid for Education Spendir	or pre-existing eligible capital debt	Sec. 23(a), Act 60, 1997 amended by Sec. 99(a), Act line 7 - line 8, 16 V.S.A. §		2,661,582			
Education Spendin	'Y	mie / • mie 6, 70 4.5.A. 5	4007(0)				
	ion payment to tech center paid by the Sta			23,559			3114
Adjusted Education	n Spending	line 9	- line 10	2,638,023			
School District	Cash Flow						
				Required			
Categorical Grants Hold-harmless aid for	or pre-existing eligible capital debt	Sec. 23(a), Act 60, 1997 amended by Sec. 99(a), Act	71 1998	Funding			
Small schools suppo		16 V.S.A. §		132,596			
Small schools finance	cial stability grant	16 V.S.A. §		-			
Transportation aid		16 V.S.A. §					
Extraordinary transp Subtotal of categor		16 V.S.A. §	4016(b) na	132,596			
-	The second se						
Adjusted Education Health Care Recap	n Spending plus categorical grants	line 11	+ line 17	2,770,619 11,181			
	Grant from the Ed Fund Owed to	the School District Line 18-	Line 19	2,759,438			
				_,,			
Education Fund	sources			Reference	Sources		
					788,315.71		
	listrict by town on behalf of State from hon		, line 16				
	listrict by town on behalf of State from hon n spending after homestead taxes		, line 16 - line 21	1,971,122.29			
Balance of education Payment to school d	n spending after homestead taxes listrict by town on behalf of State from non	line 20			912,539.00		
Balance of education Payment to school of Balance of education	n spending after homestead taxes listrict by town on behalf of State from non n spending after non-residential taxes	-residential education taxes Page 1 line 22	- line 21	1,971,122.29 1,058,583.29			
Balance of education Payment to school d	n spending after homestead taxes listrict by town on behalf of State from non n spending after non-residential taxes	-residential education taxes Page 1 line 22	- line 21		912,539.00 1,700,854.71		
Balance of education Payment to school of Balance of education Subtotal of education	n spending after homestead taxes listrict by town on behalf of State from non n spending after non-residential taxes	Ine 20 -residential education taxes Page 1 line 22 line 21	- line 21 , line 28 - line 23 + line 23				
Balance of education Payment to school of Balance of education Subtotal of education	n spending after homestead taxes listrict by town on behalf of State from non n spending after non-residential taxes on property taxes required from the State Treasury, inclu	Inc 20 -residential education taxes Page 1 line 22 line 21 ding categorical grants 16 V.S.A. §	- line 21 , line 28 - line 23 + line 23		1,700,854.71		
Balance of education Payment to school of Balance of education Subtotal of education Additional funding	n spending after homestead taxes listrict by town on behalf of State from non n spending after non-residential taxes on property taxes required from the State Treasury, inclu urces	Inc 20 -residential education taxes Page 1 line 22 line 21 ding categorical grants 16 V.S.A. §	- line 21		1,700,854.71 1,058,583.29		
Balance of education Payment to school of Balance of education Subtotal of education Subtotal of education Additional funding so Total of funding so Revenue Codes	n spending after homestead taxes listrict by town on behalf of State from non n spending after non-residential taxes on property taxes required from the State Treasury, inclu urces	line 20 -residential education taxes Page 1 line 22 line 21 ding categorical grants 16 V.S.A. § lines	- line 21		1,700,854.71 1,058,583.29	Coding 2 638 023	3110
Balance of education Payment to school d Balance of education Subtotal of education Additional funding so Revenue Codes Adjustëd education	n spending after homestead taxes listrict by town on behalf of State from non n spending after non-residential taxes on property taxes required from the State Treasury, inclu urces	line 20 -residential education taxes Page 1 line 22 line 21 ding categorical grants 16 V.S.A. § lines	- line 21 , line 28 - line 23 + line 23 4028(a) 25 + 26 line 11		1,700,854.71 1,058,583.29	Coding 2,638,023	
Balance of education Payment to school of Balance of education Subtotal of education Additional funding so Revenue Codes Adjustëd education	n spending after homestead taxes listrict by town on behalf of State from non n spending after non-residential taxes on property taxes required from the State Treasury, inclu urces grant owed the school district by the Ed Fu	line 20 -residential education taxes Page 1 line 22 line 21 ding categorical grants 16 V.S.A. § lines	- line 21		1,700,854.71 1,058,583.29		3110 3160 3145
Balance of education Payment to school of Balance of education Subtotal of education Subtotal of education Total of funding soo Revenue Codes Adjusted education Hold-harmless aid for Small schools suppor Small schools finance	n spending after homestead taxes listrict by town on behalf of State from non n spending after non-residential taxes on property taxes required from the State Treasury, inclu urces grant owed the school district by the Ed Fo or pre-existing eligible capital debt rt grant	line 20 -residential education taxes Page 1 line 22 line 21 ding categorical grants 16 V.S.A. § lines	- line 21		1,700,854.71 1,058,583.29	2,638,023 - - 132,596 -	3160 3145 3146
Balance of education Payment to school of Balance of education Subtotal of education Additional funding so Total of funding so Revenue Codes Adjustēd education of Hold-harmless aid fo Small schools fupanc Transportation aid	n spending after homestead taxes listrict by town on behalf of State from non n spending after non-residential taxes on property taxes required from the State Treasury, inclu urces grant owed the school district by the Ed Fu r pre-existing eligible capital debt rt grant ial stability grant	line 20 -residential education taxes Page 1 line 22 line 21 ding categorical grants 16 V.S.A. § lines	- line 21		1,700,854.71 1,058,583.29	2,638,023 - 132,596 - na	3160 3145 3146 3150
Balance of education Payment to school of Balance of education Subtotal of education Total of funding so Revenue Codes Adjustēd education of Hold-harmless aid fo Small schools financ Small schools financ Extraordinary transp	n spending after homestead taxes listrict by town on behalf of State from non n spending after non-residential taxes on property taxes required from the State Treasury, inclu urces grant owed the school district by the Ed Fu r pre-existing eligible capital debt of grant ial stability grant ortation aid	line 20 -residential education taxes Page 1 line 22 line 21 ding categorical grants 16 V.S.A. § lines	- line 21		1,700,854.71 1,058,583.29	2,638,023 - 132,596 - na na	3160 3145 3146
Balance of education Payment to school of Balance of education Subtotal of education Subtotal of education Total of funding so Revenue Codes Adjusted education of Hold-harmless aid fo Small schools finano Small schools finano and Extraordinary transp	n spending after homestead taxes listrict by town on behalf of State from non n spending after non-residential taxes on property taxes required from the State Treasury, inclu urces grant owed the school district by the Ed Fu or pre-existing eligible capital debt ort grant ial stability grant ortation aid Recapture	line 20 -residential education taxes Page 1 line 22 line 21 ding categorical grants 16 V.S.A. § lines	- line 21		1,700,854.71 1,058,583.29	2,638,023 - 132,596 - na	3145 3146 3150
Balance of education Payment to school of Balance of education Subtotal of education Total of funding so Revenue Codes Adjusted education of Hold-harmless aid fo Small schools suppo Small schools sinand Transportation aid Extraordinary transp Less Health Care I Subtotal of funding	n spending after homestead taxes listrict by town on behalf of State from non n spending after non-residential taxes on property taxes required from the State Treasury, inclu urces grant owed the school district by the Ed Fu or pre-existing eligible capital debt ort grant ial stability grant ortation aid Recapture I sources	line 20 -residential education taxes Page 1 line 22 line 21 ding categorical grants 16 V.S.A. § lines	- line 21		1,700,854.71 1,058,583.29	2,638,023 - 132,596 - na na 11,181	3160 3145 3146 3150
Balance of education Payment to school of Balance of education Subtotal of education Subtotal of funding so Total of funding so Revenue Codes Adjustēd education of Hold-harmless aid fo Small schools suppo Small schools sinano Transportation aid Extraordinary transp Less Health Care I Subtotal of funding Summary of Sch	n spending after homestead taxes istrict by town on behalf of State from non n spending after non-residential taxes on property taxes required from the State Treasury, inclu- urces grant owed the school district by the Ed Fu r pre-existing eligible capital debt rt grant ial stability grant ortation aid Recapture sources hool District Cash Flow	line 20 -residential education taxes Page 1 line 22 line 21 ding categorical grants 16 V.S.A. § lines	- line 21	1,058,583.29	1,700,854.71 1,058,583.29	2,638,023 - 132,596 - na na 11,181	3160 3145 3146 3150
Balance of education Payment to school of Balance of education Subtotal of education Total of funding so Revenue Codes Adjusted education of Hold-harmless aid fo Small schools suppo Small schools sinand Transportation aid Extraordinary transp Less Health Care I Subtotal of funding	n spending after homestead taxes listrict by town on behalf of State from non n spending after non-residential taxes on property taxes required from the State Treasury, inclu urces grant owed the school district by the Ed Fu ry pre-existing eligible capital debt ry grant ial stability grant ortation aid Recapture I sources	line 20 -residential education taxes Page 1 line 22 line 21 ding categorical grants 16 V.S.A. § lines	- line 21		1,700,854.71 1,058,583.29	2,638,023 - 132,596 - na na 11,181	3160 3145 3146 3150
Balance of education Payment to school of Balance of education Subtotal of education Subtotal of education Total of funding so Revenue Codes Adjusted education of Hold-harmless aid fo Small schools funanc Transportation aid Extraordinary transp Less Health Care I Subtotal of funding Summary of Sci Total funds required Total funding from th net Act 144 funds re	n spending after homestead taxes listrict by town on behalf of State from non n spending after non-residential taxes on property taxes required from the State Treasury, inclu urces grant owed the school district by the Ed Fu or pre-existing eligible capital debt ort grant ial stability grant ortation aid Recapture I sources Tool District Cash Flow by school district pudde the school district	line 20 -residential education taxes Page 1 line 22 line 21 ding categorical grants 16 V.S.A. § lines	- line 21	1,058,583.29	1,700,854.71 1,058,583.29	2,638,023 	3160 3145 3146 3150
Balance of education Payment to school of Balance of education Subtotal of education Subtotal of education Total of funding so Revenue Codes Adjusted education of Hold-harmless aid fo Small schools financ Small schools financ Transportation aid Extraordinary transp Less Health Care I Subtotal of funding Summary of Sci Total funds required Total funding from th	n spending after homestead taxes listrict by town on behalf of State from non n spending after non-residential taxes on property taxes required from the State Treasury, inclu urces grant owed the school district by the Ed Fu ry pre-existing eligible capital debt rt grant ial stability grant ortation aid Recapture sources hool District Cash Flow by school district te Education Fund quired by school district rs from municipality	line 20 -residential education taxes Page 1 line 22 line 21 ding categorical grants 16 V.S.A. § lines	- line 21	2,759,438	1,700,854.71 1,058,583.29	2,638,023 	3160 3145 3146 3150

(based on line 26)

(based of life 20)								
	September 10, 2018	December 1, 2018	December 10, 2018	April 30, 2019	June 1, 2019			
Receipts from the Ed Fund	352,862.00		352,862.00	352,859.29				

1.1

If you have any questions about these data; please contact Julie Robinson at 479-1022.

If she cannot be reached, contact Brad James at 479-1043.

AOE/School Finance/sc 00-Jan-00

Page 2 School District

Report reflects data available as 31-Aug-18

School District

Blue Page 3

	District: SU035 s.u.: Orleans So	-		LEA ID: County:	T055 Orleans	
	Calculation of Homestead Tax F	Rate				
	The FY2019 Homestead tax rate is calculated for each budget and pro pro-rated tax rates are divided by t	-rated, based on the number of e	equalized pupils that belong	to each district (Loca	al & Union) from the r	r. A rate is municipality. Th
				Local School		
1	Education spending per equalized	l pupil		District 17,296.48		
2	Net offsets per equalized pupil for Amount per equalized pupil over e			1,945.45	-	
4	Education spending per equalized	I pupil plus any excess spending	for tax rate	17,296.48		
5	District spending as a percent of b District equalized tax rate (line 5 x			169.241% 1.6924	<u>,</u>	
7	Percent of equalized pupils from S	SU035 Craftsbury at school dist	rict(s)	100.00%		
8			CLA 108.80%	1.6924 1.5555	-	
10	Actual homestead tax rate on mu			1.5555]	
	Calculation of Education Tax D	ollars		Homestead	Non-Residential	
11	Education grand list			728,619.80	629,800.86	
	Education tax rate Education tax liability			1.5555	1.4522 914,597.00	
	Homestead education tax credit			343,229.48	514,557.00	<u></u>
	Prior year education tax credit, if a Education property taxes raised	applicable		- 790,138.52	914,597.00	5
17	Education property taxes retained			1,777.81	2,058.00	2
18	Education property taxes available	e for education spending & Educa	ation Fund	788,360.71	912,539.00	<u>)</u>
	Calculation of the Distribution of This section distributes the education	ion taxes raised by the municipali	ty to the municipality's scho	ol district(s). The edu	ucation taxes are app the union total is use	portioned by the
		ion taxes raised by the municipality cipality (line 19). The municipality'	's equalized pupils at a unio	n(s) as a percent of t	ucation taxes are app he union total is use	portioned by the d for calculating
	This section distributes the educati equalized pupil ratios for the munic	ion taxes raised by the municipality cipality (line 19). The municipality'	's equalized pupils at a unio	ol district(s). The edi n(s) as a percent of t Local School District	ucation taxes are app the union total is use	portioned by the d for calculating
	This section distributes the educati equalized pupil ratios for the munic amount the municipality owes to th Municipal equalized pupil ratios	ion taxes raised by the municipali cipality (line 19). The municipality le union school district (lines 23 &	's equalized pupils at a unio 24).	n(s) as a percent of t Local School District 100.00%	he union total is use	portioned by the d for calculating
20	This section distributes the educati equalized pupil ratios for the munic amount the municipality owes to th Municipal equalized pupil ratios	ion taxes raised by the municipalit cipality (line 19). The municipality le union school district (lines 23 & ducation spending & Education F	's equalized pupils at a unio 24). und line 19 x line 18	n(s) as a percent of t Local School District 100.00% 788,315.71	he union total is use	portioned by the d for calculating
20 21	This section distributes the educati equalized pupil ratios for the munic amount the municipality owes to the Municipal equalized pupil ratios Homestead education taxes for en	ion taxes raised by the municipali cipality (line 19). The municipality e union school district (lines 23 & ducation spending & Education F for education spending & Education	s equalized pupils at a unio 24). und line 19 x line 18 on Fund line 19 x line 18	n(s) as a percent of t Local School District 100.00% 788,315.71	he union total is use	portioned by the
20 21 22 23	This section distributes the educati equalized pupil ratios for the munic amount the municipality owes to the Municipal equalized pupil ratios Homestead education taxes for en Non-Residential education taxes for en	ion taxes raised by the municipalit cipality (line 19). The municipality re union school district (lines 23 & ducation spending & Education F for education spending & Educati ty taxes available for education sp upils at union(s) as a percent of u	's equalized pupils at a unio 24). und line 19 x line 18 on Fund line 19 x line 18 bending & Education Fund inion total	n(s) as a percent of t Local School District 788,315.71 912,539.00	he union total is use	portioned by the
20 21 22 23 24	This section distributes the educati equalized pupil ratios for the munic amount the municipality owes to the Municipal equalized pupil ratios Homestead education taxes for en Non-Residential education taxes for Subtotal: Total education propert SU035 Craftsbury's equalized p	ion taxes raised by the municipalit cipality (line 19). The municipality le union school district (lines 23 & ducation spending & Education Fi for education spending & Education ty taxes available for education sp upils at union(s) as a percent of u on school districts from Education	's equalized pupils at a unio 24). und line 19 x line 18 on Fund line 19 x line 18 bending & Education Fund inion total	n(s) as a percent of I Local School District 100.00% 788,315.71 912,539.00 1,700,854.71	he union total is use	portioned by the d for calculating
20 21 22 23 24 25 26	This section distributes the educati equalized pupil ratios for the munic amount the municipality owes to th Municipal equalized pupil ratios Homestead education taxes for er Non-Residential education taxes for Subtotal: Total education propert SU035 Craftsbury's equalized p Total amounts owed local and uni	ion taxes raised by the municipalit ipality (line 19). The municipality ie union school district (lines 23 & ducation spending & Education F for education spending & Education ty taxes available for education sp upils at union(s) as a percent of u on school districts from Educatior ucation spending s to school districts	's equalized pupils at a unio 24). und line 19 x line 18 on Fund line 19 x line 18 bending & Education Fund inion total	n(s) as a percent of 1 Local School District 100.00% 788,315.71 912,539.00 1,700,854.71 2,759,438.00	he union total is use	portioned by the
20 21 22 23 24 25 25 26 27	This section distributes the educati equalized pupil ratios for the munic amount the municipality owes to th Municipal equalized pupil ratios Homestead education taxes for er Non-Residential education taxes for Subtotal: Total education propert SU035 Craftsbury's equalized p Total amounts owed local and uni SU035 Craftsbury's share of ed Municipal homestead tax transfer	ion taxes raised by the municipalit ipality (line 19). The municipality ie union school district (lines 23 & ducation spending & Education Fr for education spending & Education ty taxes available for education sp upils at union(s) as a percent of u on school districts from Education ucation spending s to school districts sfers to school districts	's equalized pupils at a unio 24). und line 19 x line 18 on Fund line 19 x line 18 pending & Education Fund inion total n Fund	n(s) as a percent of 1 Local School District 100.00% 788,315.71 912,539.00 1,700,854.71 2,759,438.00 2,759,438.00 788,315.71	he union total is use	portioned by the
20 21 22 23 24 25 25 26 27 28 29	This section distributes the educati equalized pupil ratios for the munic amount the municipality owes to th Municipal equalized pupil ratios Homestead education taxes for er Non-Residential education taxes for er Subtotal: Total education propert SU035 Craftsbury's equalized p Total amounts owed local and uni SU035 Craftsbury's share of ed Municipal homestead tax transfer Municipal non-residential tax transfer	ion taxes raised by the municipalit cipality (line 19). The municipality le union school district (lines 23 & ducation spending & Education F for education spending & Education ty taxes available for education sp upils at union(s) as a percent of u on school districts from Education ucation spending s to school districts sfers to school districts of district by the State from the Education taxes municipality owes Education	's equalized pupils at a unio 24). und line 19 x line 18 on Fund line 19 x line 18 bending & Education Fund inion total n Fund ucation Fund n Fund	n(s) as a percent of I Local School District 100.00% 788,315.71 912,539.00 1,700,854.71 2,759,438.00 2,759,438.00 788,315.71 912,539.00	he union total is use	portioned by the
20 21 22 23 24 25 26 27 28 29 30	This section distributes the educati equalized pupil ratios for the munic amount the municipality owes to th Municipal equalized pupil ratios Homestead education taxes for er Non-Residential education taxes for er Subtotal: Total education propert SU035 Craftsbury's equalized p Total amounts owed local and uni SU035 Craftsbury's share of ed Municipal homestead tax transfer Municipal non-residential tax transfer	ion taxes raised by the municipalit ipality (line 19). The municipality ie union school district (lines 23 & ducation spending & Education F for education spending & Education ty taxes available for education sp upils at union(s) as a percent of u on school districts from Education ucation spending s to school districts sfers to school districts ol district by the State from the Edu taxes municipality owes Education ion taxes municipality owes Education	's equalized pupils at a unio 24). und line 19 x line 18 on Fund line 19 x line 18 bending & Education Fund inion total n Fund ucation Fund n Fund	n(s) as a percent of I Local School District 100.00% 788,315.71 912,539.00 1,700,854.71 2,759,438.00 2,759,438.00 788,315.71 912,539.00	he union total is use	portioned by the
20 21 22 23 24 25 26 27 28 29 30	This section distributes the educati equalized pupil ratios for the munic amount the municipality owes to the Municipal equalized pupil ratios Homestead education taxes for en Non-Residential education taxes for Subtotal: Total education taxes for SU035 Craftsbury's equalized p Total amounts owed local and uni SU035 Craftsbury's share of ed Municipal homestead tax transfer Municipal non-residential tax transfer Municipal funds paid to the schoo Amount of non-residential education	ion taxes raised by the municipalit ipality (line 19). The municipality ie union school district (lines 23 & ducation spending & Education F for education spending & Education ty taxes available for education sp upils at union(s) as a percent of u on school districts from Education ucation spending s to school districts sfers to school districts ol district by the State from the Edu taxes municipality owes Education ion taxes municipality owes Education	's equalized pupils at a unio 24). und line 19 x line 18 on Fund line 19 x line 18 bending & Education Fund inion total n Fund ucation Fund n Fund	n(s) as a percent of I Local School District 100.00% 788,315.71 912,539.00 2,759,438.00 2,759,438.00 2,759,438.00 788,315.71 912,539.00 1,058,583.29 - -	he union total is use	d for calculating
20 21 22 23 24 25 26 27 28 29 30	This section distributes the educati equalized pupil ratios for the munic amount the municipality owes to the Municipal equalized pupil ratios Homestead education taxes for en Non-Residential education taxes for Subtotal: Total education taxes for SU035 Craftsbury's equalized p Total amounts owed local and uni SU035 Craftsbury's share of ed Municipal homestead tax transfer Municipal non-residential tax transfer Municipal funds paid to the schoo Amount of non-residential education	ion taxes raised by the municipalit ipality (line 19). The municipality ie union school district (lines 23 & ducation spending & Education F for education spending & Education ty taxes available for education sp upils at union(s) as a percent of u on school districts from Education ucation spending s to school districts sfers to school districts ol district by the State from the Edu taxes municipality owes Education ion taxes municipality owes Education	's equalized pupils at a unio 24). und line 19 x line 18 on Fund line 19 x line 18 bending & Education Fund inion total n Fund n Fund n Fund ation Fund	n(s) as a percent of I Local School District 100.00% 788,315.71 912,539.00 2,759,438.00 2,759,438.00 2,759,438.00 788,315.71 912,539.00 1,058,583.29 - -	he union total is use	d for calculating
20 21 22 23 24 25 26 27 28 29 30	This section distributes the educati equalized pupil ratios for the munic amount the municipality owes to the Municipal equalized pupil ratios Homestead education taxes for en Non-Residential education taxes for Subtotal: Total education taxes for SU035 Craftsbury's equalized p Total amounts owed local and uni SU035 Craftsbury's share of ed Municipal homestead tax transfer Municipal non-residential tax transfer Municipal funds paid to the schoo Amount of non-residential education	ion taxes raised by the municipalit ipality (line 19). The municipality ie union school district (lines 23 & ducation spending & Education for education spending & Education ty taxes available for education sp upils at union(s) as a percent of u ion school districts from Education ucation spending s to school districts sfers to school districts ol district by the State from the Ed taxes municipality owes Education ion taxes municipality owes Education and	s equalized pupils at a unio 24). und line 19 x line 18 on Fund line 19 x line 18 bending & Education Fund inion total n Fund ation Fund ation Fund Education tax source	n(s) as a percent of I Local School District 100.00% 788,315.71 912,539.00 1,700,854.71 2,759,438.00 2,759,438.00 788,315.71 912,539.00 1,058,583.29 	he union total is use	d for calculating
20 21 22 23 24 25 26 27 28 29 30	This section distributes the educati equalized pupil ratios for the munic amount the municipality owes to the Municipal equalized pupil ratios Homestead education taxes for en Non-Residential education taxes for Subtotal: Total education taxes for SU035 Craftsbury's equalized p Total amounts owed local and uni SU035 Craftsbury's share of ed Municipal homestead tax transfer Municipal non-residential tax transfer Municipal funds paid to the schoo Amount of non-residential education	ion taxes raised by the municipalit ipality (line 19). The municipality ie union school district (lines 23 & ducation spending & Education F for education spending & Education ty taxes available for education sp upils at union(s) as a percent of u on school districts from Education ucation spending s to school districts sfers to school districts ol district by the State from the Ed taxes municipality owes Education ion taxes municipality owes Education und	s equalized pupils at a unio 24). und line 19 x line 18 on Fund line 19 x line 18 bending & Education Fund inion total n Fund ucation Fund n Fund Education tax source Homestead Non-Residential	n(s) as a percent of I Local School District 100.00% 788,315.71 912,539.00 2,759,438.00 2,759,438.00 2,759,438.00 788,315.71 912,539.00 1,058,583.29 - - - Local School District 788,315.71 912,539.00	he union total is use	d for calculating
20 21 22 23 24 25 26 27 28 29 30	This section distributes the educati equalized pupil ratios for the munic amount the municipality owes to the Municipal equalized pupil ratios Homestead education taxes for en Non-Residential education taxes for Subtotal: Total education taxes for SU035 Craftsbury's equalized p Total amounts owed local and uni SU035 Craftsbury's share of ed Municipal homestead tax transfer Municipal non-residential tax transfer Municipal funds paid to the schoo Amount of non-residential education	ion taxes raised by the municipalit ipality (line 19). The municipality ie union school district (lines 23 & ducation spending & Education F for education spending & Education ty taxes available for education sp upils at union(s) as a percent of u on school districts from Education ucation spending s to school districts sfers to school districts ol district by the State from the Ed taxes municipality owes Education ion taxes municipality owes Education und	s equalized pupils at a unio 24). und line 19 x line 18 on Fund line 19 x line 18 bending & Education Fund n Fund ation Fund ation Fund ation Fund Homestead Non-Residential Homestead	n(s) as a percent of I Local School District 100.00% 788,315.71 912,539.00 2,759,438.00 2,759,438.00 2,759,438.00 2,759,438.00 1,058,583.29 	the union total is use	d for calculating
20 21 22 23 24 25 26 27 28 29 30	This section distributes the educati equalized pupil ratios for the munic amount the municipality owes to the Municipal equalized pupil ratios Homestead education taxes for en Non-Residential education taxes for Subtotal: Total education taxes for SU035 Craftsbury's equalized p Total amounts owed local and uni SU035 Craftsbury's share of ed Municipal homestead tax transfer Municipal non-residential tax transfer Municipal funds paid to the schoo Amount of non-residential education	ion taxes raised by the municipality ipality (line 19). The municipality ie union school district (lines 23 & ducation spending & Education F for education spending & Education ty taxes available for education sp upils at union(s) as a percent of u ion school districts from Education ucation spending s to school districts sfers to school districts of district by the State from the Edu taxes municipality owes Education ion taxes municipality owes Education on taxes municipality owes Education ion taxes municipality and Number of education property tax due dates	s equalized pupils at a unio 24).	n(s) as a percent of I Local School District 100.00% 788,315.71 912,539.00 2,759,438.00 2,759,438.00 2,759,438.00 2,759,438.00 1,058,583.29 1,058,583.29 	stimated payments	d for calculating
19 20 21 22 23 24 25 26 27 28 29 30 31	This section distributes the educati equalized pupil ratios for the munic amount the municipality owes to the Municipal equalized pupil ratios Homestead education taxes for en Non-Residential education taxes for Subtotal: Total education taxes for SU035 Craftsbury's equalized p Total amounts owed local and uni SU035 Craftsbury's share of ed Municipal homestead tax transfer Municipal non-residential tax transfer Municipal funds paid to the schoo Amount of non-residential education	ion taxes raised by the municipality ispality (line 19). The municipality is union school district (lines 23 & ducation spending & Education Fr for education spending & Education ty taxes available for education sp upils at union(s) as a percent of u ion school districts from Education ucation spending is to school districts of district by the State from the Edi taxes municipality owes Education ion taxes municipality owes Education and Number of education property tax due dates	s equalized pupils at a unio 24). und line 19 x line 18 on Fund line 19 x line 18 bending & Education Fund inion total n Fund ation Fund ation Fund to Fund ation Fund homestead Non-Residential	n(s) as a percent of 1 Local School District 100.00% 788,315.71 912,539.00 1,700,854.71 2,759,438.00 2,759,438.00 788,315.71 912,539.00 1,058,583.29 	stimated payments	d for calculating

Craftsbury Dog License Report

Dog Warden: Emily Thompson 586-9090

All dogs/wolf hybrids 6 months or older shall be licensed on or before April 1st and must have a valid rabies vaccination certificate. The rabies certificate is good for three years. A 50% penalty will be charged for dogs licensed after April 1st.

Females:	\$13.00	Males:	\$13.00
Spayed Females:	\$ 9.00	Neutered Males:	\$ 9.00

*The above figures include a \$1 fee per dog charged by the state for the purpose of a rabies control program. Also a \$4 spaying & neutering fee surcharge that goes to the state.

Note: ***NO Rabies Clinic @ Town Hall***

***The Rabies Clinic at Hardwick Veterinary Clinic (64 N. Main St) will take walk-ins during the first 4 Saturdays in March: 3/2, 3/9, 3/16, 3/23 from 8:30 -10:00 for \$20.00.

The State of Vermont continues to recommend that all dogs and cats be vaccinated again this year, due to the increased number of confirmed cases of rabies. If your pet's rabies certificate is current, you may mail in the fee and a certificate and the tag will be returned to you.

LICENSE DESCRIPTION	# LICENSES	PRICE	TOTAL
Regular Licenses:			
Female Dogs (not spayed)	15	\$13.00	\$ 195 .00
Female Dogs (spayed)	94	\$9.00	\$ 846.00
Male Dogs (not neutered)	15	\$13.00	\$ 195.00
Male Dogs (neutered)	97	\$9.00	\$ 873.00
Kennel Licenses			
Male & Female Dogs	0	0	0
Late Fee Licenses:			
Female Dogs (not spayed)	2	\$19.50	\$ 39.00
Female Dogs (spayed)	8	\$13.50	\$ 108.00
Male Dogs (not neutered)	2	\$19.50	\$ 39.00
Male Dogs (neutered)	10	\$13.50	\$ 135.00
Lost Tag Fee	0	\$1.00	\$ 0.00
Total Fees Collected:			\$2,430.00
Less Fees Paid to State	243	\$5.00	\$ 1,215.00
Total Fees to the Town			\$ 1,215.00

CRAFTSBURY FIRE DEPARTMENT 2018

2018 has been an incredibly busy year. So many things have taken place, I don't know where to begin... from the loss of our Chief, Walt Gutzmann to CFD's newest truck....so here we go...

Let's start with the delivery of our new 2017 Ford Mini Pumper. Chief Gutzmann's last big project, the new truck was delivered last spring and has been placed into service. With 4 wheel drive and a smaller footprint, this new truck increases our ability to navigate the many narrow driveways and difficult to access areas that are common here in Craftsbury. This new engine has the capability to be the attack engine or the water supply engine. The 1500 gallon a minute, foam capable pump with a 400 gallon onboard tank allow a flexibility that we have not had in the past. We have completed many hours of training with this new asset and it was the centerpiece of our October Fire Prevention Week Open House at CFD.

Craftsbury Fire has been so blessed to have a great group of folks who have volunteered many hundreds of man hours in response, training, and assisting with the town wide events. The training requirements are quite numerous and require a level of dedication from our firefighters that is unmatched. We cannot be more proud of them. We are always looking to add to our team here at CFD, so if you are interested in becoming a member of Craftsbury's Fire Department, please contact any of our members or come to the firehouse on a Thursday night and visit us!

Our CFD Auxiliary has been quite busy in support of our efforts and has proved to be a huge asset to CFD. We cannot thank them enough for their efforts. Always There and Always Ready!! If you are interested in becoming a member of our Auxiliary, please contact Heather Masse at 586-2812 or Laura Britton at 586-9934.

 2018 Requests for Service:

 The Craftsbury Fire Department responded to 65 calls and are broken down as follows:

 Fire
 11

 Medical
 34

 Vehicle Accidents.
 7

 False Alarms
 9


 CO/Propane Tank Leaks
 3

 Cancelled En-route
 1

Our 2019 budget request of \$51,100.00 has been carefully thought out and represents a small increase over last year. We are currently working on lifecycle replacements for our SCBA air bottles. They will have reached the expiration date for replacement within the next couple of years and must be replaced. We have worked diligently to maintain our equipment and readiness. Lifecycle replacement items are tracked and scheduled for replenishment so as to maintain the highest safety standards for our firefighters. Examples of these items would be air bottles, bunker gear, SCBA masks, hydraulic extrication tools, etc.

Fire Department Continued

We ended our 2018 year with the loss of one of our greatest assets....Walt Gutzmann ... Walt passed away in November. With over 53 years of service to our town, he will be greatly missed. He was our Chief, mentor, friend, and most of all, the soul of this department. He will always be remembered as the "go-to" guy for information, stories of the many calls we went on, the stories of the Fiddlers Contest, and the way to do almost anything...We move forward because he trained us to do so. Walt's legacy will always live on at the Craftsbury Fire Department.



Officers for 2018	
Chief.	Walter C. Gutzmann
Asst Chief.	Eric Britton
Captains	Steven Perkins and Jeremiah McCann
Lieutenants	Kiel Britton and Robert Hoyt
Safety Officer	Christopher Masse
President	Bruce Urie
Secretary/Treasurer	Thomasina Jacobs

Fire Department Balance Sheet

Ending Balance 12/31/18	\$ 13,920.99
Less Fire Department Expenses Paid	\$ 41,672.72
Total Funds Available	\$ 55,593.71
Tax Money Voted	\$ 46,000.00
Reimbursement	\$ 146.25
Insurance payment	\$ 6,291.00
Balance 1/1/18	\$ 3,156.46

FUNDS DISBURSED		Budget 2018		Actual 2018	Budget 2019
Insurance & Dues	\$	15,200.00	\$	14,175.00	\$ 15,000.00
Telephone & Dispatch	\$	1,300.00	\$	2,290.83	\$ 1,400.00
Equipment Maintenance	\$	12,500.00	\$	12,435.23	\$ 12,500.00
Building Maintenance	\$	500.00	\$	329.88	\$ 500.00
New Equipment	\$	10,000.00	\$	9,807.02	\$ 15,000.00
Fire Prevention/Training	\$	2,000.00	\$	812.20	\$ 2,500.00
Dry Hydrant	\$	2,500.00	\$	0.00	\$ 2,000.00
Hepatitis Shots	\$	500.00	\$	0.00	\$ 500.00
Misc.	\$	500.00	\$	1,247.11	\$ 500.00
Emergency Medical Training/Equipment	\$	1,000.00	\$	575.45	\$ 1,000.00
Totals	\$	46,000.00	\$	41,672.72	\$ 50,900.00
Augusta Dustan Bequest—CD					
Balance 1/1/18					\$ 10,567.36
Interest					\$ 28.98
Balance 12/31/18					\$ 10,596.34

Fire Department Assets	Acquired	Replacement Date	Original Cost
1993 Simon Duplex Pumper	2007	2025	\$115,000
1995 Freightliner Rescue Truck	2004	2024	\$100,000
2005 Sterling Tanker	2013		\$142,398
2017 Ford 550	2017	2039	\$230,000

Craftsbury Recreation Committee					
2018 Treasurer's Report					
Dean Johnson Memorial Fund –Time Link CD					
Balance 1/1/18	\$ 1,543.72				
Interest Earned	<u>\$ 5.21</u>				
Current Balance 12/31/18	\$1,548.93				
Dean Johnson Memorial Fund—MMA					
Balance 1/1/18	\$ 748.77				
Interest Earned	\$0.00				
Additions	<u>\$15.00</u>				
Current Balance 12/31/18	\$ 763.77				
Craftsbury Recreation Committee—Time Link CD					
Balance 1/1/18	\$ 1,433.04				
Interest Earned	<u>\$3.58</u>				
Current Balance 12/31/18	\$1,436.62				
Craftsbury Recreation Committee—MMA					
Balance 1/1/18	\$ 3,391.47				
2017 Reimbursement Generated	(479.25)				
Total Balance	\$ 2,912.22				
INCOME:					
Interest Earned	\$.34				
Income	\$1836.00				
Town Appropriations	<u>\$ 1000.00</u>				
Total Income 2018	\$2,836.34				
Expenses:					
Old Home Day 2018	<u>\$4,412.27</u>				
Total Expenses	\$4,412.27				
Current Balance 12/31/18	\$1,336.29				

Craftsbury Recreation Committee 2018 Town Report



It has been a busy year for the recreation committee, keeping abreast of our traditional community events while adding new programs and celebrations to the mix.

Our goals are to increase opportunities for our community members to enjoy a variety of recreational options while simultaneously coming together to enjoy one another's company.

Old Home Day was its usual success, and we are busy brainstorming ways to make this event more fun for our teens.

The open gym programming remains well attended by families and the gym is used frequently by groups for pick up basketball and indoor soccer. We have added equipment to support balance and tumbling programs. Pee-wee soccer and basketball is teaching kids both skills and the enjoyment of being active in team sports and will help the school build up its sports teams.

The newly introduced Light Up the Night Festival brought out quite a crowd for what we hope will become a yearly event.

Beyond that the calendar was filled with movie nights, bike and paddle events, egg hunt and a full moon snowshoe co hosted with WonderArts at the CA woodlot.

Broadband and Cell Committee

Construction of the Town's optical fiber networks was completed in 2018. To provide broadband services, the Town entered into a lease agreement with Kingdom Fiber. Some initial installations were partially performed in late October. Only then, was it revealed that one third of the fibers in the State's 2014 Hardwick to Newport network—the same fibers that the Town's network relies upon—had never been spliced together. This problem was eventually remedied by the State, and Kingdom Fiber resumed installing in January.

Fiber broadband service was first extended to the designated businesses along the Town's networks, as required by the federal grants that provided the initial funding. Fiber broadband service to residences also commenced and will continue throughout the year.

Kingdom Fiber's services are explained on the company's website, and signing up can be done at <u>https://kingdomfiber.net/sign-up</u>.

Residences and businesses that cannot be served by Kingdom Fiber along either the Town or State fiber networks can access internet service through the telephone company, satellite companies, and fixed wireless providers that have been providing service in the past.

Once those premises along the town's fiber networks have service, hot spot service on the Common and in the Village may be explored, along with ways to improve cell phone coverage.

Antiques and Uniques

The Antiques & Uniques committee would like to hear from you! We have this amazing event in town that seems to make it's way into Yankee Magazine, on national news sites, and state publications... There are thousands of people that attend each year and yet, looking around the festival grounds and down at my volunteer list... I don't see a whole lot of Craftsbury faces there! So, we want to hear what you would like out of the festival. I mean, it's fun for me to plan for some folks from Florida but I'd really like to plan for YOU too.

We had a fabulous year in 2018! Turns out, there is this sweet spot with the weather. If it is not hailing, a tornado, or wind speeds of over 50 mph folks will come. If it's not so treacherously hot that you would fear a trip to the loo (because being locked in a 120 degree porta-potty for eternity is a real concern) folks will come then too. But the sweet spot is slightly overcast weather that is too chilly for the beach. That seems to be a delightful day for Antiques shoppers. They come in droves and will just buy more quilts and more burgers in preparation for the long winter ahead. That's what happened this past year.

In addition to the slightly overcast chill that the A&U committee and I worked in to the plan, we also switched the food to be served out of the high school. After most A&U goers stopped short, staring blankly at the place where the food tent **usually** is, they eventually caught on to the smell of the barbecue drifting over from the east. This, combined with very large signage, several sandwich boards, a rainbow cross walk and a live human yelling directions to "come eat over here, it's safe, I promise" people caught on. They actually caught on so well, and ate so much that we had to roll them out of the Common Room at the end of the festival. No more soggy tents dumping water on the condiment table! That is, if the high school will have us back again...?!

We had a fun little romp with the Old Stone House Museum who lead the fashion show this year and more delightful hip shaking jives by Ned and Don's How Two. We are looking forward to booking new folk and fiddle music in addition to Ned and Don in 2019 and of course we are planning a great extravaganza in 2020 for the 50th anniversary.

Craftsbury vendors: you'll want to get your "in" spot in 2019 in order to secure your place in the 50th anniversary! Craftsbury businesses: don't forget that this is an amazing opportunity to make money volunteering! I'm shocked each year there are not more businesses sending in volunteers to make some extra cash. Do y'all realize that you could add several hundred dollars into the coffers of your organization from volunteering for just one day?

Anyone who offers feed back and **helpful** suggestions to the A&U committee that would make you and your family stomach the courage to *attend* Antiques & Uniques will get FREE ENTRY into the 2019 festival. (If you don't know that's a joke you're giving yourself away that you have never attended) The person who takes over the food service (*which is now a paid position*) will get a new corvette. Or, Bruce Urie will give them a pretty plant- which ever the budget allows. (Bruce is that okay?)

All jokes aside, this is a very special recognition of love for Walt Gutzmann. Not only was Walt a cherished teacher of mine in junior high and high school, he was an incredibly honorable man- someone to really admire- in our community. He was a valued member of the Antiques and Uniques committee for years. Even though he never checked email, and wore grumpy pants sometimes, that man was pure love. I always had full confidence that the event would run smoothly with him at the safety helm. Myself, even as I write this I am getting teary. Rest in peace and honor Chief Gutzmann.

Anne-Marie Keppel AntiquesAndUniquesVT@gmail.com

Craftsbury Land Task Force

In 2018 the results of the Land Use Survey was made available to community members and passed on to the Select Board, the Conservation Commission and the Planning Commission.

To summarize the survey results, the biggest concern identified was "*scale and type of development.*" Energy siting was identified as the second biggest concern and housing sprawl the third.

Survey question 6 identified the list of "*Special and Unique Places to Protect and Preserve*" as identified by community members responding to the survey. This is useful information to share with our neighbors on the Conservation Commission, Planning /commission, Road Commission, Energy Committee, Forestry Committee, Village Improvement Society, and the Select board.

The full survey results are available on the town Website and were posted on the Front Porch Forum and Craftsbury Facebook page. http://www.townofcraftsbury.com/land-protection-task-force-survey

Our Task Force spent time discussing the survey results and identifying potential challenges for our Town in addressing the concerns. With the survey and other work completed the Craftsbury Land Task Force core members decided to dis-ban and submit our findings to the Select Board, Conservation Commission and Planning Commission for their consideration.

The Land Protection Task Force was formed in the fall of 2015 at the Vermont Council on Rural Development Community Visit, in response to residents wanting to maintain our valued landscape and rural village character. The Task Force met regularly for the next three years investigating what we already have for land protections in our town and reaching out to those community members not already engaged in the conversation.

We would like to thank the Select Board for their support, the opportunity to participate in this important conversation, and for their interest and attention to the Task Force findings.

Core members of the Task Force: Ross Morgan, Diane Morgan, Louise Calderwood, Susie Houston, Ned Houston, Jim Jones, Farley Brown, Bruce Urie, Carol Maroni

Respectfully Submitted, Carol Maroni, Chair

Road Safety Task Force

The Road Safety Committee thanks the Select board for the implementation of a number of measures that have improved safety of all on our roads. These include:

- Repainting Cross walks on Craftsbury Common and in East Craftsbury
- Installing new school signs
- Installing a solar powered speed monitor north of Craftsbury Common
- Installing a second solar speed monitor south of Craftsbury village
- Reserving use of state's speed monitor several times during summer
- Approving the painting of fog lines from Craftsbury Common to the village, to be completed when weather permits

Other specific measures we continue to advocate:

- One-way signs for entering the school parking lot from Dustan Road and exiting on North Craftsbury Road
- A third speed monitor to be installed on East Craftsbury Road, driving from the village shortly before the curve in East Craftsbury that will slow traffic for Saplings Child Care, East Craftsbury Church and the Craftsbury Community Care Center.
- Reviewing speed limits on other town roads, especially Mill Village road
- Installing a sidewalk on the Common from Craftsbury Academy to Sterling College.
- Supporting the grant application for Craftsbury Trails Project

The committee is working with other town groups on further measures including possibility of a walking path from the Common to the village. This work would be taken up as part of the Craftsbury Trails Project.

From the Committee: Jenny Stoner, Dave Stoner, Frank Halden, Susie Houston, John Brodhead, Phil Lovely, Amelia Fritz, Jim Flint, Gina Campoli, Stark Biddle, Molly Ciecierski, Marc Ciecierski



Craftsbury Saplings, A Community Children's Center

Purpose: Request from the town to appropriate the amount of \$6000 from the Good Neighbor Fund for the operations of Craftsbury Saplings

We are pleased to report that Craftsbury Saplings is now in its second year of operation as a licensed community children's center. Saplings mission is to provide childcare to families in the greater Craftsbury area, emphasizing community collaboration and exploration of the natural world. We value and nourish each child's innate wisdom, guiding them toward lifelong learning.

Saplings is a non-profit organization which grew out of the Craftsbury Child Care Initiative Task Force and opened in September of 2017. In the first year and a half of operations, we are proud to have earned 3 STARS from the state child care rating program. Since opening we have provided care for 23 families from six towns and 27 children ages 18 months to five years old. While we are proud to be serving so many families, there is still demand for more care. With a significant statewide shortage of high quality, affordable childcare options, our region is no exception, and Craftsbury Saplings is playing a critical role in filling that gap to support working families and the businesses that employ them.

Saplings is grounded in a strong base of community support and is committed to nurturing community connections on many levels. The center currently operates out of space generously provided by the East Craftsbury Presbyterian Church. Seniors from the Craftsbury Community Care Center and students from Sterling College regularly come to spend time with the children. Parent and community volunteers have worked with us to build a garden, improve the outdoor play space, and upgrade our classroom infrastructure. Our food program continues to incorporate donated food from Pete's Greens and other local farms for Saplings' meals, and this year we became a part of the state food program (CACFP). We have held workshops in collaboration with WonderArts and Let's Grow Kids, and celebrated our community with five free dinners for neighbors and friends. The list of support goes on and we are so grateful!

By September 2019, we hope to become a pre-qualified Pre-Kindergarten program able to accept students under Vermont's Universal Pre-K system. The Saplings staff is innovative, talented, and dedicated to creating an enriching and nurturing experience for Saplings children and their families. We are seeking funding to support Saplings' efforts as we continue to develop community collaboration and outreach, enhance our ability to serve more families, maintain affordability and program sustainability, and uphold the non-profit mission of providing high quality childcare. Thank you for your support and engagement!

Submitted by Melissa Jacobs, Craftsbury Saplings Inc., Board of Directors, Chair



The Conservation Commission continues to encourage responsibility for the stewardship of Craftsbury's natural and cultural resources. The Commission established the Craftsbury Conservation Fund two years ago to enhance the vision of conservation set forth in the Town Plan adopted June 14, 2016. The Fund currently has a \$1,211.02 balance from private donations and volunteers donated at Antiques & Uniques. Donations are tax deductible. More information about the purpose of the Fund can be found on the town website.

This past year, the Commission focused on three activities: (1) monitoring boat usage on Little Hosmer with concerns for the introduction of Eurasian milfoil; (2) erecting signage along ATV trails to apprise riders of laws pertaining to ATV waterway crossings; and (3) establishing a multi-phase demonstration for Japanese Knotweed Eradication.

Little Hosmer Boat Monitoring: A sign-in box was erected at the Little Hosmer boat landing. Users of the waterway were encouraged to volunteer information as to date and time, type of watercraft, town of residence, and previous boat usage location. The survey was completed May through October to determine whether usage warranted applying for a Greeter Grant from the Department of Environmental Conservation. Survey results showed 70 users signing in. Of signees, 61 indicated non-motorized watercraft and highest usage on week-ends. Only two motorboats signed in; seven didn't indicate. Craftsbury residents, 41; other Vermont towns, 26; and out-of-state residents, 5. Signees indicated boats were previously used at Little Hosmer, Big Hosmer, Lake Eligo, Caspian Lake, Lake Memphremagog, Daniels Pond, Waterbury, Wolcott, and Green River Reservoir. More information is available at Town Meeting.

ATV Signage: Erecting signage on ATV trail waterway crossings is slated for 2019 to apprise riders of the legal regulations and waterways.

Japanese Knotweed Eradication Project: On September 8, over 20 volunteers and commission members met with Sam Perron from Northwoods Stewardship Center and Phillip Wilson from Natural Resources Conservation Service to demonstrate a chemical treatment process for eradication of Japanese Knotweed at the intersection of Town Highway 19 and Coles Drive.

Chemical treatment with immediate injection of Rodeo was used after determining it was the most effective control method. Rodeo is considered a relatively safe herbicide that may be used adjacent to waterways. Three and four-member teams were established. One member cut each stalk, previously identified to be of suitable size and marked by commissioner Elinor Osborn; another person injected the cut base with herbicide; Severed stalks were cut into smaller pieces, bagged, and burned.

Three methods of controlling Knotweed were reviewed: smothering, cutting, and treating chemically. Cutting is not deemed effective unless continuously mowed as in a lawn area. Smothering is problematic with knotweed able to grow through barriers. Knotweed remnants which have lain dormant or appear desiccated regrow.

The Commission meets the 4th Monday of each month at 7:00 p.m. in the Town Hall. Members are Chair Joe Houston; Treasurer Diane Morgan; Secretary June Cook; Select Board Liaison Susie Houston; John Brodhead, Farley Brown, Carol Maroni, Elinor Osborn, and Steve Wright. The Commission thanks Emily Thompson for her service as a commission member over the past years.

Conservation Fund	
Donated Income	\$ 1,210.85
Interest income	\$.17
Total Balance	\$ 1,211.02

Craftsbury Planning Commission 2018 Report

The Craftsbury Planning Commission is responsible for writing and implementing the Craftsbury Town Plan. The commission also addresses land use issues as determined by the Craftsbury Select Board. The intent of the planning commission is to be proactive in order to protect community values. We encourage residents to visit the Craftsbury website (www.townofcraftsbury.com) to access a variety of planning resources and town maps.

Craftsbury Enhanced Energy Plan: After 2 years of hard work, the Craftsbury Planning Commission has completed an energy plan according to the Vermont Energy Development Improvement Act of 2016; the town will now be given "substantial deference" when proposed energy projects are reviewed by the Vermont Public Utility Commission in the Section 248 process.

The Craftsbury Enhanced Energy Plan is an amendment to the Craftsbury 2016 Town Plan. The plan includes pathways and recommended actions to achieve energy targets, and provide reasonable justification. Specifically, the plan includes:

- analysis of resources, needs, scarcities, costs, and problems within the region across all energy sectors, including electric, thermal, and transportation.
- a statement of policy on the conservation and efficient use of energy and the development and siting of renewable energy resources.
- a statement of policy on patterns and densities of land use likely to result in conservation of energy.
- the identification of potential areas for the development and siting of renewable energy resources and areas that are unsuitable for siting those resources or particular categories or sizes of those resources.

This amendment can be viewed in the Craftsbury Town Plan 2016 on the town website or http://www.nvda.net/town_files/Craftsbury_Town%20Plan_June%2014,%202016.pdf

Village Center Designation throughout Craftsbury: Portions of Craftsbury Common and the Village have been enrolled under the state Village Center Designation program, and now East Craftsbury has received the same designation. This program supports local revitalization efforts such as restoration of historic buildings, by providing technical assistance and state funding. Once designated, the town will be eligible for tax credits for historic, code improvement, and technology projects. This designation will be beneficial for buildings such as the Craftsbury Presbyterian Church and the Craftsbury Community Care Center in the event renovations are necessary.

Membership: Farley Brown, chair (2019), Rudy Chase (2021), Ross Davis (2020), Emily Maclure (2020), Tim Patterson, secretary (2019), Linda Ramsdell (2020), Annie Rowell (2019), David Rowell (2020), Gordon Waterhouse (2021)

Municipal Forest Committee 2018

Orleans County Forester, Jared Nunery, completed the Forest Management Plan for the Coburn Hill Town Forest in the fall. He shared the final draft with the committee at our late September meeting. The plan was unanimously approved by the committee and very much appreciated for its detailed elements. Jared has agreed to help us with Forest Management Plans for the other three parcels owned by the Town of Craftsbury.

Jared included in his description of the purpose of the Forest Management Plan the following statement, "This plan is written to be used as both a guidance document for the CMFC as well as a potential tool for community members interested in better understanding the tremendous asset owned by the people of Craftsbury that are the Municipal Forest lands." It is the committee's sincere hope that Craftsbury residents will read the plan and become more familiar with Coburn Hill's unique opportunities for recreation and public education.

Once the plan is accepted by the Board of Selectmen, it will be available on the town's website at <u>www.townofcraftsbury.com</u>

Stuart LaPoint planted a male ginkgo tree on the Common opposite the Academy to replace a diseased red maple. The committee accesses the health and potential hazards of the trees on the Common every May. We have been replacing some of the sugar maple and red maple with more diverse species with both aesthetic and longevity objectives in mind. We would value any suggestions by Craftsbury citizens regarding our tree assessments and replacements.

The committee would like to thank Michel Renaud for his expert assistance with trimming branches on some of the Common trees away from the power lines. Not only was his work thorough and extremely professional, it was done pro bono. We appreciate his generous effort on behalf of the town and its trees.

Municipal Forest Committee Members:

Jim Moffat (chair), Rob Libby (vice chair), Barbara Alexander (secretary), Ann Ingerson, Stuart LaPoint, Jim Jones, Logan Jones, Chris Sanville, Ben Alexander and Robert Linck

Energy Committee Report 2018

Want to save money, fuel and feel warmer and more comfortable in your home? Since 2008, Craftsbury Energy Committee (CEC) has been presenting speakers, workshops, showing films and distributing countless informational flyers about weatherizing existing homes, energy efficient building techniques and renewable energy systems including solar arrays and heat pumps for residents of Craftsbury and the NEK region.

The Town of Craftsbury's solar arrays, a tracker and a fixed array on the Salt Shed, have generated about 16,000 kilowatt hours (kwh) in 2018 which is about 53% of the town's electrical usage, saving taxpayers roughly \$2800. Data shows that net solar installations with Hardwick Electric and VT Electric Coop include: 1 municipal, 6 business/residential and 40 residential systems equaling 852 kwh. plus at least 12 residential off-grid arrays. Efficiency VT (EVT) notes that Craftsbury has had 104 projects that qualified for cost-sharing from 2015-2017. This includes upgrading to energy star rated appliances and weatherization.

In April CEC partnered with Wonder Arts and Sterling College for Earth Day at the Greenspace. Trail and garden work and kids' games were enjoyed. CEC's 10th Anniversary in May was celebrated at the Greenspace with a free pollinator seeds giveaway, "Pledge to Plant Pollinators," a birthday cake and spring clean-up.

In August CEC and Craftsbury Farmer's Market co-sponsored the NEK Energy Fair: "Get Energized!" Solar and heat pump vendors, electric bikes and e-cars and Heat Squad of Rutland, offering low-cost energy audits, were on hand to demo and inform. GO Vermont presented "Vision for Greening Transportation in Rural Areas," in September. We hosted two EVT Button-Up Challenge "To Make Easy Energy Upgrades" events: tabling at Recycling and a DIY Workshop. Demonstrations of air sealing, window and door treatments, honeycomb shades, homemade window inserts and caulking were shown. EVT offered up to \$100. cash back for DIY home weatherization projects. The last workshop of the year was Lamoille Solid Waste presented "Demystifying Waste."

We continue to update our data on the online Vermont Energy Dashboard. It currently estimates that Craftsbury uses about 5,000,000 kwh per year and we generate about 20% of the demand. This is very close to the Vermont energy goal of 25% power from renewable sources by 2025. We all have work to do to reach the goal of 90% renewable by 2050. Craftsbury is showing great progress and will continue to build it. To map your own efforts in saving energy, register at www.vtenergydashboard.org.

CEC meets Sept.- May, 3rd Thursdays of the month, 7 p.m. at the Craftsbury Public Library. We always welcome new members. Please join us or contact Amelia Fritz (586-2887) with questions.

CEC members: Amelia Fritz (2008), chair, Lisa Sammet (2008), secretary, Kevin Gregoire (2012), Mabel Houghton (2012), Ned Houston (2010), Jim Flint (2013), Anna Kehler (2018)(also Greensboro EC), Hannah Dreissigacker (2018), Susan Houston- Select Board Liason.



TOWN OF CRAFTSBURY WEBSITE COMMITTEE REPORT




The Town of Craftsbury's website includes an expanded calendar of events (organized by various committees and organizations), directory of Craftsbury businesses, places to stay, activities, town organizations, committee information (including meeting minutes) and much more! It has areas of interest for both visitors and the community. It has links to town reports, town plan, and other useful information, including frequently asked guestions of the Town Clerk.

Visit our Town of Craftsbury Facebook page as well, www.facebook.com/townofcraftsbury, in which we post upcoming events, photos and other Craftsbury information.

We welcome photos, comments and suggestions.

Thank you,

Michelle Warren, Yvette Brown, June Cook & Don Houghton Town of Craftsbury Website Committee





CRAFTSBURY FARMERS MARKET

Saturday morning at the Craftsbury Farmers Market has been a tradition in town for over a decade, offering up a chance to kick back and enjoy localfare, neighborly visits, entertainment, and simple good feelings. The market continues to expand with 30 vendors in 2018. The 2nd Annual Vermont Blueberry Festival was a big event with over \$800 in raffle prizes. The hope is to expand the event and involve the whole community. Added features enjoyed this summer at the market included: Tomato tasting, cider pressing, Authors Fest, and musicians (John Gailmore, Ned Houston, Don Houghton and many more.)

The market offered up fresh produce and products, local vegetables, cheese, eggs, pasture-raised meats and poultry, raw milk, maple syrup, medicinal mushrooms, baked goods, hand-made quilts and fabric art, skin-care products, cards, knitted goods, soaps, jams/jellies, flowers, specialty products and crafts. The CFM will be hiring a Site Coordinator and Assistant for the 2019 season. The market is always seeking new vendors. Check the website: craftsburyfarmersmarket.com.

Village Improvement Society Financial Report for 2018

Beginning Balance	\$ 4,194.42
Receipts:	
Community Donations	\$ 1,350.00
Events [concert donations]	\$ 1,622.04
Town Contribution	<u>\$ 1,500.00</u>
Total Income	<u>\$ 4,472.04</u>
Total Funds Available	\$ 8,666.46
Expenses	
Hardwick Electric – Bandstand	\$ 93.54
Lawn Maintenance	\$ 1,245.00
Event Costs [concerts]	\$ 1,900.00
Misc. [stamps & envelopes]	\$ 70.00
General Fence Repairs	\$ <u>414.80</u>
<u>Total Expenses</u>	<u>\$ 3,723.34</u>
Ending Balance	\$ 4,943.12

The weather was cooperative and we were able to host our three concerts out on the Common this summer. The Craftsbury Vibrations, Radio Rangers, and Starline Rhythm Boys each had the crowd singing along, clapping their hands, and dancing. Your generous donations covered 85% of the cost. We hope you will be able to join us for the 2019 concerts.

With the help of many wonderful volunteers we were able to scrape and paint the east and north sides of the fence. A special thank you goes to Sterling College and also to Craftsbury Academy students [who once again donated lots of hours during their community service day]. Some volunteers chose to weed and clean out the flower beds near the event sign [which looked beautiful all summer]. Thanks to everyone for volunteering. Your generous help again this year is greatly appreciated. We look forward to seeing you in the spring for our annual work bee.

We sponsored the 4th annual kickball tournament this year. We had fewer participants but all of our energetic teams had loads of fun. We hope you will be able to join us in 2019 for our 5th annual event.

Your 2018 appropriation helped pay for mowing [\$1,245], and for part of the general maintenance of the fence [\$255]. We hope you will support our request for \$1,500 on Town Meeting day 2019.

The Village Improvement Society is a non-profit organization and your donations are always welcome. Any donations should be sent to: Craftsbury Village Improvement Society, c/o Carolyn Ryan, P.O. Box 24, Craftsbury, VT 05826.

Harry Miller, President	Carolyn Ryan, Treasurer
John Brodhead, Vice President	Annie Rowell, Secretary

Craftsbury Historical Society

In 2018, we slowed down somewhat. There are any number of reasons for that having happened, not the least of which is the fact that those of us on the Board of Trustees are slowly becoming 'historical' ourselves. That, in combination with the exigencies of time and circumstance, meant that we were able to put on one program, in June, entitled "The Story of Sterling", which attracted about 35 attendees who listened to Ted Bermingham, Steve Wright, Dave Linck, Ned Houston and Ross Morgan recount their experiences working at the school in the 'early days', as Sterling was finding its path to the four-year institution it is today.

Due mainly to the enthusiastic efforts of Nancy Frohwein, we maintained our schedule of being open Wednesdays and Saturdays, 10 - 12, from May through October. My informal impression of those who visited is that they were mainly from away, i.e. not from Craftsbury.

Visitors to the library on the Common may have noticed a new, small display case at the end of a row of book shelves. This is the result of a conversation that Librarian Susan O'Connell and I had during the summer about exploring ways to increase the visibility of the Historical Society's collection to the community at large. The display case will soon be showing photos, maps, or other articles related to Crafts-bury's history, on a rotating basis, perhaps from month to month. A big Historical Society 'thank you' goes to Susan for taking the initiative in acquiring the display case; we're looking forward to seeing if displaying artifacts will indeed increase interest in, and foot traffic to, the museum when it's open.

As mentioned above, those of us who are involved with the Historical Society have been doing it for a good long time, and we're in sore need of new vigor, new ideas, new energy, and new commitments to the endeavor of documenting, preserving, and celebrating our town's history. One younger person has recently expressed an interest in joining the Board - for which I, for one, am very grateful - and it would be terrific if there were others in the community who might find it rewarding to step up and be an active part of keeping the Society going. Feel free to contact me with any questions.

If you're on Facebook, I'll invite you to visit the Craftsbury Historical Society page, which actually does attract a good deal of attention from 'outside' folks who are interested in our history. The abovementioned 'Story of Sterling' event was filmed by Hardwick Community TV, and can be found online at <u>http://hctv.us/2018/06/the-story-of-sterling</u>. And there are still nine videos of past Historical Society events online on YouTube; simply go to YouTube, and do a search for 'Craftsbury Historical Society'.

We take no operating funds from the Town; we depend on donations and memberships to keep the doors open every summer. Individual memberships remain at \$10, with family memberships at \$15. Checks may be sent c/o Nancy Frohwein, Treasurer, PO Box 76, Craftsbury Common, VT 05827.

Don Houghton, President.





Craftsbury Public Library

Working together, libraries can offer more to patrons than we can alone. In 2018, the Craftsbury Public Library strengthened collaborations and established new ones. Last year we began sharing the library catalog with the Albany Library, which offers several benefits. Anyone with a library card in Craftsbury can now use the Albany Library as well. Quite often, a book that is not available in Craftsbury is on the shelf in Albany, and library patrons can collect the book without having to wait.

New for 2019 is the downloadable audio and ebook lending service. ListenUp Vermont is a statewide consortium of libraries that provide electronic lending services to member libraries.

The Albany Library is joining ListenUp Vermont, and Craftsbury library users can access this service through our library collaboration. Contact Kristin at the Albany Library to get setup with a ListenUp Vermont account.

Last fall the library was able to join a courier service that delivers interlibrary loan books to our library from around the state at a greatly reduced cost. Initially, Craftsbury was too remote to be included, but by joining forces with other Craftsbury and Albany libraries, we were eligible to join the courier. For our readers, this

means access to interlibrary loans at a very low cost, so we can easily offer this service to anyone who wants a book. For taxpayers, it means that even with increased interlibrary loan demand, costs have plummeted. We can now order almost any book available in a Vermont library and have it delivered a week or two later.

In addition to statewide access to interlibrary loan and electronic lending, our own library collection remains strong. With over 15,000 books, 2,000 videos, and 500 audio books we have something to grab anyone's attention. We also offer computers, computer help, wifi, printing, copying, scanning, laminating, and faxing service. We have meeting space for community organizations, co-working space for telecommuters and self-employed residents. If there is something you would like to see the library offer or add, don't hesitate to contact one of the librarians. We are always open to new ideas!

Susan O'Connell, Library Director

P.O. Box 74, 12 Church Lane, Craftsbury Common, VT 05827 (802) 586-9683 <u>craftsburylibrary@gmail.com</u> www.craftsburypubliclibrary.org Subscribe to our email newsletter at our website or by giving your email address to a librarian.

Library Hours Sunday 11am-1pm Monday 2pm-5pm Tuesday 10am-8pm Wednesday 10am-1pm Thursday 2pm-5pm Friday 10am-8pm Saturday 10am-1pm




Craftsbury Public Library







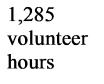


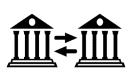
19,008

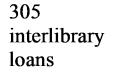
circulated

items









"Talk of the Porch" met to discuss New Yorker short fiction.

Youngsters learned about science from stories and experiments.

We expanded our fundraising efforts with a trip to Ireland.

The library is now open 7 days a week.

Library initiatives in 2018.

The playground was replaced with a new structure.

Children's books with diverse characters were added.

Readers can enjoy a sunlight lamp during our long winters.

CRAFTSBURY PUBLIC LIBRARY FINANCIAL REPORT 2018						
Year Ended December 31st		2016		2017	2	2018
Opening Balance	\$	513.55	\$	625.67		\$1,947.19
Receipts						
Fund Raisers:						
Plant sale	\$	2,628.00	\$	2,530.00	\$	2,594.00
Book Sales	\$	5,745.20	\$	5,270.00	\$	4,940.00
Antiques & Uniques	\$	435.00	\$	322.50	\$	457.50
Memorials and Other Fundraiser Events	ዮ	1 500 07	ዮ	1 210 00	¢	E 070 01
Yard Sale/Barn Dance	\$ \$	1,533.37 995.00	\$ \$	1,210.00	\$ \$	5,278.81
Interest (Merchants Bank)	э \$	12.35	э \$	5,285.55 7.37	э \$	4,081.15 7.17
Transfer Investment Acct.	Գ Տ	20,000.00	ф \$	20,000.00	э \$	20,000.00
Donations	Գ Տ	11,853.85	ф \$	20,000.00	э \$	20,000.00
Grants	φ \$	14,112.40	Ψ \$	18,047.03	φ \$	18,598.00
Town Of Craftsbury	φ \$	31,000.00	Ψ \$	39,000.00	φ \$	39,000.00
Miscellaneous	φ \$	1,224.23	Ψ \$	1,353.74	φ \$	1,893.26
Wiscellaneous	Ψ	1,224.23	ψ	1,555.74	Ψ	1,095.20
Total Receipts	\$	89,539.40	\$	108,061.58	-	13,064.74
Opening Balance & Receipts	\$	90,052.95	\$	108,687.25	\$1	115,011.93
Disbursements						
Books & Videos	\$	9,606.70	\$	12,200.00	\$	10,915.15
Electronic Resources/	\$	-	\$	3,442.34	\$	813.50
Propane-Heat	\$	1,521.00	\$	2,328.75	\$	2,238.08
Electric	\$	1,465.91	\$	1,474.99	\$	1,469.36
Telephone	\$	511.43	\$	451.41	\$	532.35
Insurance	\$	2,545.00	\$	2,883.00	\$	2,525.09
Programs & Museum passes	\$	1,218.80	\$	479.00	\$	1,055.12
Postage	\$		\$	1,336.31	\$	1,716.93
Salaries	\$		\$	52,267.32	\$	53,144.31
Payroll Taxes & FICA	\$	9,531.78	\$	16,732.13	\$	17,214.15
Conference & Travel		2,460.71		2,059.20	\$	2,020.63
Internet & Computers		2,748.26		1,659.22	\$	486.49
Equipment	\$	128.07	\$	408.23	\$	5,747.57
Supplies	\$	2,595.70	•	2,440.40	\$	1,906.53
Accountant & Bookkeeper		1,100.00		1,200.00	\$	1,340.00
Maintenance		2,312.63		2,028.61	\$	2,580.53
Replenish Endowment		2,000.00		2,000.00	\$	5,000.00
Misc.		1,098.91	\$	1,349.15	\$	2,240.74
					·	
Total Disbursements	\$	•		106,740.06	\$^	12,946.53
Closing Balance		\$625.67	\$	1,947.19		\$2,065.40



Craftsbury Community Care Center is a non-profit Level III Residential Care Facility for seniors. The 4C's has been offering a safe and friendly home in which to reside for members of our surrounding communities since 1995. We offer a home like residence that promotes independence, safety, quality of care, wellness and fitness.

In 2016 we had the privilege of serving twenty nine residents and employing 33. We continue to offer a variety of services to assist in enhancing the daily lives of our residents. In 2016 we continued to offer numerous activities such as; trips to local farms/blueberry patches/flower gardens, picnics at the lakes, art shows, visits from Craftsbury youth programs, visits from many types of animals, history and nature lessons, card making, many local musicians singing, ballet performances, Circus Smirkus, piano playing, and Bone Builders just to name a few.

We continue involvement with our surrounding communities by hosting events, working with our many wonderful volunteers, providing meals to homebound seniors, and supporting local vendors whenever possible.

One of the hallmarks of the 4C's is affordability. Every resident receives the same types of services regardless of the payment source and we have a number of rooms available for individuals with low to moderate income. Medicaid reimbursement is much less than the actual cost of services therefor the contribution of the Town of Craftsbury, joined with significant fundraising by the Board of Directors, makes it possible for us to continue to provide excellent services in a well-cared for facility. This also allowed us to enhance our access to the building by having cement sidewalks and entrances replace the existing ground cover.

The Craftsbury Community Care Center wishes to thank the Town of Craftsbury for the generous support offered to assist in keeping our facility an affordable home-like residence. The ongoing community support and involvement is greatly appreciated.

Please come and visit or visit us at <u>www.craftsburycommunitycarecenter.org</u>.

Kimberly Roberge, Executive Director

Sterling College

Sterling College and Craftsbury enjoy an uncommonly close relationship. In particular, the College is fortunate to have an association and growing partnership with the Craftsbury Schools. In the past year, we have expanded our relationship to include an exciting academic initiative involving the Craftsbury Academy Woodlot, the development of dual enrollment courses and, of course, the renovation of the former "industrial arts building," which became part of Sterling's "campus" just last year.

The reason for quote marks around campus is that we view Sterling's place in this community as being more than the collection of buildings and pathways that compose, what most collegiate institutions think of, as their place in the community. The addition of a historic marker in front of Mager Hall is an indication of our pride in our place in this community and the lack of signage and other campus trappings is an indication of our wish to blend seamlessly into the place we call home. A guest speaker recently shared with me that he drove by the College without seeing the campus. That is exactly what we are going for.

Sterling's sense of belonging in Craftsbury is, of course, about more than the architectural vernacular and historic street fronts. It is a living relationship. Every year we point out that we pay taxes because we believe it is right that the College should make such a commitment to the community. This year, our tax bill amounts to \$46,577, while our operational expenses, other than financial aid, were just over \$3 million. We have a big impact on the local economy along with the Craftsbury Schools and other local businesses, we add much to the attractiveness of living in the area. As Sterling has grown, the number of children of our employees who are enrolled in the local schools has also increased.

Many of you will have read about the challenges small colleges are facing in New England. In particular, rural liberal arts colleges in Vermont seem to be fairing rather poorly. Sterling, by contrast, while small and not without its challenges, is thriving. In the last five years, the College has achieved historic levels of philanthropic support and launched initiatives that enrich our relationship with the local area, including continuing education courses through the School of the New American Farmstead. Very soon we will also make a formal announcement about the establishment of a community wellness and fitness center.

Sterling College inspires lifelong environmental stewardship through experiential liberal arts education that prepares students to become knowledgeable, skilled, and responsible leaders in the communities in which they live. This year *Washington Monthly* rated Sterling the #13 liberal arts college in the nation. This ranking places Sterling among an elite group of colleges. We are the only liberal arts college in Vermont and the only environmental college in the top 20. The College has long been nationally recognized for its leadership as an inclusive and environmentally focused institution. We hope that our mission and the accolades that our work inspires are reason for pride beyond our "campus" and that each and every resident of the Town of Craftsbury feels connected to the work of our alumni, faculty, and students.

Sincerely,

Matthew Derr, President



WonderArts Appropriation 2019 - Scholarship Fund

Thank you Craftsbury residents for continuing to support our programs, activities, and projects! Town support for WonderArts makes a big difference for many of our communities children and families. For the past few years, the town of Craftsbury has specifically supported our scholarship fund to help Craftsbury families attend summer camps and classes at little to no cost. For 2019, WonderArts is asking the Town of Craftsbury to continue to support our scholarship initiative by appropriating \$1,500 for Craftsbury families. The scholarship fund brings together diverse funders to provide children and families with equitable access to enriching programs, for ages 3 to 12, throughout the summer. This coming year, we will be offering extensive and fun programming around nature education, survival skills, recreation, the arts, cooking, and more!

The Town of Craftsbury appropriation for scholarships is available for any child up to the age of 18, in the town of Craftsbury. Full and partial scholarships are available for classes and camps. Please visit our website for additional information including program offerings, events, information about the organization, and additional ways to support WonderArts.

Visit www.WonderArtsVT.org and/or 'like' us on Facebook!

Our Impact by the Numbers

2018

764 unique individuals (adults) in programs
545 unique individuals (children) in after school
classes, summer camps & in school
57% of Children Received Scholarships
for Camps & Classes

2017

550 unique individuals (adults) in programs
414 unique individuals (children) in after school
classes, summer camps & in school
52% of Children Received Scholarships
for Camps & Classes

Continuous Offerings in Craftsbury

After School Classes! A K- 6 after-school programs taught through the REACH program



In School Arts Hands-on programs focused on the arts and creativity at Craftsbury Academy. This year's programs include acting with Peter Gould, Lanterns with Gowri Savoor, and Mural Painting with Tara Goreau. Supported in part by the Canaday Family Foundation

Get Up & Move! Preschool Dance/Movement Class at Craftsbury, Four Seasons of Early Learning, and Saplings. Supported in part by The Promise Community Fund.

Adult & Senior Classes Classes are held at the Town Hall and 4 C's! Check out our website for classes and workshops!

321 Community Greenspace Located at the entrance of Craftsbury Village the Greenspace is open to all and encourages community members to explore and play in the outdoors! Come check it out!



2018 Town of Craftsbury Annual Report



In January 2018, the Craftsbury Mental Health Resources Group convened for the first time. In the wake of the death of Wesly Warren, his death by suicide, several concerned citizens of Craftsbury gathered to figure out how to help people better access the mental health resources available, how to address the growing concern of inadequate mental heath resources, and how to reduce and eliminate the stigma related to mental illness.

ce that first meeting, the group has met monthly. Here's a list of our activity in 2018:

Provided a resource table at Town Meeting in 2018

Developed a website: www.nevtsuicide.com

Approved the mission statement in June, 2018

Sponsored a Youth Mental Health First Aid training in April, with 15-20 participants

In July we sponsored "Talk Saves Lives" – a suicide prevention discussion – with 15 participants

Participated in the September 8th "Out of Darkness Walk" in Newport, sponsored by the American Foundation for Suicide Prevention

Organized a group of Navigators to companion with people as they walk through the mental health system Compiled and distributed a booklet of Mental Health Resources in Northern Vermont

Encouraged the Craftsbury Public Library to have a section of Mental Health resources

Continually learned about the State Mental Health system

Mission Statement

The Craftsbury Mental Health Resource Group seeks to

- Provide hope for persons and families struggling with mental health issues
- Increase access to mental health resources
- Increase support for those navigating mental health resources
- Decrease the stigma surrounding mental health issues in our community.

We will do this by

- Providing information on mental health issues and resources to the Craftsbury community
- Recruiting and training local folks to be companions of support for those who seek help through the mental health system, helping to navigate through that system
- Seeing opportunities for and speaking openly about mental illness and mental well-being
- Advocating for improvement of mental health resources in our community and our state
- Encouraging others toward this same mission in other parts of the Northeast Kingdom, and all of Vermont.

Approved June 18, 2018

Agencies Requesting Town Funds

Organization	Contact Information	2018 Paid	2019 Request
American Red Cross	Redcross.org/nhvt 800-660-9130	\$500.00	\$500.00
AWARE	Awarevt.org 802-472-6463	\$1,000.00	\$1,000.00
BSA Troop 827	Scoutmaster 802-586-9900	\$1,000.00	\$1,000.00
Green Mountain Farm to School	programs@gmfts.org	\$450.00	\$450.00
Greensboro Nursing Home	gnh@plainfield.bypass.com 802-533-7051	\$2,500.00	\$2,500.00
Hardwick Area Food Pantry	802-472-5940	\$500.00	\$500.00
Hardwick Rescue Squad	802-472-5936 Non emergency 472-6343	\$7,001.00	\$7,001.00
Lamoille Family Center	lamoillefamilycenter.org 802-888-5229	\$250.00	\$250.00
North Country Animal league	adopt@ncal.com 802-888-5065	\$500.00	\$500.00
NE Kingdom Council on Aging	nevaaa.org 802-748-5182	\$650.00	\$650.00
NE Kingdom Human Services	nkhs.org 800-696-4979	\$1,266.00	\$1,266.00
NE Kingdom Learning Service Adult Basic Ed	neklsvt.org 802-334-6532	\$250.00	\$250.00
NE VT Development Association	nvda.net 802-748-5181	\$905.00	\$905.00
Old Stone House Museum	802-754-2022	\$600.00	\$650.00
Orleans County Citizen Advocacy	occavt.org 802-525-1133	\$800.00	\$800.00
Orleans County Court Diversion	802-334-8224	\$300.00	\$300.00
Orleans/Essex VNA & Hospice Inc	Orleansessexvna.org 802-334-5213	\$4,200.00	\$4,200.00
Pope Memorial Frontier Animal Shelter	frontieranimalsociety,com 802-754-2228	\$500.00	\$500.00
Rural Community	802-748-8170	\$600.00	\$600.00
VT Assn for the Blind & Visually Impaired	vabvi.org	\$500.00	\$500.00

Agencies Requesting Town Funds Continued					
<u>Organization</u>	Contact Information	<u>2018 Paid</u>	2019 Request		
VT Center for Independent Living	vcil.org 800-639-1522	\$140.00	\$140.00		
VT Rural Fire Protection Task Force	vacd.org 802-828-4582	\$100.00	\$100.00		
Wonder Arts	WonderArtsVT.org 802-533-937	<u>\$1,500.00</u>	<u>\$1,500.00</u>		
	Totals	\$27,012.00	\$26,062.00		

Town Agencies Requesting Funds				
	2018 Paid	2019 Requested		
Craftsbury Public Library	\$39,000.00	\$40,000.00		
Craftsbury Community Care Center	<u>\$12,000.00</u>	<u>\$12,000.00</u>		
Totals	\$51,000.00	\$52,000.00		

Town Committees Requesting Funds				
	<u>2018 Paid</u>	2019 Requested		
Block Party Fund	\$1,000.00	\$1,000.00		
Craftsbury Town Cemeteries	\$3,200.00	\$3,200.00		
Memorial Committee	\$500.00	\$500.00		
Recreational Committee	\$1,000.00	\$1,500.00		
Village Improvement Society	<u>\$1,500.00</u>	<u>\$1,500.00</u>		
Totals	\$7,200.00	\$7,700.00		

Land Transfers Recorded 2018

<u>Seller</u>	<u>Buyer</u>	Rec. Date	Acres	Purchased	<u>Paid</u>	Location
Roozen	Schabner	1/30/18	30	Land	\$25,000.00	Vt. Route 14
Stoddard	Pierce	2/1/18	33.2	land	\$52,370.00	Morey Hill Rd.
Turmel	Prentice	2/28/18	0.05	Land	\$500.00	100 King Farm Rd.
Walton	Baldwin	3/9/18	0.5	Land/dwelling	\$295,000.00	41 Common Loop Rd.
Casa Mia Gallery	Reynolds	3/20/18	1.8	Land/dwelling	\$240,000.00	26 S. Albany Rd.
Moffatt	Denton	3/21/18	5	Land	\$37,000.00	VT Route 14
MTGLQ Investor	Doherty	3/22/18	.75	Land/dwelling	\$69,825.00	335 Vt. Route 14
Francis&Baldwin	Johnstone	4/20/18	8.27	Land/dwelling	\$475,000.00	911 Lost Nation Rd.
Wingeseifen	Rich	5/25/18	1	Land/dwelling	\$175,000.00	216 S. Craftsbury Rd.
Kassar	Masse	5/31/18	12	Land	\$33,000.00	0 Eden Mtn. Rd.
Stebbins	Lorch & Dibiase	6/4/18	50	Land/dwelling	\$285,000.00	1307 Guy Lot Rd.
Mayhew	Nutter	6/15/18	3.04	Land/dwelling	\$150,000.00	136 Glenn Anderson Loop
Wilkinson	Adams & Robert	6/2/18	.35	Land/dwelling	\$160,000.00	12 S. Craftsbury Rd.
Sanville	Salvo	6/28/18	22	Land	\$34,000.00	Coburn Hill
Jones	Szalewics	7/2/18	3	Land/dwelling	\$65,000.00	645 Morey Hill Rd.
Federal National	Sweeney	7/6/18	10	Land/dwelling	\$122,000.00	26 Griggs Rd.
Williams	Fox	7/9/18	.86	Land	\$3,000.00	S. Craftsbury Rd.
Fountain	Smith	7/13/18	10.9	Land/dwelling	\$240,000.00	227 Town Line Rd.
Strong Estate	Petterson	7/16/18	2	Land	\$132,000.00	Mill Village Rd.
Sweterlitsch	Dutton/Strong	8/1/18	.5	Land/dwelling	\$159,000.00	189 Creek Rd.
Goodridge	Tabon/Richardson	8/7/18	.01	Land/dwelling	\$250,000.00	496 S. Craftsbury R.d
Sarris	Lang	8/15/18	10	Land/dwelling	\$556,000.00	574 Ketchum Hill Rd.
Pensco Trust	Solomon Trust	8/23/18	.83	Land	\$84,766.48	419 Lake Rd.
Stoddard	Johnson	8/23/18	29.89	Land	\$59,960.00	east side of Morey Hill
Wagner	Sweterlitsch	8/23/18	.50	Land	\$62,000.00	598 Little Hosmer
Hagler	Solomon Trust	8/24/18	3.99	Land/dwelling	\$300,233.52	418 Lake Rd.
Gibson	Burruss & Schulz	8/29/18	2.3	Land/dwelling	\$340,000.00	468 Mill Village Rd.
Twiss & Dickovick	Bolduc	8/30/18	2.71	Land/dwelling	\$350,000.00	80 Mtn. Hill Rd.
Bailey & Audet	Kohlun	8/30/18	88.65	Land	\$108,000.00	Twin Bridges Rd.
Strong	Bower	8/31/18	1.9	Land	\$100.000.00	Mill Village Rd. 49 Glen Anderson
Cookson	Stout	9/17/18	16	Land/dwelling	\$145,000.00	
Dallmeyer & Carter	Dallmeyer	9/28/18	15	Land/dwelling	\$8,500.00	2661 Hatch Brook Rd.
Crowley	Frey	10/15/18	13.4	Ŭ		33 Haps Drive
Grondin et. Al.	Keppel	10/22/18	3.6	Land/dwelling		2952 N. Craftsbury

Marriages Recorded in Craftsbury in 2018

Date	Names	Hometown
1/30/18	Rohit Mathai Fenn Hannah James Bowen	Craftsbury, VT Craftsbury, VT
2/17/18	Jane Peterson Marlin Paul Otto Gruhler	Craftsbury, VT Craftsbury, VT
2/28/18	Matthew Aaron Josiah Meyer Denee 'Rae Ann Jones	Sunbury, PA Craftsbury Common, VT
5/18/18	Lucas Cunningham Schultz Ellen Rebecca McDevitt	Craftsbury, VT Craftsbury, VT
6/16/18	Joann Avis Waterhouse Levi Herschel Chase	Hardwick, VT Hardwick, VT
9/25/18	Adi Berman Oren Ingber	Modi'in, Israel Modi'in, Israel
11/2/18	Chelsea Lousie Paton Steven Michael Nutter	Craftsbury, VT Craftsbury, VT
12/20/18	James Kelly Brochu Julie Devlin Brochu	Craftsbury, VT Craftsbury, VT

Births Recorded in Craftsbury in 2018

Date	Name	Parents	Place of Birth
2/10/18	Abigail Jane Lavin League	Katherine Lavin William League	Residence
3/17/18	Lucas James Contos	Jennifer Marie O'Donnell Nicholas Paul Contos	UVM Medical Center
4/17/18	Calven Ronald Ciecierski	Molly Patricia Ciecierski Marc Gerard Ciecierski	Copley Hospital
7/1/18	Tucker William Small	Tracy Ann Small Devin Reed Small	Copley Hospital
7/25/18	Matteo Don Hunt	Heidi Joi Eames Mitchell Jay Hunt	UVM Medical Center
8/31/18	Annalee Eileen Washer	Tracy Joyce Washer Jeremy Bert Washer	UVM Medical Center
9/29/18	Ember Rose Demeritt	Cori Jean Demeritt Everett Harry Demeritt	Copley Hospital
12/3/18	Katana Maat Mallen	Shelley Anne Stevenson Michael John Mallen	UVM Medical Center

Deaths Recorded in Craftsbury in 2018

Date	Name	Age	Place of Death	Place of Burial
1/16/18	Eugene Roger Atwood	85	North Country Hospital	Green Mountain Crematory
1/17/18	Angela M. West	96	Craftsbury Comm. Care Center	Green Mountain Crematory
2/7/18	Alberta Blaise Goodrich	74	Residence	Mount Pleasant Crematory
5/26/18	Raymond Howard Godin	49	UVM Medical Center	Green Mountain Crematory
4/16/18	John A. Swainbank	75	The Villages Regional Hospital	Southeastern Crematory
7/2/18	Thomas Elliott Wells	75	Residence	Mount Pleasant Crematory
7/9/18	Marjorie Truesdell	80	UVM Medical Center	Green Mountain Crematory
7/23/18	Nancy Hartman Kent	84	Residence	Gregory Cremation
7/24/18	Phillip James Isaacson	77	VNA Respite House	Adirondack-Burlington Cremation Service
7/30/18	Russell Mason Spring Jr.	92	The Manor	Green Mountain Crematory
8/2/18	Joan D. Fuller	89	East View	Green Mountain Crematory
8/19/18	Audrey A. Wilson	79	The Manor	Mount Pleasant Crematory
8/20/18	Cleo F. Roberts	87	Greensboro Nursing Home	East Craftsbury Cemetery
9/1/18	Michael W. Secore	49	VNA Respite House	Gregory Cremation
9/30/18	Helen L. Renaud	87	Craftsbury Comm. Care Center	Green Mountain Crematory
10/7/18	Louise Rosemarie Davis	71	Residence	Craftsbury Village Cemetery
10/17/18	Jeannette B. Anderson	87	Residence	Mount Pleasant Crematory
10/24/18	Jane C. Greaves	89	Greensboro Nursing Home	Green Mountain Crematory
11/05/18	Walter C. Gutzmann, Jr.	77	Residence	Craftsbury Village Cemetery



Craftsbury Town School District

2019 Annual School District Meeting Materials

2017 – 2018 School Report 2018 Financial Report (July 1, 2017 – June 30, 2018) 2020 Proposed Budget (July 1, 2019 – June 30, 2020) March 5, 2019 1:00 PM Annual School District Meeting Craftsbury Academy Gymnasium

Administration

Principal Merri Greenia Superintendent Joanne LeBlanc

School Board

Harry Miller , Chair Mary Lou Rylands-Isaacson, Vice Chair Jen Schoen, Clerk Anne Morse Kasey Allen

WARNING CRAFTSBURY TOWN SCHOOL DISTRICT ANNUAL SCHOOL DISTRICT MEETING March 5, 2019

The legal voters of the Craftsbury Town School District are hereby notified and warned to meet at the Craftsbury Academy Gymnasium on Tuesday, the 5th day of March, 2019 at 1:00 P.M. to act on the following articles:

Article 1: To elect the following officers for:

- . School District Meeting Moderator
- School District Treasurer
- School District Clerk

Article 2: To elect the following school district officers for the ensuing year:

- School Board Director for a term of three years.
- School Board Director for a term of two years. •
- School Board Director for a term of two years remaining on a three year term. •

Article 3: To see if the voters of the school district will authorize the following salaries to be paid for the officers and directors of the school district:

School Board Chair	\$ 000.00/ yr	District Treasurer	\$ 4997.50/ yr
School Board Member	\$ 000.00/ yr		
		District Clerk	\$ 000.00 / yr

Article 4: Shall the voters of the school district approve the school board to expend \$3,949,683.00, which is the amount the school board has determined to be necessary for the ensuing fiscal year? It is estimated that this proposed budget, if approved, will result in education spending of \$18,309.43 per equalized pupil. This projected spending per equalized pupil is 6.88% higher than spending for the current year.

Article 5: To see if the voters of the school district will authorize the school board to borrow money in anticipation of state revenues.

Article 6: To transact any other business that may legally come before the meeting.

Dated at Craftsbury, Vermont this 8th day of January, 2019

Craftsbury Town School District Directors

Attest: Witte Brocen District Cherk

I hereby certify that the Warning for the School was recieved on January 18, AD. 2019. Attest: Grette Brown

Craftsbury, VT

Page 62

Town & School Report 2018



2017-2018 School Board Report

2019 marks our 190th year of continually operating Craftsbury Schools. If you google "oldest schools in America", Craftsbury Academy ranks 19th oldest continually operating high school in America!

There are many milestones that have occurred over those 190 years, and 2018 will be one to remember. After many years of talk in the Vt. Legislature, Act 46 has finally been enacted. Craftsbury Schools has been designated a stand alone school district. We are still a member of the OSSU as before, but we will not be forced to merge with another district; at least for the time being.

There is a lawsuit that has been filed on behalf of some of the schools forced to merge in the state. In our district, Greensboro, Woodbury, Hardwick, and Stannard PK-6 schools are being forced to merge. The Craftsbury School Board did sign on to the lawsuit in solidarity with those member towns. It should be an interesting year in the OSSU.

Our collaborations with Sterling College and the Craftsbury Outdoor Center continue to flourish. We feel these newer endeavors gave us a more unique status and may have helped in the state granting us stand alone status.

We have had three community meetings to explore a new elementary school. There may be an opportunity to include some level of child care; something innovative and desirable for young working families today.

Budget time is upon us. Health care premiums are up twelve percent. Preliminary budget numbers reflect those kinds of issues. We are trying to always keep our budget below the penalty threshold.

Currently, we have 194 students enrolled, 42 of which are tuition paying. Eight students are participating in COSA with five in the high school and three in the middle school. Also, three have taken courses in classes at Sterling College this past year.

We want to acknowledge our gratitude to the community for its continued support.

Harry Miller, Craftsbury School Board Chair



Craftsbury Schools Merri Greenia, Principal 1422 North Craftsbury Road Craftsbury Commons VT, 05827 mgreenia@ossu.org (802) 586-2541 http://www.craftsbury.ossu.org/

2017 - 2018 School Report

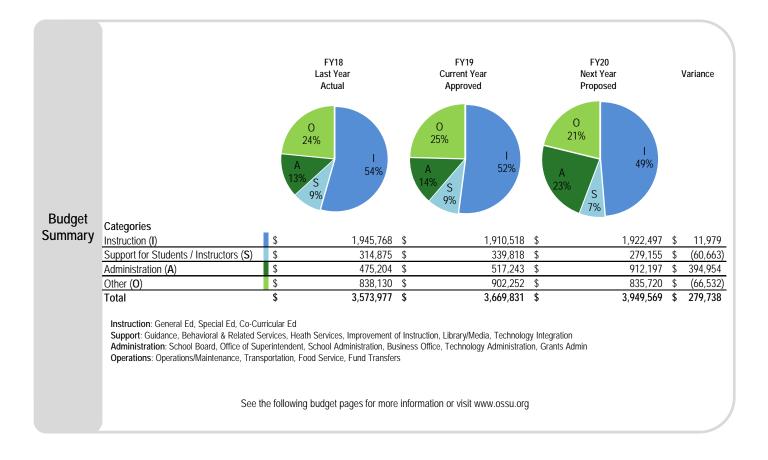
Vision & Mission	The vision of Craftsbury Schools is the development of a positive learning community that fosters innovation and creative thinking through shared interests in global sustainability. The mission of Craftsbury Schools is to foster academic excellence through rigorous standards within innovative curricula. The faculty of Craftsbury Schools will lead students in developing and mastering intellectual skills, including creative and critical thinking. This will develop a student body that is ethically, internationally, and academically focused.
Principal's Message	At a recent national school safety and security conference, I heard the same message from a variety of speakers: the safest schools hold high expectations for student engagement and academic achievement, and they build strong relationships among students, staff, and community. Craftsbury's U.S. News and World Report ranking as the 5th best high school in Vermont in 2018 speaks to our high academic standards. Even as the school excels academically, the staff is working very hard to build strong relationships with students through lessons in CARES and the Changing Perspectives program. The Search Institute is an organization that studies ways to improve the resilience of young people. Their research shows that belonging to a supportive community is the number one protective factor for kids, and the number one way to create a supportive community is random, spontaneous, positive interactions. I see positive community support for young people at a wide variety of school and town events. Thank you all for providing a caring and supportive community for Craftsbury students. At several Act 46 discussion meetings, many residents expressed a the desire to maintain Craftsbury's strong school and community connection, and in November the Vermont State Board of Education voted to allow Craftsbury Schools to remain as a stand alone school district. The staff and I are grateful for the hard work that the Craftsbury School Board, Superintendent LeBlanc, and the central office team did to create the alternative structure plan. The stress of a possible merger is gone, and we can focus all of our energy on making Craftsbury Schools the best they can be.
Recent Successes	 The U.S. News and World Report annual poll of high school quality ranked Craftsbury Academy number five in Vermont. The ranking is based on state tests, graduation rates, college admissions, and percent of students who take AP courses and pass AP tests. The COSA program, a collaboration between the Craftsbury Outdoor Center and Craftsbury Academy, brought 5 new students to our campus. On the spring 2018 SBAC English and Language Arts exam, 92% of Craftsbury 7th grade students met or exceeded the standard as compared to 57% of students statewide. In grade 8, 82% of students met or exceeded the standard as compared to 57% of students statewide. The new Craftsbury drama program produced 3 shows, two one act plays and a spring musical. This co-curricular program has created a renewed excitement for the arts. We added world language classes for all students K-8. Craftsbury Schools implemented the CARES model and the Changing Perspectives curriculum to build social skills and a positive school climate. Craftsbury students participated in a Changing Perspectives program video.
Needs Assessment	 Math scores continued to be below ELA scores on state assessments. The staff identified the need for improved math programming and interventions. To support our math work, the staff identified the need to use diagnostic math assessments as a way to provide targeted math interventions. At EdCamp, the faculty identified the need to adopt consistent math and literacy programs and practices across the grades. The staff identified the need to expand implementation of the Changing Perspectives curriculum to build empathy skills among students. The staff identified the need to improve school safety procedures and training.



Craftsbury Schools Merri Greenia, Principal 1422 North Craftsbury Road Craftsbury Commons VT, 05827 mgreenia@ossu.org (802) 586-2541 http://www.craftsbury.ossu.org/

2017-2018 School Report

Plan to Achieve Goals	 The middle school faculty uses daily WIN (What I Need) time for mathematics. Students work in small groups in a variety of intervention and challenge classes. Craftsbury's one day per week math coach is developing learning scales to assess math instructional practices across the grades. The Changing Perspectives curriculum is available throughout the system, and teachers are planning to share lessons across the grades. Facilities Manager Ryan Bjerke is training staff and students in ALICE, a school safety preparedness protocol. Through a state grant, the school is also adding several features that will make buildings more secure. The elementary faculty has adopted research-based math and literacy programs.
-----------------------------	---



Get
InvolvedIf you would like to visit Craftsbury Schools or become a volunteer, please call the school office, 586-2541. To learn more,
visit our website, www.ossu.craftsbury.org



Student Data

Oct. 1 Student Counts	16-17	17-18	18-19*
Pre-Kindergarten	13	17-16	24
Kindergarten	13 11	18	24 12
1st Grade	11	8	12
2nd Grade	9	° 12	8
3rd Grade	9 10	7	° 12
4th Grade	10	9	7
5th Grade	9	9 10	10
6th Grade	9 10	8	10
K-6 Subtotal	70		74
7th Grade			
8th Grade	24 (15)	25 (13)	14 (4)
7-8 Subtotal	19 (8)	24 (14)	23 (11)
9th Grade	43 (23)	49 (27)	37 (15)
	16 (7)	17 (7)	21 (10)
10th Grade	15 (2)	24 (12)	20 (7)
11th Grade	20 (9)	14 (1)	18 (8)
12th Grade	21 (7)	15 (6)	9 (1)
9-12 Subtotal	72 (25)	70 (26)	68 (26)
K-12 Subtotal	185 (48)	191 (53)	179 (41)
Total	198	209	203
 () = Tuition Students included in grade level enrollment count 			* Unofficial Count
High School Choice	16-17	17-18	18-19*
Choice In	-		
9th Grade	1.00	-	-
10th Grade	1	2	2
11th Grade	-	1	2
12th Grade	3	1	1
Total	5	4	5
Choice Out			
9th Grade			1
10th Grade	4		0
	1		
11th Grade	I	1	0
11th Grade 12th Grade	Ι	1	-

K-12 Attendance	15-16	16-17	17-18
Attendance Rate	95%	95%	93%
Students with fewer than 10 absences per year	70%	69%	54%
Programs	16-17	17-18	18-19
Green Mountain TC	1	5	3
North Country TC	0	0	0
Early College	2	1	2
Junior/Seniors Taking AP Exams AP Exams with Passing Scores	67% 57%	56% 84%	55% 56%
5	57% 91%	84% 35%	56% 50%
Juniors Taking College Admissions Tests Seniors Taking College Admissions Tests	60%	52%	50%
Graduation Rate	100%	52% 95%	53% 93%
Graduation Rate Graduates Pursuing Higher Education	60%	77%	53%
PreK-12 Demographics	15-16	16-17	17-18
Gender (%F / % M)	44 / 56	44 / 56	45 / 55
Free/Reduced Lunch	49%	45%	41%
Individualized Education Plan	15%	14%	100/
	1570	1470	13%
504 Plan	10%	7%	8%

6%

4%

3%

3%

1%

6%

98%

4%

6%

4%

4%

1%

6%

95%

7%

5%

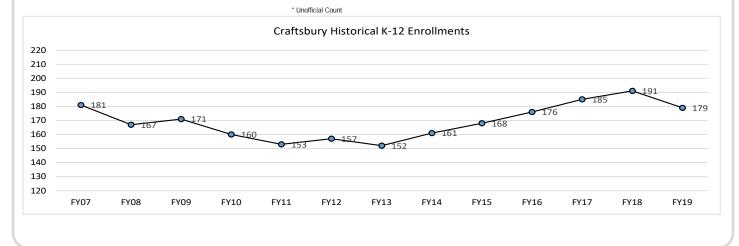
2%

4%

0%

5%

95%



Education Support Team

African American / Black

American Indian/Alaskan Native

Hispanic

Asian

White

Mutliple Races



Stud	ent	Data
วเน่น	ent	Dala

Staff Information	15-16	16-17	17-18	Activity	15-16	16-17	17-18
Average Experience (Yrs)	11.2	9	12.9	Grades K-6 Soccer	17	n/a	n/a
Professional Staff with Master's Degrees	59%	61%	65%	Grades 7-12 Soccer	58	51	28
Professional Staff FTE	18.3	18.5	26.5*	Grades 3-6 Basketball	24	6	12
* 17-18 includes OSSU-paid staff.				Grades 7-12 Basketball	44	43	25
				National Honor Society	16	18	14
School Climate	15-16	16-17	17-18	REACH!	65	46	41
Harassment Complaints	4	0	0	Ski Team	4	6	8
Bullying Complaints	0	0	0	Student Government	6	12	n/a
Weapons Violations	0	0	0	Student Activities	12	12	n/a
Substance / Tobacco Violations	0	0	0	Track and Field	16	11	4

Vermont State Assessments – Summary Data

SBAC Math Assessment

Grades 3-6 Math	2017-2018										
Reporting Groups:	Number of Students Tested	Percent of Students Tested	Exceeds Standard	Meets Standard	Near Standard	Substantially Below Standard	Proficient - School	Proficient - State			
Overall	33	100%	9%	33%	30%	27%	42%	46%			
Female	18	100%	0%	33%	44%	22%	33%	45%			
Male	15	100%	20%	33%	13%	33%	53%	47%			
FRL	17	100%	0%	24%	35%	41%	24%	31%			
Not-FRL	16	100%	19%	44%	25%	13%	63%	57%			
Students with Disabilities	5	100%	**	**	**	**	**	11%			
Limited English Proficient	**	**	**	**	**	**	**	27%			
Migrant	**	**	**	**	**	**	**	**			
White	29	100%	**	**	**	**	**	47%			
African American	**	**	**	**	**	**	**	28%			
Hispanic	**	**	**	**	**	**	**	40%			
Asian	**	**	**	**	**	**	**	54%			
Am. Indian/Native Alaskan	**	**	**	**	**	**	**	40%			
Pacific Islander	**	**	**	**	**	**	**	54%			
Two or more races	**	**	**	**	**	**	**	**			
	** Data no	t available,	or suppres	sed.							



Student Data

SBAC Math Continued:								
Grades 7,8,9 Math	2017-2018							
Reporting Groups:	Number of Students Tested	Percent of Students Tested	Exceeds Standard	Meets Standard	Near Standard	Substantially Below Standard	Proficient - School	Proficient - State
Overall	47	100%	19%	30%	32%	19%	49%	40%
Female	22	100%	18%	32%	36%	14%	50%	42%
Male	25	100%	20%	28%	28%	24%	48%	39%
FRL	21	100%	0%	33%	38%	29%	33%	24%
Not-FRL	26	100%	35%	27%	27%	12%	62%	49%
Students with Disabilities	6	100%	* *	**	**	**	**	5%
Limited English Proficient	**	* *	* *	**	**	**	**	9%
Migrant	**	**	* *	**	**	**	**	* *
White	46	100%	**	**	**	**	**	41%
African American	**	**	* *	**	**	**	**	21%
Hispanic	**	**	**	**	**	**	**	37%
Asian	**	**	**	**	**	**	**	51%
Am. Indian/Native Alaskan	**	**	**	**	**	**	**	31%
Pacific Islander	**	**	**	**	**	**	**	44%
Two or more races	**	**	**	**	**	**	**	**

** Data not available, or suppressed.

SBAC English Language Arts Assessment

Grades 3-6 ELA	3-6 ELA 2017-2018										
Reporting Groups:	Number of Students Tested	Percent of Students Tested	Exceeds Standard	Meets Standard	Near Standard	Substantially Below Standard	Proficient - School	Proficient - State			
Overall	33	100%	21%	33%	27%	18%	55%	53%			
Female	18	100%	17%	33%	39%	11%	50%	59%			
Male	15	100%	27%	33%	13%	27%	60%	48%			
FRL	17	100%	6%	24%	41%	29%	29%	37%			
Not-FRL	16	100%	38%	44%	13%	6%	81%	64%			
Students with Disabilities	5	100%	**	**	**	**	**	12%			
Limited English Proficient	**	**	**	**	**	**	**	29%			
Migrant	**	**	**	**	**	**	**	**			
White	29	100%	**	**	**	**	**	54%			
African American	**	**	**	**	**	**	**	38%			
Hispanic	**	**	**	**	**	**	**	53%			
Asian	**	**	**	**	**	**	**	60%			
Am. Indian/Native Alaskan	**	**	**	**	**	**	**	45%			
Pacific Islander	**	**	**	**	**	**	**	61%			
Two or more races	**	**	**	**	**	**	**	**			
	** Data no	ot available,	or suppres	sed.							



Student Data

Grades 7,8,9 ELA	2017-2018							
Reporting Groups:	Number of Students Tested	Percent of Students Tested	Exceeds Standard	Meets Standard	Near Standard	Substantially Below Standard	Proficient - School	Proficient - State
Overall	47	100%	36%	51%	11%	2%	87%	56%
Female	22	100%	41%	55%	5%	0%	95%	65%
Male	25	100%	32%	48%	16%	4%	80%	49%
FRL	21	100%	10%	71%	14%	5%	81%	39%
Not-FRL	26	100%	58%	35%	8%	0%	92%	66%
Students with Disabilities	6	100%	0%	33%	50%	17%	33%	11%
Limited English Proficient	**	**	**	**	**	**	* *	12%
Migrant	**	**	**	**	**	**	* *	**
White	46	100%	**	**	**	**	**	57%
African American	**	**	**	**	**	**	**	36%
Hispanic	**	**	**	**	**	**	**	54%
Asian	**	**	**	**	**	**	**	65%
Am. Indian/Native Alaskan	**	**	**	**	**	**	**	51%
Pacific Islander	**	**	**	**	**	**	**	63%
Two or more races	**	**	**	**	**	**	**	**

** Data not available, or suppressed.

SBAC Math - Grade Level Detail:

Grade 3 Math	2017-2018								2016-2017 SBAC Results							
Reporting Groups:	Number of Students Tested	Percent of Students Tested	Exceeds Standard	Meets Standard	Near Standard	Substantially Below Standard	Proficient - School	Proficient - State	Number of Students Tested	Percent of Students Tested	Exceeds Standard	Meets Standard	Near Standard	Substantially Below Standard	Proficient - School	Proficient State
Overall	6	100%	50%	17%	17%	17%	67%	52%	9	100%	0%	33%	33%	33%	33%	52%
Female	2	100%	**	**	**	**	**	52%	7	100%	0%	43%	29%	29%	43%	52%
Male	4	100%	**	**	**	**	**	52%	2	100%	**	**	**	**	**	53%
FRL	3	100%	**	**	**	**	**	37%	6	100%	0%	17%	33%	50%	17%	37%
Not-FRL	3	100%	**	**	**	**	**	64%	3	100%	**	**	**	**	**	65%
Students with Disabilities	1	100%	**	**	**	**	**	17%	2	100%	**	**	**	**	**	10%
Limited English Proficient	**	**	**	**	**	**	**	35%	**	**	**	**	**	**	**	38%
Migrant	**	**	**	**	**	**	**	**	**	**	**	**	**	**	**	**
White	5	100%	**	**	**	**	**	53%	9	100%	**	**	**	**	**	53%
African American	**	**	**	**	**	**	**	33%	**	**	**	**	**	**	**	41%
Hispanic	**	**	**	**	**	**	**	46%	**	**	**	**	**	**	**	45%
Asian	**	**	**	**	**	**	**	58%	**	**	**	**	**	**	**	54%
Am. Indian/Native Alaskan	**	**	**	**	**	**	**	52%	**	**	**	**	**	**	**	35%
Pacific Islander	**	**	**	**	**	**	**	53%	**	**	**	**	**	**	**	47%
Two or more races	**	**	**	**	**	**	**	**	**	**	**	**	**	**	**	**
	** Data no	t available,	or suppres	sed.				-	_						-	

Student Data – State Assessments

SBAC Math - Grade Level Detail (Continued)

Grade 4 Math	2017-2018								2016-2017	SBAC Resu	lts					
	Number of	Doroont of							Number of	Percent of						
	Students	Students	Exceeds	Meets	Near	Substantially Below	Proficient -		Students	Students	Exceeds	Meets	Near	Substantially Below	Proficient -	Proficient -
Reporting Groups:	Tested	Tested	Standard	Standard	Standard	Standard	School	State	Tested	Tested	Standard	Standard	Standard	Standard	School	State
Overall	9	100%	0%	33%	44%	22%	33%	49%	11	100%	9%	18%	64%	9%	27%	47%
Female	7	100%	0%	29%	57%	14%	29%	47%	4	100%	0%	25%	75%	0%	25%	46%
Male	2	100%	**	**	**	**	**	51%	7	100%	14%	14%	57%	14%	29%	48%
FRL	6	100%	0%	17%	50%	33%	17%	34%	5	100%	0%	20%	80%	0%	20%	32%
Not-FRL	3	100%	**	**	**	**	**	60%	6	100%	17%	17%	50%	17%	33%	58%
Students with Disabilities	3	100%	**	**	**	**	**	12%	3	100%	**	**	**	**	**	10%
Limited English Proficient	**	**	**	**	**	**	**	33%	**	**	**	**	**	**	**	16%
Migrant	**	**	**	**	**	**	**	**	**	**	**	**	**	**	**	**
White	8	100%	**	**	**	**	**	49%	11	100%	**	**	**	**	**	48%
African American	**	**	**	**	**	**	**	36%	**	**	**	**	**	**	**	25%
Hispanic	**	**	**	**	**	**	**	44%	**	**	**	**	**	**	**	38%
Asian	**	**	**	**	**	**	**	51%	**	**	**	**	**	**	**	53%
Am. Indian/Native Alaskan	**	**	**	**	**	**	**	41%	**	**	**	**	**	**	**	37%
Pacific Islander	**	**	**	**	**	**	**	43%	**	**	**	**	**	**	**	62%
Two or more races	**	**	**	**	**	**	**	**	**	**	**	**	**	**	**	**

** Data not available, or suppressed.

Grade 5 Math	2017-2018								2016-2017	SBAC Resul	lts					
						1										
		Percent of	Exceeds	Meets	Near	Substantially	Proficient -	Proficient -	Number of		Exceeds	Meets	Near	Substantially	Proficient -	Proficient -
Reporting Groups:	Students Tested	Students Tested	Standard	Standard	Standard	Below Standard	School	State	Students Tested	Students Tested	Standard	Standard	Standard	Below Standard	School	State
Overall	10	100%	0%	20%	30%	50%	20%	42%	9	100%	11%	33%	33%	22%	44%	42%
Female	4	100%	**	**	**	**	**	42%	6	100%	17%	33%	33%	17%	50%	41%
Male	6	100%	0%	33%	17%	50%	33%	44%	3	100%	**	**	**	**	**	44%
FRL	5	100%	0%	20%	20%	60%	20%	27%	3	100%	**	**	**	**	**	26%
Not-FRL	5	100%	0%	20%	40%	40%	20%	52%	6	100%	17%	50%	33%	0%	67%	55%
Students with Disabilities	1	100%	**	**	**	**	**	8%	**	**	**	**	**	**	**	8%
Limited English Proficient	**	**	**	**	**	**	**	22%	**	**	**	**	**	**	**	6%
Migrant	**	**	**	**	**	**	**	**	**	**	**	**	**	**	**	**
White	9	100%	**	**	**	**	**	43%	9	100%	**	**	**	**	**	43%
African American	**	**	**	**	**	**	**	21%	**	**	**	**	**	**	**	27%
Hispanic	**	**	**	**	**	**	**	34%	**	**	**	**	**	**	**	40%
Asian	**	**	**	**	**	**	**	50%	**	**	**	**	**	**	**	57%
Am. Indian/Native Alaskan	**	**	**	**	**	**	**	38%	**	**	**	**	**	**	**	21%
Pacific Islander	**	**	**	**	**	**	**	67%	**	**	**	**	**	**	**	69%
Two or more races	**	**	**	**	**	**	**	**	**	**	**	**	**	**	**	**
	** Data no	t available,	or suppres	sed.												

Grade 6 Math	2017-2018								2016-2017	SBAC Resu	lts					
Reporting Groups:	Number of Students Tested	Percent of Students Tested	Exceeds Standard	Meets Standard	Near Standard	Substantially Below Standard	Proficient - School	Proficient - State	Number of Students Tested	Percent of Students Tested	Exceeds Standard	Meets Standard	Near Standard	Substantially Below Standard	Proficient - School	Proficient - State
Overall	8	100%	0%	63%	25%	13%	63%	41%	8	100%	13%	13%	75%	0%	25%	39%
Female	5	100%	0%	60%	40%	0%	60%	42%	3	100%	**	**	**	**	**	41%
Male	3	100%	**	**	**	**	**	39%	5	100%	20%	0%	80%	0%	20%	38%
FRL	3	100%	**	**	**	**	**	25%	5	100%	0%	20%	80%	0%	20%	26%
Not-FRL	5	100%	0%	80%	20%	0%	80%	51%	3	100%	**	**	**	**	**	48%
Students with Disabilities	8	100%	0%	63%	25%	13%	63%	7%	1	100%	**	**	**	**	**	6%
Limited English Proficient	**	**	**	**	**	**	**	7%	**	**	**	**	**	**	**	11%
Migrant	**	**	**	**	**	**	**	**	**	**	**	**	**	**	**	**
White	7	100%	**	**	**	**	**	41%	8	100%	**	**	**	**	**	39%
African American	**	**	**	**	**	**	**	22%	**	**	**	**	**	**	**	19%
Hispanic	**	**	**	**	**	**	**	38%	**	**	**	**	**	**	**	32%
Asian	**	**	**	**	**	**	**	57%	**	**	**	**	**	**	**	50%
Am. Indian/Native Alaskan	**	**	**	**	**	**	**	33%	**	**	**	**	**	**	**	33%
Pacific Islander	**	**	**	**	**	**	**	55%	**	**	**	**	**	**	**	41%
Two or more races	**	**	**	**	**	**	**	**	**	**	**	**	**	**	**	**
	** Data no	t available,	or suppres	sed.			-				-				-	

Grade 7 Math	2017-2018								2016-2017	SBAC Resu	ts					
Reporting Groups:	Number of Students Tested	Percent of Students Tested	Exceeds Standard	Meets Standard	Near Standard	Substantially Below Standard	Proficient - School	Proficient - State	Number of Students Tested	Percent of Students Tested	Exceeds Standard	Meets Standard	Near Standard	Substantially Below Standard	Proficient - School	Proficient - State
Overall	25	100%	16%	36%	36%	12%	52%	44%	24	100%	21%	13%	33%	33%	33%	44%
Female	13	100%	15%	38%	38%	8%	54%	45%	10	100%	20%	20%	40%	20%	40%	43%
Male	12	100%	17%	33%	33%	17%	50%	42%	14	100%	21%	7%	29%	43%	29%	44%
FRL	12	100%	0%	42%	42%	17%	42%	29%	10	100%	20%	0%	30%	50%	20%	29%
Not-FRL	13	100%	31%	31%	31%	8%	62%	52%	14	100%	21%	21%	36%	21%	43%	54%
Students with Disabilities	2	100%	**	**	**	**	**	7%	8	100%	**	**	**	**	**	5%
Limited English Proficient	**	**	**	**	**	**	**	14%	**	**	**	**	**	**	**	5%
Migrant	**	**	**	**	**	**	**	**	**	**	**	**	**	**	**	**
White	24	100%	**	**	**	**	**	44%	24	100%	**	**	**	**	**	44%
African American	**	**	**	**	**	**	**	24%	**	**	**	**	**	**	**	22%
Hispanic	**	**	**	**	**	**	**	39%	**	**	**	**	**	**	**	41%
Asian	**	**	**	**	**	**	**	59%	**	**	**	**	**	**	**	57%
Am. Indian/Native Alaskan	**	**	**	**	**	**	**	34%	**	**	**	**	**	**	**	30%
Pacific Islander	**	**	**	**	**	**	**	44%	**	**	**	**	**	**	**	63%
Two or more races	**	**	**	**	**	**	**	**	**	**	**	**	**	**	**	**

** Data not available, or suppressed.

Student Data

SBAC Math - Grade Level Detail (Continued)

Grade 8 Math	2017-2018								2016-2017	SBAC Resu	lts					
	Number of	Percent of	Evenede	Meets	Near	Substantially Below	Droficiont	Proficient -	Number of	Percent of	Evacada	Meets	Near	Substantially Below	Droficiont	Proficient -
Reporting Groups:	Students Tested	Students Tested	Exceeds Standard	Standard	Standard	Below Standard	School	State	Students Tested	Students Tested	Exceeds Standard	Standard	Standard	Below Standard	School	State
Overall	22	100%	23%	23%	27%	27%	45%	43%	20	100%	0%	30%	20%	50%	30%	41%
Female	9	100%	22%	22%	33%	22%	44%	43%	8	100%	0%	50%	25%	25%	50%	45%
Male	13	100%	23%	23%	23%	31%	46%	42%	12	100%	0%	17%	17%	67%	17%	38%
FRL	9	100%	0%	22%	33%	44%	22%	25%	13	100%	0%	38%	8%	54%	38%	26%
Not-FRL	13	100%	38%	23%	23%	15%	62%	52%	7	100%	0%	14%	43%	43%	14%	51%
Students with Disabilities	4	100%	**	**	**	**	**	5%	2	100%	**	**	**	**	**	4%
Limited English Proficient	**	**	**	**	**	**	**	9%	**	**	**	**	**	**	**	12%
Migrant	**	**	**	**	**	**	**	**	**	**	**	**	**	**	**	**
White	22	100%	**	**	**	**	**	43%	19	100%	**	**	**	**	**	42%
African American	**	**	**	**	**	**	**	24%	**	**	**	**	**	**	**	18%
Hispanic	**	**	**	**	**	**	**	44%	**	**	**	**	**	**	**	38%
Asian	**	**	**	**	**	**	**	55%	**	**	**	**	**	**	**	50%
Am. Indian/Native Alaskan	**	**	**	**	**	**	**	33%	**	**	**	**	**	**	**	29%
Pacific Islander	**	**	**	**	**	**	**	57%	**	**	**	**	**	**	**	43%
Two or more races	**	**	**	**	**	**	**	**	**	**	**	**	**	**	**	**

** Data not available, or suppressed.

Grade 9 Math	2017-2018								2016-2017	SBAC Resu	lts (11th Gra	ade)				
<u>Reporting Groups:</u>	Number of Students Tested	Percent of Students Tested	Exceeds Standard	Meets Standard	Near Standard	Substantially Below Standard	Proficient - School	Proficient - State	Number of Students Tested	Percent of Students Tested	Exceeds Standard	Meets Standard	Near Standard	Substantially Below Standard	Proficient - School	Proficient - State
Overall	15	100%	0%	40%	7%	53%	40%	35%	16	100%	19%	19%	19%	44%	38%	37%
Female	4	100%	0%	50%	25%	25%	50%	37%	6	100%	33%	33%	17%	17%	67%	38%
Male	11	100%	0%	36%	0%	64%	36%	33%	10	100%	10%	10%	20%	60%	20%	35%
FRL	8	100%	0%	13%	13%	75%	13%	19%	7	100%	14%	14%	29%	43%	29%	17%
Not-FRL	7	100%	0%	71%	0%	29%	71%	42%	9	100%	22%	22%	11%	44%	44%	45%
Students with Disabilities	1	100%	**	**	**	**	**	2%	4	100%	**	**	**	**	**	2%
Limited English Proficient	**	**	**	**	**	**	**	4%	**	**	**	**	**	**	**	1%
Migrant	**	**	**	**	**	**	**	**	**	**	**	**	**	**	**	**
White	14	100%	**	**	**	**	**	35%	12	100%	**	**	**	**	**	37%
African American	**	**	**	**	**	**	**	15%	**	**	**	**	**	**	**	17%
Hispanic	**	**	**	**	**	**	**	27%	**	**	**	**	**	**	**	40%
Asian	**	**	**	**	**	**	**	41%	**	**	**	**	**	**	**	44%
Am. Indian/Native Alaskan	**	**	**	**	**	**	**	26%	**	**	**	**	**	**	**	0.2
Pacific Islander	**	**	**	**	**	**	**	30%	**	**	**	**	**	**	**	0.46
Two or more races	**	**	**	**	**	**	**	**	**	**	**	**	**	**	**	**
	** Data no	ot available.	or suppres	sed					-							

* Data not available, or suppressed.

SBAC English Language Arts Assessment - Grade Level Detail

Grade 3 ELA	2017-2018								2016-2017	SBAC Resu	lts					
Reporting Groups:	Number of Students Tested	Percent of Students Tested	Exceeds Standard	Meets Standard	Near Standard	Substantially Below Standard	Proficient - School	Proficient - State	Number of Students Tested	Percent of Students Tested	Exceeds Standard	Meets Standard	Near Standard	Substantially Below Standard	Proficient - School	Proficient State
Overall	6	100%	33%	33%	0%	33%	67%	50%	10	100%	0%	40%	20%	40%	40%	49%
Female	2	100%	**	**	**	**	**	55%	8	100%	0%	50%	13%	38%	50%	54%
Male	4	100%	**	**	**	**	**	46%	2	100%	**	**	**	**	**	45%
FRL	3	100%	**	**	**	**	**	35%	6	100%	0%	17%	33%	50%	17%	35%
Not-FRL	3	100%	**	**	**	**	**	62%	4	100%	**	**	**	**	**	61%
Students with Disabilities	1	100%	**	**	**	**	**	13%	2	100%	**	**	**	**	**	12%
Limited English Proficient	**	**	**	**	**	**	**	32%	**	**	**	**	**	**	**	32%
Migrant	**	**	**	**	**	**	**	**	**	**	**	**	**	**	**	**
White	5	100%	**	**	**	**	**	50%	10	100%	**	**	**	**	**	50%
African American	**	**	**	**	**	**	**	36%	**	**	**	**	**	**	**	36%
Hispanic	**	**	**	**	**	**	**	46%	**	**	**	**	**	**	**	42%
Asian	**	**	**	**	**	**	**	57%	**	**	**	**	**	**	**	50%
Am. Indian/Native Alaskan	**	**	**	**	**	**	**	52%	**	**	**	**	**	**	**	30%
Pacific Islander	**	**	**	**	**	**	**	59%	**	**	**	**	**	**	**	47%
Two or more races	**	**	**	**	**	**	**	**	**	**	**	**	**	**	**	**
	** Data no	ot available,	or suppres	sed.												

Grade 4 ELA	2017-2018								2016-2017	SBAC Resu	lts					
Reporting Groups:	Number of Students Tested	Percent of Students Tested	Exceeds Standard	Meets Standard	Near Standard	Substantially Below Standard	Proficient - School	Proficient - State	Number of Students Tested	Percent of Students Tested	Exceeds Standard	Meets Standard	Near Standard	Substantially Below Standard	Proficient - School	Proficient - State
Overall	9	100%	22%	33%	33%	11%	56%	53%	11	100%	0%	45%	9%	45%	45%	49%
Female	7	100%	29%	29%	29%	14%	57%	57%	4	100%	**	**	**	**	**	54%
Male	2	100%	**	**	**	**	**	49%	7	100%	0%	29%	0%	71%	29%	45%
FRL	6	100%	0%	33%	50%	17%	33%	38%	5	100%	0%	60%	0%	40%	60%	35%
Not-FRL	3	100%	**	**	**	**	**	65%	6	100%	0%	33%	17%	50%	33%	60%
Students with Disabilities	3	100%	**	**	**	**	**	11%	3	100%	**	**	**	**	**	10%
Limited English Proficient	**	**	**	**	**	**	**	38%	**	**	**	**	**	**	**	10%
Migrant	**	**	**	**	**	**	**	**	**	**	**	**	**	**	**	**
White	8	100%	**	**	**	**	**	54%	11	100%	**	**	**	**	**	50%
African American	**	**	**	**	**	**	**	43%	**	**	**	**	**	**	**	32%
Hispanic	**	**	**	**	**	**	**	53%	**	**	**	**	**	**	**	44%
Asian	**	**	**	**	**	**	**	54%	**	**	**	**	**	**	**	61%
Am. Indian/Native Alaskan	**	**	**	**	**	**	**	39%	**	**	**	**	**	**	**	37%
Pacific Islander	**	**	**	**	**	**	**	43%	**	**	**	**	**	**	**	76%
Two or more races	**	**	**	**	**	**	**	**	**	**	**	**	**	**	**	**
	** Data no	t available,	or suppres	sed.					-							

Student Data

SBAC English Language Arts Assessment - Grade Level Detail (Continued)

Grade 5 ELA	2017-2018								2016-2017	SBAC Resul	lts					
	Number of		Exceeds	Meets	Near	Substantially	Proficient -	Proficient -		Percent of	Exceeds	Meets	Near	Substantially	Proficient -	Proficient -
Deperting Crowney	Students Tested	Students Tested	Standard	Standard	Standard	Below	School	State	Students Tested	Students Tested	Standard	Standard	Standard	Below	School	State
Reporting Groups:			30%	100/	400/	Standard	400/	550/			4.4.0/	4.40/	220/	Standard	5.60/	550/
Overall	10	100%	30%	10%	40%	20%	40%	55%	9	100%	11%	44%	33%	11%	56%	55%
Female	4	100%		**	**		**	61%	6	100%	17%	50%	33%	0%	67%	62%
Male	6	100%	33%	17%	17%	33%	50%	50%	3	100%	**	**	**	**	**	49%
FRL	5	100%	20%	0%	60%	20%	20%	40%	3	100%	**	**	**	**	**	37%
Not-FRL	5	100%	40%	20%	20%	20%	60%	65%	6	100%	17%	50%	33%	0%	67%	69%
Students with Disabilities	1	100%	**	**	**	**	**	12%	**	100%	**	**	**	**	**	13%
Limited English Proficient	**	**	**	**	**	**	**	27%	**	**	**	**	**	**	**	13%
Migrant	**	**	**	**	**	**	**	**	**	**	**	**	**	**	**	**
White	9	100%	**	**	**	**	**	56%	9	100%	**	**	**	**	**	56%
African American	**	**	**	**	**	**	**	41%	**	**	**	**	**	**	**	36%
Hispanic	**	**	**	**	**	**	**	57%	**	**	**	**	**	**	**	48%
Asian	**	**	**	**	**	**	**	64%	**	**	**	**	**	**	**	65%
Am. Indian/Native Alaskan	**	**	**	**	**	**	**	46%	**	**	**	**	**	**	**	33%
Pacific Islander	**	**	**	**	**	**	**	76%	**	**	**	**	**	**	**	69%
Two or more races	**	**	**	**	**	**	**	**	**	**	**	**	**	**	**	**
	** Data no	ot available,	or suppres	sed.												

Grade 6 ELA	2017-2018								2016-2017	SBAC Resul	ts					
	Number of	Percent of				Substantially			Number of	Percent of				Substantially		
	Students	Students	Exceeds	Meets	Near	Below	Proficient -		Students	Students	Exceeds	Meets	Near	Below	Proticient -	
Reporting Groups:	Tested	Tested	Standard	Standard	Standard	Standard	School	State	Tested	Tested	Standard	Standard	Standard	Standard	School	State
Overall	8	100%	0%	63%	25%	13%	63%	53%	8	100%	13%	38%	50%	0%	50%	52%
Female	5	100%	0%	60%	40%	0%	60%	61%	3	100%	**	**	**	**	**	60%
Male	3	100%	**	**	**	**	**	46%	5	100%	20%	20%	60%	0%	40%	45%
FRL	3	100%	**	**	**	**	**	36%	5	100%	0%	40%	60%	0%	40%	37%
Not-FRL	5	100%	0%	80%	20%	0%	80%	64%	3	100%	**	**	**	**	**	63%
Students with Disabilities	8	100%	0%	63%	25%	13%	63%	12%	1	100%	**	**	**	**	**	11%
Limited English Proficient	**	**	**	**	**	**	**	11%	**	**	**	**	**	**	**	5%
Migrant	**	**	**	**	**	**	**	**	**	**	**	**	**	**	**	**
White	7	100%	**	**	**	**	**	54%	8	100%	**	**	**	**	**	53%
African American	**	**	**	**	**	**	**	32%	**	**	**	**	**	**	**	30%
Hispanic	**	**	**	**	**	**	**	54%	**	**	**	**	**	**	**	51%
Asian	**	**	**	**	**	**	**	62%	**	**	**	**	**	**	**	57%
Am. Indian/Native Alaskan	**	**	**	**	**	**	**	42%	**	**	**	**	**	**	**	44%
Pacific Islander	**	**	**	**	**	**	**	65%	**	**	**	**	**	**	**	53%
Two or more races	**	**	**	**	**	**	**	**	**	**	**	**	**	**	**	**
Two or more races		**			**	**	**	**	**	**	**	**	**	**	**	**

** Data not available, or suppressed.

Grade 7 ELA	2017-2018								2016-2017	SBAC Resul	lts					
	Number of	Percent of							Number of	Percent of						
	Students	Students	Exceeds	Meets	Near	Substantially Below	Proficient -	Proficient -	Students	Students	Exceeds	Meets	Near	Substantially Below	Proficient -	Proficient -
Reporting Groups:	Tested	Tested	Standard	Standard	Standard	Standard	School	State	Tested	Tested	Standard	Standard	Standard	Standard	School	State
Overall	25	100%	28%	64%	4%	4%	92%	57%	24	100%	25%	38%	21%	17%	63%	55%
Female	13	100%	38%	62%	0%	0%	100%	65%	10	100%	40%	40%	20%	0%	80%	62%
Male	12	100%	17%	67%	8%	8%	83%	49%	14	100%	14%	36%	21%	29%	50%	49%
FRL	12	100%	8%	75%	8%	8%	83%	42%	10	100%	10%	30%	30%	30%	40%	39%
Not-FRL	13	100%	46%	54%	0%	0%	100%	65%	14	100%	36%	43%	14%	7%	79%	66%
Students with Disabilities	2	100%	**	**	**	**	**	11%	8	100%	0%	13%	50%	38%	13%	10%
Limited English Proficient	**	**	**	**	**	**	**	18%	**	**	**	**	**	**	**	8%
Migrant	**	**	**	**	**	**	**	**	**	**	**	**	**	**	**	**
White	24	100%	**	**	**	**	**	57%	24	100%	**	**	**	**	**	56%
African American	**	**	**	**	**	**	**	37%	**	**	**	**	**	**	**	37%
Hispanic	**	**	**	**	**	**	**	60%	**	**	**	**	**	**	**	54%
Asian	**	**	**	**	**	**	**	66%	**	**	**	**	**	**	**	65%
Am. Indian/Native Alaskan	**	**	**	**	**	**	**	54%	**	**	**	**	**	**	**	46%
Pacific Islander	**	**	**	**	**	**	**	56%	**	**	**	**	**	**	**	63%
Two or more races	**	**	**	**	**	**	**	**	**	**	**	**	**	**	**	**
	** Data no	t available	or cuppror	cod												

** Data not available, or suppressed.

2017 - 2018 School Report

Student Data

SBAC English Language Arts Assessment - Grade Level Detail (Continued)

Grade 8 ELA	2017-2018								2016-2017	SBAC Resu	lts					
	Number of	Dereent of							Number of	Descent of						
	Students	Students	Exceeds Standard	Meets Standard	Near Standard	Substantially Below	Proficient - School	Proficient - State	Students	Students	Exceeds Standard	Meets Standard	Near Standard	Substantially Below	Proficient - School	Proficient - State
Reporting Groups:	Tested	Tested	Standard	Standard	Standard	Standard	501001	Sidic	Tested	Tested	Standard	Standard	Standard	Standard	501001	Jidic
Overall	22	100%	45%	36%	18%	0%	82%	57%	20	100%	15%	60%	25%	0%	75%	55%
Female	9	100%	44%	44%	11%	0%	89%	65%	8	100%	38%	63%	0%	0%	100%	64%
Male	13	100%	46%	31%	23%	0%	77%	50%	12	100%	0%	58%	42%	0%	58%	46%
FRL	9	100%	11%	67%	22%	0%	78%	39%	13	100%	8%	62%	31%	0%	69%	39%
Not-FRL	13	100%	69%	15%	15%	0%	85%	68%	7	100%	29%	57%	14%	0%	86%	65%
Students with Disabilities	4	100%	**	**	**	**	**	11%	2	100%	**	**	**	**	**	9%
Limited English Proficient	**	**	**	**	**	**	**	8%	**	**	**	**	**	**	**	10%
Migrant	**	**	**	**	**	**	**	**	**	**	**	**	**	**	**	**
White	22	100%	**	**	**	**	**	58%	19	100%	**	**	**	**	**	55%
African American	**	**	**	**	**	**	**	40%	**	**	**	**	**	**	**	36%
Hispanic	**	**	**	**	**	**	**	56%	**	**	**	**	**	**	**	45%
Asian	**	**	**	**	**	**	**	67%	**	**	**	**	**	**	**	65%
Am. Indian/Native Alaskan	**	**	**	**	**	**	**	52%	**	**	**	**	**	**	**	40%
Pacific Islander	**	**	**	**	**	**	**	73%	**	**	**	**	**	**	**	57%
Two or more races	**	**	**	**	**	**	**	**	**	**	**	**	**	**	**	**

** Data not available, or suppressed.

Grade 9 ELA	2017-2018								2016-2017	SBAC Resul	ts (11th Gra	ide)				
	N 1 6				1									1		1
	Number of		Exceeds	Meets	Near	Substantially Below	Proficient -	Proficient -	Number of	Percent of Students	Exceeds	Meets	Near	Substantially Below	Proficient -	Proficient -
5 11 6	Students	Students	Standard	Standard	Standard	DCIOW	School	State	Students		Standard	Standard	Standard	DCIOW	School	State
Reporting Groups:	Tested	Tested				Standard			Tested	Tested				Standard		
Overall	15	100%	13%	40%	33%	13%	53%	55%	17	100%	35%	35%	12%	18%	71%	59%
Female	4	100%	**	**	**	**	**	63%	7	100%	86%	0%	14%	0%	86%	65%
Male	11	100%	0%	45%	36%	18%	45%	47%	10	100%	0%	60%	10%	30%	60%	52%
FRL	8	100%	13%	25%	50%	13%	38%	36%	7	100%	43%	14%	29%	14%	57%	40%
Not-FRL	7	100%	14%	57%	14%	14%	71%	64%	10	100%	30%	50%	0%	20%	80%	67%
Students with Disabilities	1	100%	**	**	**	**	**	9%	4	100%	**	**	**	**	**	11%
Limited English Proficient	**	**	**	**	**	**	**	11%	**	**	**	**	**	**	**	0.01
Migrant	**	**	**	**	**	**	**	**	**	**	**	**	**	**	**	**
White	14	100%	**	**	**	**	**	56%	12	100%	**	**	**	**	**	60%
African American	**	**	**	**	**	**	**	32%	**	**	**	**	**	**	**	35%
Hispanic	**	**	**	**	**	**	**	44%	**	**	**	**	**	**	**	57%
Asian	**	**	**	**	**	**	**	61%	**	**	**	**	**	**	**	57%
Am. Indian/Native Alaskan	**	**	**	**	**	**	**	49%	**	**	**	**	**	**	**	0.43
Pacific Islander	**	**	**	**	**	**	**	59%	**	**	**	**	**	**	**	0.69
Two or more races	**	**	**	**	**	**	**	**	**	**	**	**	**	**	**	**

Data not available, or suppressed.



Proven Expertise and Integrity

INDEPENDENT AUDITORS' REPORT ON INTERNAL CONTROL OVER FINANCIAL REPORTING AND ON COMPLIANCE AND OTHER MATTERS BASED ON AN AUDIT OF FINANCIAL STATEMENTS PERFORMED IN ACCORDANCE WITH *GOVERNMENT AUDITING STANDARDS*

School Board Craftsbury School District Craftsbury, Vermont

We have audited, in accordance with the auditing standards generally accepted in the United States of America and the standards applicable to financial audits contained in *Government Auditing Standards* issued by the Comptroller General of the United States, the financial statements of the governmental activities, each major fund and the aggregate remaining fund information of the Craftsbury School District as of and for the year ended June 30, 2018, and the related notes to the financial statements, which collectively comprise the Craftsbury School District's basic financial statements, and have issued our report thereon dated December 30, 2018.

Internal Control Over Financial Reporting

In planning and performing our audit of the financial statements, we considered the Craftsbury School District's internal control over financial reporting (internal control) to determine the audit procedures that are appropriate in the circumstances for the purpose of expressing our opinions on the financial statements, but not for the purpose of expressing an opinion on the effectiveness of the Craftsbury School District's internal control. Accordingly, we do not express an opinion on the effectiveness of the Craftsbury School District's internal control.

A *deficiency in internal control* exists when the design or operation of a control does not allow management or employees, in the normal course of performing their assigned functions, to prevent, or detect and correct, misstatements on a timely basis. A *material weakness* is a deficiency, or a combination of deficiencies, in internal control, such that there is a reasonable possibility that a material misstatement of the entity's financial statements will not be prevented or detected and corrected on a timely basis. A *significant deficiency* is a deficiency, or a combination of deficiencies, in internal control that is less severe than a material weakness, yet important enough to merit attention by those charged with governance.

> 3 Old Orchard Road, Buxton, Maine 04093 Tel: (800) 300-7708 (207) 929-4606 Fax: (207) 929-4609 www.rhrsmith.com

Our consideration of internal control was for the limited purpose described in the first paragraph of this section and was not designed to identify all deficiencies in internal control that might be material weaknesses or, significant deficiencies. Given these limitations, during our audit we did not identify any deficiencies in internal control that we consider to be material weaknesses. However, material weaknesses may exist that have not been identified.

Compliance and Other Matters

As part of obtaining reasonable assurance about whether the Craftsbury School District's financial statements are free from material misstatement, we performed tests of its compliance with certain provisions of laws, regulations, contracts, and grant agreements, noncompliance with which could have a direct and material effect on the determination of financial statement amounts. However, providing an opinion on compliance with those provisions was not an objective of our audit, and accordingly, we do not express such an opinion. The results of our tests disclosed no instances of noncompliance or other matters that are required to be reported under *Government Auditing Standards*.

Purpose of this Report

The purpose of this report is solely to describe the scope of our testing of internal control and compliance and the results of that testing, and not to provide an opinion on the effectiveness of the entity's internal control or on compliance. This report is an integral part of an audit performed in accordance with *Government Auditing Standards* in considering the entity's internal control and compliance. Accordingly, this communication is not suitable for any other purpose.

RHR Smith & Company

Buxton, Maine Vermont Registration No. 092.0000697 December 30, 2018

CRAFTSBURY SCHOOL DISTRICT

BUDGETARY COMPARISON SCHEDULE - BUDGETARY BASIS BUDGET AND ACTUAL - GENERAL FUND REVENUES FOR THE YEAR ENDED JUNE 30, 2018

	Original Budget	Final Budget	Actual Amounts	Variance Positive (Negative)
Resources (Inflows):				
Intergovernmental revenues:				
State Education Spending Grant	\$2,725,562	\$2,725,562	\$ 2,540,264	\$(185,298)
Local Share Support Tech Tuition	-	-	1,400	1,400
Small School	-	-	136,851	136,851
Driver's Education Reimbursement	1,000	1,000	1,769	769
Tech Transportation	1,000	1,000	13,154	12,154
High School Completion	-	-	1,230	1,230
Lunch - State	-	-	824	824
Breakfast - State	-	-	373	373
Additional Breakfast Reimbursement - State	-	-	587	587
Lunch - Federal	43,000	43,000	34,484	(8,516)
Breakfast - Federal	-	-	16,540	16,540
Reduced Lunch Initiative	-	-	1,168	1,168
Commodities	5,200	5,200	5,514	314
Tuition	692,300	692,300	681,690	(10,610)
Tech Tuition on-Behalf	23,063	23,063	30,532	7,469
Charges for services:				
Student Meals	25,300	25,300	20,125	(5,175)
Adult Meals	-	-	4,649	4,649
Services to Other LEA	-	-	75,728	75,728
Interest income	3,000	3,000	20,926	17,926
Miscellaneous:				
Athletic Gate Receipts	3,000	3,000	1,172	(1,828)
Rent/lease of Facility	-	-	1,200	1,200
CA Trustees Operating Fund	-	-	6,175	6,175
Other receipts	45,236	45,236	31,366	(13,870)
Amounts Available for Appropriation	\$3,567,661	\$3,567,661	\$ 3,627,721	\$ 60,060

See accompanying independent auditors' report and notes to financial statements.

CRAFTSBURY SCHOOL DISTRICT

SCHEDULE OF DEPARTMENTAL OPERATIONS - GENERAL FUND FOR THE YEAR ENDED JUNE 30, 2018

	Original Budget	Final Budget	Actual	Variance Positive (Negative)
Instruction -				
General education	\$ 1,498,990	\$ 1,580,244	\$ 1,668,664	\$ (88,420)
Special education	226,600	202,520	202,520	-
Co-curricular	96,585	84,277	20,734	63,543
Athletics Instruction	-		58,863	(58,863)
	1,822,175	1,867,041	1,950,781	(83,740)
Student/instructor support -				
Guidance	226,867	231,177	108,195	122,982
Health services	-		80,910	(80,910)
Psychological services	-	-	15,079	(15,079)
Speech services	-	-	17,349	(17,349)
Occupational therapy services	-	-	2,936	(2,936)
Improvement of instruction	139,354	83,432	25,900	57,532
Library / media services	-	-	62,302	(62,302)
Technology integration	-	-	88	(88)
	366,221	314,609	312,759	1,850
Administration -			<u> </u>	10,110
School Board	73,871	64,602	22,484	42,118
Office of Superintendent	-	-	33,266	(33,266)
Office of Principal	256,857	258,837	249,701	9,136
Business office / human resources	157,400	187,175	99,988	87,187
Technology administration	488,128	510,614	<u>69,765</u> 475,204	<u>(69,765)</u> 35,410
	400,120	510,014	473,204	35,410
Operations -				
Operations and maintenance	302,585	293,413	311,241	(17,828)
Student transportation	149,687	141,015	138,286	2,729
Food service	112,265	113,812	101,927	11,885
	564,537	548,240	551,454	(3,214)
Missellenseur				
Miscellaneous - Other outlays and prior year adjustments	35,000	35,557		35,557
Other outlays and phor year adjustments	33,000			35,557
Debt service -				
Interest	19,100	19,100	19,156	(56)
Transfers to other funds -				
Debt service fund	272,500	272,500	272,500	
	272,500	272,500	272,500	
TOTAL DEPARTMENTAL OPERATIONS	\$ 3,567,661	\$ 3,567,661	\$ 3,581,854	\$ (14,193)
	\$ 0,001,001	2 0,001,001	\$ 0,001,001	÷ (11,100)

See accompanying independent auditors' report and notes to financial statements.

Craftsbury Town School District 2019-2020 (FY20) Budget Notes

With your continued support of Craftsbury School and our budget, the Board and its staff continue to improve the education of our greatest resource, our children.

The proposed FY20 budget brings an estimated decrease of just under twelve cents in the actual homestead tax rate for our homesteads.

Craftsbury's estimated Actual Homestead tax rate is \$1.7289 per \$100 of assessed home value, a decrease of \$0.1192. This translates to an estimated decrease of \$(119.23) on a house valued at \$100,000.

Some points of interest that affect this budget include the following: REVENUES

- Secondary tuition has increased by \$116,552.
- The Small School Grant is not anticipated and shows a decrease of \$120,000.
- The district used \$121,812 from FY18 fund balance to bring down the tax rate.

EXPENSES

- This budget continues to preserve all academic programs.
- There was an 11.9% cost increase in health insurance absorbed in this FY20 budget.

OTHER

• We have been fortunate to receive funds from the Trustees to help support & maintain the current facilities.

SUMMARY

- Total expenditures are up \$279,853.
- Local Revenues are up \$135,143.
- This results in a \$144,710 increase in Education Spending.
- Equalized Pupils are up 0.66.
- Education Spending per Equalized Pupil is increasing 4.94%
- CLA is increasing 8.00%
- All of this contributes to the decrease in the tax rate which can be better understood by following the tax rate calculations and explanations.

Voters are encouraged to review the 2017-2018 Craftsbury Town School Report to learn more about the educational programming and goals that will be supported by this budget.

Craftsbury Town School District FY20 SUMMARY BUDGET

	FY16 Actual	FY17 Actual	FY18 Actual	FY19 Approved	FY20 Proposed	Variance (\$)
REVENUE						
Local Sources	542,940	758,370	791,899	790,000	912,331	122,331
SU Sources	74,546	48,271	43,000	39,000	80,000	41,000
State Sources	3,162,381	3,121,239	2,727,562	2,782,272	2,830,426	48,154
Federal Sources	5,214	5,701	5,200	5,000	5,000	0
Prior Year Revenues	36,696	(9,576)		0	0	0
PY Surplus Applied	85,008	0	0	30,000	121,812	91,812
TOTAL REVENUE	3,906,785	3,924,004	3,567,661	3,646,272	3,949,569	303,297
EXPENDITURES						
General Ed Instruction	1,579,082	1,427,096	1,663,651	1,648,108	1,840,429	192,321
Special Ed Instruction	523,155	501,035	202,520	176,300	0	(176,300)
Co-curricular Ed Instruction	20,097	13,700	20,734	39,517	38,019	(1,498)
Athletics Instruction	60,153	64,645	58,863	46,593	44,049	(2,544)
INSTRUCTION	2,182,486	2,006,475	1,945,768	1,910,518	1,922,497	11,979
Guidance	83,583	112,475	112,720	108,984	112,569	3,585
Health Services	21,430	75,564	83,026	76,119	89,697	13,578
Psychological Services	16,568	13,024	15,079	15,900	0	(15,900)
Speech Services	35,763	24,969	17,349	16,000	0	(16,000)
Occupational Therapy	10,389	13,462	2,936	4,100	0	(4,100)
Physical Therapy/IEP Evaluation	29,059	37,255	0	0	0	0
Improvement of Instruction	8,731	12,440	21,375	28,100	4,500	(23,600)
Library/Media	59,857	59,190	62,302	64,527	72,389	7,862
Technology Integration	50,423	82,472	88	26,088	0	(26,088)
STUDENT/INSTRUCTOR SUPPORT	315,803	430,851	314,875	339,818	279,155	(60,663)
School Board	19,395	49,297	22,484	39,883	39,884	1
Office of Superintendent	31,164	36,117	33,266	36,900	0	(36,900)
School Admin	235,808	229,554	242,676	259,960	233,882	(26,078)
SPED Admin	14,906	14,883	7,025	6,600	0	(6,600)
Business Office/HR	93,191	71,668	99,988	104,200	638,431	534,231
Technology Admin	86,624	96,077	69,765	69,700	0	(69,700)
Grants Admin	2,143	1,018	0	0	0	0
ADMINISTRATION	483,231	498,614	475,204	517,243	912,197	394,954
Operations & Maintenance	330,570	300,654	311,241	324,153	302,472	(21,681)
Student Transportation	181,266	224,287	138,286	167,529	91,520	(76,009)
Food Service	95,441	108,499	101,609	118,970	124,128	5,158
Debt Service	291,553	291,500	286,994	291,600	317,600	26,000
Prior Year Expenditures	161,422	37,639	0	0	0	0
Fund Transfers	0	6,314	0	0	0	0
Payoff PY Deficit	0	0	0	0	0	0
OPERATIONS	1,060,252	968,892	838,130	902,252	835,720	(66,532)
TOTAL EXPENDITURES	4,041,772	3,904,833	3,573,977	3,669,831	3,949,569	279,738
REVENUE LESS EXPENDITURES	(134,987)	19,171	0	0	0	0

	FY13	FY14	FY15	FY16	FY17	FY18	FY19	Ĩ	
Total Expenditures	9.4%	0.1%	3.1%	-0.1%	4.9%	-8.0%	2.9%	7.63%	
Local Revenues	35.1%	-2.6%	6.8%	7.3%	19.5%	-28.4%	0.9%	13.72%	
Education Spending	1.7%	1.2%	1.7%	-3.1%	-1.5%	3.1%	3.6%	5.39%	
Equalized Pupils	0.0%	-2.7%	-2.4%	3.7%	2.5%	-2.1%	1.7%	0.43%	
Education Spending/Eq Pupil	1.7%	4.0%	4.2%	-6.5%	-4.0%	5.4%	1.8%	6.88%	
CLA	7.4%	6.5%	6.9%	2.7%	-7.7%	-1.3%	0.7%	8.0%	
Equalized Tax Rate	1.7062	1.7863	1.9118	1.7722	1.6761	1.6861	1.7728	1.7915	
% ETR Increase over PY	1.9%	4.7%	7.0%	-0.8%	-5.4%	0.6%	5.1%	1.1%	
	FY13	FY14	FY15	FY16	FY17	FY18	FY19	FY20	<u>Change</u>
1 Total Expenditures	3,582,840	3,586,482	3,696,879	3,693,673	3,876,117	3,567,661	3,669,830	3,949,683	279,853
	1,022,911	996,314	1,063,757	1,140,898	1,362,807	976,099	985,000	1,120,143	135,143
3 Education Spending	2,559,929	2,590,168	2,633,122	2,552,775	2,513,310	2,591,562	2,684,830	2,829,540	144,710
	153.08	148.95	145.37	150.75	154.57	151.28	153.88	154.54	0.66
5 Ed Spending per Eq Pupil	16,722.82	17,389.51	18,113.24	16,933.83	16,260.01	17,130.90	17,447.55	18,309.43	861.88
Base Ed Amt/Prop Yield	8,723	9,151	9,285	9,459	9,701	10,160	9,842	10,220	378
6 District Spending Adjustment	191.710%	190.029%	195.081%	179.014%	167.612%	168.611%	177.277%	179.153%	1.877%
	0.89	0.94	0.98	0.99	1.00	1.00	1.00	1.00	0.00
7 Equalized Homestead Tax Rate	1.7062	1.7863	1.9118	1.7722	1.6761	1.6861	1.7728	1.7915	0.0188
8 Common Level of Appraisal	89.50%	95.31%	101.93%	104.66%	96.58%	95.30%	95.92%	103.62%	7.70%
⁹ Actual Homestead Tax Rate	1.9064	1.8742	1.8756	1.6933	1.7355	1.7693	1.8482	1.7289	-0.1192
Add/cut 1c on actual homestead tax rate	7,800	Homestead	100,000					Tax decrease	\$(119.23)

Craftsbury School District Historical Tax Rate Calculation

Craftsbury, VT

Town & School Report 2018

Craftsbury School District Tax Rate Calculation Description

Row # Explanation

- Total Expenditures represents the money spent to operate all school district programs, functions, and services.
- 2 Local Revenues represents non-property income tax revenue.
- ω Education Spending (ES) is row #1 minus row #2. It represents the amount to come from the State Education Fund
- 4 for PreK, poverty, English Language Learner (ELL), and secondary students Equalized Pupils (EP) represents the average of the district's students for the prior two years, weighted based on a variety of factors, such as
- 5 Educational Spending (ES) per Equalized Pupil (EP) is row #3 divided by row #4.
- 6 District Spending Adjustment represents the percentage a district's ES/EP to the Property Yield. The property yield (formally the base ES per the legislature. At the time of this printing this is the current estimated yield for the fiscal year. homestead property tax on the statewide grand list. The yield is divided into row #5 to determine the adjustment. The yield is ultimately set by EP) is a term from ACT 46. It represents the amount of education spending per equalized student that can be supported by \$1.00 of
- 7 homestead tax rate that is equalized across all towns based on each town's level of spending. Equalized Homestead Tax Rate is the District Spending Adjustment (row #6) multiplied by the base tax rate of \$1.00. It represents the
- ω is at market value. The CLA is calculated by the state based on actual property sales in a community throughout the year and is used in the tax Common Level of Appraisal (CLA) represents the relationship of each town's grand list is to market value. 100% means that a town's grand list calculation to represent fairness across all towns in the state.
- 9 town's property tax bill. Actual Homestead Tax Rate is row #7 divided by row #8 and represents what the homestead education property tax is that will appear on each

Amounts are shown for properties assessed at \$100,000, \$200,000, and \$300,000, assuming no income sensitivity adjustment

Please understand that these calculations are estimates since the legislature has not yet set the final property yield.

Three Prior Years Comparisons - Format as Provided by AOE

ESTIMATES ONLY

	District:	Craftsbury	T055	Property dollar equivalent yield		per \$10,666 of spending per equalize pupil
		Orleans	Orleans Southwes	5 <mark>10,666</mark>		1.00
				13,104		ncome dollar equivalent yie .0% of household income
	Expendit	ures	FY2017	FY2018	FY2019	FY2020
		Budget (local budget, including special programs, full technical center expenditures, and any Act 14 expenditures)	\$3,876,117	\$3,567,661	\$3,646,582	\$3,949,683
	plus	Sum of separately warned articles passed at town meeting	+	-	-	
	minus	Act 144 Expenditures, to be excluded from Education SpendingManchester & West Windsor only) Locally adopted or warned budget	\$3,876,117	- \$3,567,661	\$3,646,582	\$3,949,683
	plus	Obligation to a Regional Technical Center School District if any	+	-	-	
	plus	Prior year deficit repayment of deficit Total Budget	+ \$3,876,117	- \$3,567,661	- \$3,646,582	\$3,949,683
		S.U. assessment (included in local budget) - informational data Prior year deficit reduction (included in expenditure budget) - informational data	-	-	-	
	Revenue	S				
		Offsetting revenues (categorical grants, donations, tuitions, surplus, etc., including local Act 144 tax revenues)	\$1,362,807	\$976,099	\$985,000	\$1,120,143
	plus minus	Capital debt aid for eligible projects pre-existing Act 60 All Act 144 revenues, including local Act 144 tax revenue(Manchester & West Windsor only)	+	-	-	
3.	minus	And the terror acceleration of the terror and the terror acceleration of terror acceleration o	\$1,362,807	\$976,099	\$985,000	\$1,120,143
4.		Education Spending	\$2,513,310	\$2,591,562	\$2,661,582	\$2,829,540
5.		Equalized Pupils	154.57	151.28	153.88	\$155
		Education Spending per Equalized Pupil	\$16,260.01	\$17,130.90	\$17,296.48	\$18,309.43
	minus minus	Less ALL net eligible construction costs (or P&I) per equalized pupil Less share of SpEd costs in excess of \$50,000 for an individual (per eqpup)	- \$1,885.88 - \$57.06	\$1,927.55 \$53.37	\$1,894.98 \$50.47	
).	minus	Less amount of deficit if deficit is SOLELY attributable to tuitions paid to public schools for grades the district does not operate for new students who moved to the district after the budget was passed (per eqpup)	-			
).	minus	Less SpEd costs if excess is solely attributable to new SpEd spending if district has 20 or fewer equalized pupils (per eqpup)	-			
1.	minus minus	Estimated costs of new students after census period (per eqpup) Total tuitions if tuitioning ALL K-12 unless electorate has approved tuitions greater		-	-	
	minus	than average announced tuition (per equip) Less planning costs for merger of small schools (per equip)		-	-	
3. 4.	minus	Teacher retriement assessment for new members of Vermont State Teachers' Retirement System on or after July 1, 2015 (per eqpup)		-	-	
5.		Excess spending threshold	Allowable growth \$17,167.09	threshold = \$17,386 \$17,386.00	threshold = \$17,816 \$17,816.00	threshold = \$18,311 \$18,311.00
б.	plus	Excess Spending per Equalized Pupil over threshold (if any)	+ -	-	-	-
<i>.</i>		Per pupil figure used for calculating District Equalized Tax Rate	\$16,260	\$17,131	\$17,296	\$18,309.43
l.		District spending adjustment (minimum of 100%)	167.612% based on \$9,701	168.611% based on yield \$10,160	169.241% based on \$10,220	171.662% based on yield \$10,666
9.	Proratin	ig the local tax rate Anticipated district equalized homestead tax rate (to be prorated by line 30) [\$18,309.43 + (\$10,666 / \$1.00)]	\$1.6761 based on \$1.00	\$1.6861 based on \$1.00	\$1.6924 based on \$1.00	\$1.7166 based on \$1.00
).		Percent of Craftsbury equalized pupils not in a union school district	100.00%	100.00%	100.00%	100.00%
۱.		Portion of district eq homestead rate to be assessed by town	\$1.6761	\$1.6861	\$1.6924	\$1.7166
2.		(100.00% x \$1.72) Common Level of Appraisal (CLA)	96.58%	95.30%	95.92%	103.62%
3.		Portion of actual district homestead rate to be assessed by town	\$1.7355 based on \$1.00	\$1.7693 based on \$1.00	\$1.7644	\$1.6566 based on \$1.00
		-	f the district belongs to a The tax rate shown repre- spending for students wh the income cap percenta	a union school district, t esents the estimated po no do not belong to a u	this is only a PARTIAL	homestead tax rate. stead tax rate due to
		L Anticipated income cap percent (to be prorated by line 30) [(\$18,309.43 + \$13,104) x 2.00%]	2.99% based on 2.00%	2.86% based on 2.00%	2.79% based on 2.00%	2.79% based on 2.00%
•		Portion of district income cap percent applied by State (100.00% x 2.79%)	2.99% based on 2.00%	2.86% based on 2.00%	2.79% based on 2.00%	2.79% based on 2.00%
i.		(100.00% x 2.79%)				
		(100.00% x 2.19%) #N/A	-	-	-	-

Craftsbury, VT

Town & School Report 2018

Craftsbury Town School District 2017-2018 Employee Report

			Position	Contract	Stipend	Total
Name	Description	FTE	Days	Amount	Amount	Amount
Augsberger, Senta	Physical Education	0.20	185	\$ 11,294	\$ 500	\$ 11,794
Brown, Yvette R	Treasurer	1.00	260	\$ 7,795		\$ 7,795
Cipriano, Derek J	Athletic & Activities Director	0.40	70	\$ 21,642		\$ 21,642
Cipriano, Derek J	Physical Education	0.60	185	\$ 25,814	\$ 7,867	\$ 33,680
Coffin, Edna I	Food Service Assistant	0.63	194	\$ 14,172	\$ 630	\$ 14,802
Considine, Alana	Foreign Language	0.40	185	\$ 17,998		\$ 17,998
Cornelius, Aaron W	Social Studies	1.00	185	\$ 56,737	\$ 2,500	\$ 59,237
Dobson, Andrea L	School Nurse	1.00	185	\$ 48,760		\$ 48,760
Fogg, Margaret F	Art	0.80	185	\$ 49,978	\$ 1,800	\$ 51,778
Greenia, Merri A	Principal	1.00	260	\$ 96,708		\$ 96,708
Guebara, Sally E	Guidance Counselor	1.00	185	\$ 65,610	\$ 3,045	\$ 68,655
Guild, Emmie E	Study Hall Monitor	1.00	192	\$ 18,063		\$ 18,063
Hanson, Anne T.M.	Early Childhood Educator	0.60	185	\$ 25,115		\$ 25,115
Hess, Charles R Jr.	Driver Educator	0.69	185	\$ 36,118		\$ 36,118
Holbrook, Hillarie A	Grade 5 & 6	1.00	185	\$ 41,589	\$ 4,636	\$ 46,225
Huntington-Massucci, Barbara N	Grade 3 & 4	1.00	185	\$ 62,473	\$ 9,705	\$ 72,178
Krebs, Alyssa A	English	1.00	185	\$ 54,137	\$ 2,500	\$ 56,637
Linck, Jane M	Administrative Assistant	1.00	202	\$ 32,708	\$ 4,590	\$ 37,298
Linck, Jennifer	Library & Media Specialist	0.80	185	\$ 41,733		\$ 41,733
Lyon, Tina C	Grade 5 & 6	1.00	185	\$ 56,737		\$ 56,737
McGill, Casey J	English	1.00	185	\$ 41,858	\$ 3,861	\$ 45,719
Mesa, Valerie	Kindergarten	1.00	185	\$ 53,331	\$ 1,800	\$ 55,131
Miller, Sarah S	Foreign Language	1.00	185	\$ 47,863		\$ 47,863
Prescott, Bruce A	Custodian	0.50	260	\$ 16,536	\$ 500	\$ 17,036
Prue, Joshua	Secondary Teacher	1.00	185	\$ 40,693	\$ 1,110	\$ 41,803
Reed, Scott D	Custodian	1.00	260	\$ 37,648		\$ 37,648
Richardson, Nancy F	Admin Asst/Registrar	0.60	260	\$ 22,091	\$ 4,140	\$ 26,231
Schneider, Anthony E	Tech Support	0.60	192	\$ 39,920	\$ 5,220	\$ 45,140
Self, Ethan O	Science	1.00	185	\$ 40,693	\$ 3,091	\$ 43,784
Thurber, Beverly J	English	0.20	185	\$ 11,867		\$ 11,867
Topping, Jacob J	Music	1.00	185	\$ 38,721		\$ 38,721
Tourangeau, Darrin A	Custodian	1.00	260	\$ 29,578	\$ 4,350	\$ 33,928
Walczykowski, Jane A	Science	1.00	185	\$ 52,434		\$ 52,434
Williams, Cheryl M	Grade 1 & 2	1.00	185	\$ 62,473	\$ 1,800	\$ 64,273
Wright, Fay H	Food Service manager	1.00	194	\$ 24,180		\$ 24,180
				\$1,345,066	\$ 63,645	\$1,408,711

Craftsbury School minutes 2018

"The Pledge Allegiance" was said by the boy scouts. Jeannine went over all the rules of Order, "Roberts Rules".

The legal voters of the Craftsbury Town School District are hereby notified and warned to meet at Craftsbury Academy Gymnasium on Tuesday, the 6th of March 2018 at 9:00 A.M to act on the following articles:

Joe Young made a motion to suspend the reading of the warning. Seconded by Tim Fritz. Voted and carried.

Article 1. To elect the following officers for: Moderator: Jeannine Young was nominated by Joe Young and seconded. Voted and Carried, Jeannine Young is Moderator for another year.

Article 2. To elect the following school district for the ensuing year: School Director for a three-year term: Farley Brown nominated Jennifer Schoen. David Rowell nominated Rudy Chase. Nominations are Jennifer Schoen and Rudy Chase. Votes were cast: 96 Needed: 49 Jennifer received 51 and Rudy Chase received 45.

Article 2. School Director for a two-year term. Tim Fritz nominated Mary Lou Rylands Isaacson. Seconded. Robert Linck asked that the Clerk cast one ballot. Voted and Carried. Mary Lou was reelected to a two-year term.

Article 3. To see if the voters of the school district will authorize the following salaries to be paid for the officers and directors of the school district. School Board Chair: \$0.00, School Member: \$0.00, District Treasurer \$2000.00, and District Clerk: \$0.00. Joe Young moved the provisions of the article. Seconded. Discussion followed as to the reason why the wages were cut from \$ 7795.00 to \$ 2000.00 being that the budget needed to be cut. Lois Charron wanted to know if all the Towns lowered their salaries. She has never heard of taking money away. Anne Hanson asked what the role of the District Treasurer is. Rick Pembroke spoke as to the duties of the treasurer to be to take in money and record, also to disperse of the money thru the orders of the Board. Keeping a record of all the school accounts. Hester Fuller asked how our Treasurer executes her duties. Yvette Brown explained what she does as the Treasurer and the work involved as the District Clerk.

Aaron Cornelius moved to amend the motion to increase the amount to \$4997.50. Hester Fuller seconded. The amendment passed.

The main motion with amendment to see if the voters of the school district will authorize the following salaries to be paid School Board Chair: \$0.00, School Board Member: \$0.00, District Treasurer \$4997.50, and District Clerk: \$0.00. Voted and carried.

-

1.2

Article 4. Shall the voters of the school district approve the school board to expend \$3,643,585.00 which is the amount the school board has determined to be necessary for the ensuing fiscal year? It is estimated that this proposed budget, if approved, will result in education spending of \$17,277.00 per equalized pupil. This projected spending per equalized pupil is 0.04% higher than spending for the current year. Harry Miller moves the provisions of the article. Seconded. Discussion Does the budget need to be adjusted? Mr. Pembroke said that it should not matter. Carolyn Ryan pointed to the fact that it had been voted years ago to put teacher salaries in the Town Report, but no contracts and salaries were given. The Town requested that a detailed budget be provided for the Town Report and only a summary was given. Aaron Cornelius move to amend the budget request by \$2,997.50 to include the increase in Treasurer Salary. Seconded. Voted and carried. The board and the principal explained where cuts had been made. Voters were ready for the question. Shall the voters of the school district approve the school board to expend \$3,646,582.50?

Total cast: 131 Needed: 66 Yes: 103 No:28

Article 5. To see if the voters of the school district will authorize the school board to borrow money in anticipation of state revenues.

Doug McCarty moved the provisions of the article. Seconded. No discussion.

Voted and carried to allow School Directors to borrow money.

Article 7. Other business. Merri Greenia and Mathew Derr discussed the progress with the area community business, Craftsbury Sports Center, Sterling College and Craftsbury Schools. The old Art House has many changes with a woodworking shop, Fabric Art. The Ski center has drawn more kids into skiing with their programs and competitions. Carolyn Ryan reminded everyone of the play off game for the girls will be at the Auditorium in Barre on Thursday the 8th at 6:30.

Doug McCarty move to adjourn the meeting. Joe Young seconded. Voted and Carried. Meeting adjourned at 10:30 A.M.

Dated: <u>3/15/18</u> Attest: <u>1/wetter Brown</u>

Moderator, Jeannine Young

Bruce Urie, Chair Select board

In Jones, Select board

Susan Houston, Select board

Orleans Southwest Supervisory Union

2020 Fiscal Year Supervisory Union Shared Services Budget

Empowering students with the knowledge, skills and disposition to be college and career ready and become successful, responsible and contributing members of society -- locally and globally.

Town School Districts

- Craftsbury
- Stannard
- Wolcott

Union School Districts

- Hazen Union
- Orleans Southwest Union Elementary

OSSU is an educational services, planning, and administrative unit that serves six towns and five school districts.

ZERO WAS

ORLEANS SOUTHWEST SUPERVISORY UNION

P.O. Box 338, Hardwick, Vermont 05843 (802) 472-6531 Fax (802) 472-6250 www.ossu.org

Dear Community:

On November 1, 2018, I announced my retirement at the end of this school year. For the past 36 years, I have served in education. Twenty of those years have in been in OSSU as both the Director of Student Services and as the Superintendent of Schools. I want to take this time to say thank you for the opportunity of serving in these wonderful communities.

As a young child attending Hardwick Elementary and Hazen Union, I never dreamed that I would one day be back in this community guiding education for others. It has been both a privilege and an honor to have served with so many fine educators, administrators and school board members. Orleans Southwest SU will always hold a special place in my heart. I wish all of you well in the journey ahead.

A school budget is a financial plan that reflects the educational priorities of a school district. It represents the programs, services, and supports that provide an equitable and high quality instructional experience for our students in alignment with Orleans Southwest Supervisory Union's (OSSU) vision:

Empowering students with the knowledge, skills and disposition to be college and career ready and become successful, responsible and contributing members of society -- locally and globally.

A supervisory union acts as an educational service, administrative, and planning unit for multiple school districts. Examples include special education coordination and oversight, student assessment coordination, curriculum coordination, professional development coordination, human resources, accounting services, IT network, data systems, transportation services, food services and school board support.

As you review this portion of each individual school budget, I want to bring your attention to the expenditures that are directly related to the support of students and staff which includes individual student support or classroom supports for students in the general education classroom and who receive special education services.

While the remaining costs may be considered indirect costs, these costs are associated with the management of the services and resources needed to provide a quality education for all students. They include school board support, data system management, accounting services, budget development and finance, human resources, operations and maintenance.

The spending plan that follows reflects the collaborative work of all involved and defines the programs, services and supports necessary to help all of our students grow and prepare for their future.

Sincerely, Joanne M. LeBlanc, M.Ed. Superintendent of Schools

Craftsbury Town School District & Hardwick Town School District & Hazen Union School District Lakeview Union School District & Wolcott Town School District & Woodbury Town School District & Greensboro & Stannard



Proven Expertise and Integrity

INDEPENDENT AUDITORS' REPORT ON INTERNAL CONTROL OVER FINANCIAL REPORTING AND ON COMPLIANCE AND OTHER MATTERS BASED ON AN AUDIT OF FINANCIAL STATEMENTS PERFORMED IN ACCORDANCE WITH GOVERNMENT AUDITING STANDARDS

Board of School Directors Orleans Southwest Supervisory Union Hardwick, Vermont

We have audited, in accordance with the auditing standards generally accepted in the United States of America and the standards applicable to financial audits contained in *Government Auditing Standards*, issued by the Comptroller General of the United States, the financial statements of the governmental activities, each major fund and the aggregate remaining fund information of Orleans Southwest Supervisory Union, as of and for the year ended June 30, 2018, and the related notes to the financial statements, which collectively comprise Orleans Southwest Supervisory Union's basic financial statements, and have issued our report thereon dated December 24, 2018.

Internal Control Over Financial Reporting

In planning and performing our audit of the financial statements, we considered Orleans Southwest Supervisory Union's internal control over financial reporting (internal control) to determine the audit procedures that are appropriate in the circumstances for the purpose of expressing our opinion on the financial statements, but not for the purpose of expressing an opinion on the effectiveness of Orleans Southwest Supervisory Union's internal control. Accordingly, we do not express an opinion on the effectiveness of the Commission's internal control.

A deficiency in internal control exists when the design or operation of a control does not allow management or employees, in the normal course of performing their assigned functions, to prevent or detect and correct misstatements on a timely basis. A *material weakness* is a deficiency, or combination of deficiencies, in internal control such that there is a reasonable possibility that a material misstatement of the entity's financial statements will not be prevented or detected and corrected on a timely basis. A *significant deficiency* is a deficiency, or a combination of deficiencies, in internal control that is less severe than a material weakness, yet important enough to merit attention by those charged with governance.

Our consideration of internal control was for the limited purpose described in the first paragraph of this section and was not designed to identify all deficiencies in internal control that might be material weaknesses or significant deficiencies. Given these limitations, during our audit we did not identify any deficiencies in internal control that we consider to be material weaknesses. However, material weaknesses may exist that have not been identified.

Compliance and Other Matters

As part of obtaining reasonable assurance about whether Orleans Southwest Supervisory Union's financial statements are free of material misstatement, we performed tests of its compliance with certain provisions of laws, regulations, contracts and grant agreements, noncompliance with which could have a direct and material effect on the determination of financial statement amounts. However, providing an opinion on compliance with those provisions was not an objective of our audit and, accordingly, we do not express such an opinion. The results of our tests disclosed no instances of noncompliance or other matters that are required to be reported under *Government Auditing Standards*.

Purpose of this Report

The purpose of this report is solely to describe the scope of our testing of internal control and compliance and the results of that testing and not to provide an opinion on the effectiveness of the organization's internal control or compliance. This report is an integral part of an audit performed in accordance with *Government Auditing Standards* in considering the organization's internal control and compliance. Accordingly, this communication is not suitable for any other purpose.

RHR Smith & Company

Buxton, Maine Vermont Registration No. 092.0000697 December 24, 2018

ORLEANS SOUTHWEST SUPERVISORY UNION

BUDGETARY COMPARISON SCHEDULE - BUDGETARY BASIS BUDGET AND ACTUAL - GENERAL FUND REVENUES FOR THE YEAR ENDED JUNE 30, 2018

		Original Budget		Final Budget		Actual Amounts		Variance Positive Negative)
Resources (Inflows):								
Intergovernmental Revenues: General Education Assessment	\$	2,168,272	\$	2,168,272	\$	2,168,276	\$	4
Special Education Assessment	Ψ	2,048,536	Ψ	2,048,536	Ψ	2,100,270	Ψ	+
Grants/Reimbursements		3,435,657		3,435,657		3,038,998		(396,659)
E-Rate		90.030		90.030		- 0,000,000		(90,030)
Charges for Services		1,270,474		1,270,474		1,210,718		(59,756)
Interest Income		750		750		2,144		1,394
Miscellaneous:						,		,
Miscellaneous		-		-		15,139		15,139
Prior Year Revenues		-		-		1,641		1,641
Transfer From Other Funds		15,000		15,000		6,662		(8,338)
Amounts Available for Appropriation	\$	9,028,719	\$	9,028,719	\$	8,492,114	\$	(536,605)

See accompanying independent auditors' report and notes to financial statements.

ORLEANS SOUTHWEST SUPERVISORY UNION

SCHEDULE OF DEPARTMENTAL OPERATIONS - GENERAL FUND FOR THE YEAR ENDED JUNE 30, 2018

	Original Budget	Final Budget	Actual	Variance Positive (Negative)
Instruction - General education Special education Co-curricular Athletics instruction	\$ 1,173,080 4,055,900 - -	\$ 1,124,780 4,055,900 - -	\$ 1,087,169 3,679,279 17,701 3,561	\$ 37,611 376,621 (17,701) (3,561)
	5,228,980	5,180,680	4,787,710	392,970
Student/instructor support - Guidance Health services	219,483	219,483 -	196,279 3,129	23,204 (3,129)
Psychological services Speech services	261,944 310,570	261,944 310,570	210,363 306,234	51,581 4,336
Occupational therapy services Physical therapy/IEP services	52,553 - 89,907	52,553 - 138,207	53,133 494 171 140	(580) (494) (22,022)
Improvement of instruction	934,457	982,757	<u> </u>	<u>(32,933)</u> 41,985
Administration - School Board Office of Superintendent Office of Principal Special education administration Business office/human resources Technology administration	81,716 262,776 - 125,760 624,051 501,708 1,596,011	81,716 262,776 - 125,760 624,051 528,205 1,622,508	137,721 253,886 13,636 124,310 617,706 500,807 1,648,066	(56,005) 8,890 (13,636) 1,450 6,345 <u>27,398</u> (25,558)
Operations - Operations and maintenance Student transportation Food service	116,331 1,062,910 1,179,241	116,331 1,062,910 1,179,241	147,500 1,007,500 6,834 1,161,834	(31,169) 55,410 (6,834) 17,407
Miscellaneous - Other outlays and prior year adjustments Subgrants	90,030 90,030	<u> </u>	21,769 	(21,769) 63,533 41,764
TOTAL DEPARTMENTAL OPERATIONS	\$ 9,028,719	\$ 9,028,719	\$ 8,560,151	\$ 468,568

See accompanying independent auditors' report and notes to financial statements.

Orleans Southwest Supervisory Union (OSSU)

2019-2020 (FY20) Spending Plan Budget Highlights

The OSSU is by state law the administrative and planning unit for all its member districts. Services include instructional and special education coordination and oversight, student assessment coordination, curriculum coordination, professional development coordination, human resources, business and accounting services, IT network, data systems, transportation, food service management, and school board support.

The FY20 OSSU Preliminary Spending Plan Budget as approved by the OSSU Board is \$7,899,540. This represents a 6.02% over the current budget. Seventy-nine percent (79%) of this budget goes towards student instruction, instructional support services, student support services, and transportation that are utilized at the school buildings and paid for at the supervisory union level.

The FY20 Purchased Services are also provided through the SU and total \$1,077,601, a decrease of 13.52% from the current budget. These are services which the school boards have approved and will purchase from the SU. When these services are added to the Spending Plan Budget total is \$8,977,141.

- There was an 11.90% cost increase in health insurance absorbed in this FY20 budget.
- Special Education spending increased 2.55% from the FY19 budget
- Non-Special Education spending increased 1.45% from the FY19 budget
- Overall, this is a 4.00% increase from the FY19 budget.

Related terms and definitions:

<u>Assessment</u>: Costs are pooled and a member district is charged for access to a range of services provided by the SU to its member districts based on the number of equalized pupils in the district, regardless of the exact quantity of services received by the member districts. Transportation is one example of an assessed cost.

<u>Purchased service</u>: A member district is charged for the precise, measurable cost of a specific service provided by the SU to the member district. A 0.20 FTE behavioral specialist is an example of a purchased service charged to a single member district.

Orleans Southwest SU General Fund - Four Year Summary

Expenditures	Actual	Actual	Approved	Proposed		
	FY17	FY18	FY19	FY20	Variance (\$) V	ariance (%)
General Education	1,168,308	1,155,011	1,211,495	1,100,794	(110,701)	-9.14%
Special Education	4,236,696	3,587,273	3,743,765	3,963,928	220,163	5.88%
Total Instruction	5,405,004	4,742,284	4,955,260	5,064,722	109,462	(0.03)
Guidance	124,275	97,410	79,761	137,365	57,604	72.22%
Psychological Services	111,125	207,728	264,703	258,070	(6,633)	-2.51%
Speech Language Pathology	270,635	255,664	266,593	320,063	53,470	20.06%
Occupational Therapy	53,973	13,951	65 <i>,</i> 482	65,744	262	0.40%
Physical Therapy/IEP Evaluations	130,959	-	-	1,500	1,500	N/A
Improvement of Instruction	62,726	168,081	191,884	200,582	8,698	4.53%
Total Student/Instructor Support	753,693	742,834	868,423	983,324	114,901	0.95
School Board	86,118	126,728	139,538	143,192	3,654	2.62%
Office of the Superintendent	261,372	247,542	278,121	283,985	5,864	2.11%
SPED Administration	114,926	119,373	105,921	94,742	(11,179)	-10.55%
Business Office/HR	570,065	590,701	613,884	614,133	249	0.04%
Tech Administration	311,511	433,093	512,080	583,856	71,776	14.02%
Total Administration	1,343,992	1,517,437	1,649,544	1,719,908	70,364	0.08
Operations & Maintenance	138,843	134,584	140,171	156,751	16,580	11.83%
Student Transportation	1,018,981	994,358	1,018,300	1,052,436	34,136	3.35%
Fund Transfers/Prior Year					·	
Total Operations	1,157,824	1,128,942	1,158,471	1,209,187	50,716	0.15
Total Expenditures	8,660,512	8,131,497	8,631,698	8,977,141	345,443	4.00%

FY20 OSSU Assessment Summary

FY20 ACT130 Early Estimated Equalized pupil count	lated Equalized	pupil cour	=		(based on equalized pupils)	d pupils)	
		HAZ	HAZEN	UNIFIED ELEMENTARY	MENTARY	Total	
CRAFTSBURY	154.33	0	0.00%	0	0.00%	154.33	
GREENSBORO	0	61.2	18.52%	48.62	13.47%	109.82	
HARDWICK	0	229.49	69.46%	238.2	65.97%	467.69	
STANNARD	15.07	0	0.00%	21.5	5.95%	36.57	
WOLCOTT	265.05	0	0.00%	0	0.00%	265.05	
WOODBURY	0	39.68	12.01%	52.74	14.61%	92.42	
TOTAL	434.45	330.37	100.00%	361.06	100.00%	1,125.88	1,110.81

PR	PRE-K
Hardwick	18.32
Greensboro	3.86
Standard	4.83
Woodbury	10.22
Wolcott	9.11
Craftsbury	9.10
Total	55.4357

			Purchased Services	ELL (1000)	SPED Pre-K (1200.11)	SPED K-12 (1200.13/30)	Guidance (2120)	Psychological Services (2140)	Speech Language Pathology	Occupational Therapy	Physical Therapy	Improvement of Instruction	School Board	Office of the Superintendent	Special Ed Administration	Fiscal Services	Technology Administratior	Operations & Maintenance (2600)	General Tanportation (2700)	SPED Transportation (2700.211)	Total			
		CRAFTSBURY		13.89%	16.42%	13.89%	13.89%	13.89%	13.89%	13.89%	13.89%	13.89%	13.71%	13.89%	13.71%	13.71%	13.89%	13.89%	13.89%	13.89%				
		STANNARD	Billed	%00.0	%00.0	%00.0	%00.0	%00.0	ہ 0.00%	ہ 0.00%	ہ 0.00%	ہ 0.00%	6 1.34%	ہ 0.00%	6 1.34%	6 1.34%	%00.0	%00.0	%00.0	%00.0				
		WOLCOTT	Billed on Actual Services Purchased	23.86%	16.43%	23.86%	23.86%	23.86%	23.86%	23.86%	23.86%	23.86%	23.54%	23.86%	23.54%	23.54%	23.86%	23.86%	23.86%	23.86%				
All		HAZEN	ces Purchased	29.74%	0.00%	29.74%	29.74%	29.74%	29.74%	29.74%	29.74%	29.74%	29.34%	29.74%	29.34%	29.34%	29.74%	29.74%	29.74%	29.74%				
Allocation	Union	Elementary		32.50%	67.15%	32.50%	32.50%	32.50%	32.50%	32.50%	32.50%	32.50%	32.07%	32.50%	32.07%	32.07%	32.50%	32.50%	32.50%	32.50%				
		Total %	Ŷ	100.00% \$	100.00% \$	100.00% \$	100.00% \$	100.00% \$	100.00% \$	100.00% \$	100.00% \$	100.00% \$	100.00% \$	100.00% \$	100.00% \$	100.00% \$	100.00% \$	100.00% \$	100.00% \$	100.00% \$	Ş			
		Total \$ Le	1,077,601 \$	23,194 \$	52,985 \$	3,910,943 \$	137,365 \$	258,070 \$	320,063 \$	65,744 \$; 1,500 \$	200,582 \$	143,192 \$	283,985 \$	94,742 \$	614,133 \$	583,856 \$	156,751 \$	742,600 \$	309,836	8,977,141 \$	\$- \$		
		Less Revenue	1,077,601 \$	\$ '	10,000 \$	3,079,545 \$	\$ '	\$ '	\$ '	\$ '	\$ '	\$ '	\$ '	\$ '	\$ '	55,500 \$	\$ '	÷ '	295,605 \$	Ŷ	4,518,251 \$			
		Allocated \$	'	3,194	\$ 42,985	831,398	137,365	258,070	320,063	65,744	1,500	200,582	143,192	283,985	94,742	558,633	583,856	156,751	446,994	309,836	; 4,458,890 F		ſ.	>
																					FY20 Total	FY20 % Alloc	FY19 Total	Variance
		CRAFTSBURY		\$ 3,222	\$ 7,056	\$ 115,510	\$ 19,085	\$ 35,855	\$ 44,468	\$ 9,134	\$ 208	\$ 27,868	\$ 19,628	\$ 39,455	\$ 12,987	\$ 76,575	\$ 81,118	\$ 21,778	\$ 62,103	\$ 43,047	Ş 619,097	13.88%	\$ 547,927	\$ 71,170
		STANNARD	Billed on	۔ ج	, Ş	۔ ج	۔ ج	, Ş	۔ ج	۔ ج	۔ ج	۔ ج	\$ 1,917	۔ ج	\$ 1,268	\$ 7,477	۔ ج	, \$, \$	۔ ج	Ş 10,662	0.24%	\$ 14,142	\$ (3,480)
Ass		WOLCOTT	Billed on Actual Services Purchased	\$ 5,534	\$ 7,064	\$ 198,380	\$ 32,777	\$ 61,578	\$ 76,370	\$ 15,687	\$ 358	\$ 47,861	7 \$ 33,710	\$ 67,761	3 \$ 22,304	7 \$ 131,511	\$ 139,314	\$ 37,402	\$ 106,657	\$ 73,930	\$ 1,058,198	% 23.73%	ŝ) \$ 80,205
Assessment		HAZEN	es Purchased	1 \$ 6,898	- \$ 1	0 \$ 247,269	7 \$ 40,854	3 \$ 76,754) \$ 95,191	7 \$ 19,553	\$ 446	l \$ 59,656) \$ 42,017	l \$ 84,461	t \$ 27,800	1 \$ 163,921	t \$ 173,647	2 \$ 46,620	7 \$ 132,942	0 \$ 92,150	; \$1,310,179	% 29.38%	977,993 \$1,233,313	5 \$ 76,866
	Union	Elementary		Ŷ	\$ 28	Ş	Ş	Ŷ	ŝ	Ŷ	Ş	Ŷ	Ş	Ş	Ŷ	Ş	Ŷ	Ŷ	ŝ	ŝ	, 1 1		ŝ	Ş
			Ŷ	7,539 \$	28,865 \$:70,239 \$	44,650 \$	83,884 \$	104,034 \$	21,370 \$	488 \$	65,198 \$	45,920 \$	92,307 \$	30,383 \$	179,149 \$	189,778 \$	50,951 \$	145,292 \$.	100,710 \$,460,754 \$4,4	32.76%	1,365,417 \$4,138,792	95,337 \$
	Total	Assessment \$	1	23,194	42,985	831,398	137,365	258,070	320,063	65,744	1,500	200,582	143,192	283,985	94,742	558,633	583,856	156,751	446,994	309,836	4,458,890	100.009	138,792	320,098

Orleans Southwest Supervisory Union

2017-2018 Employee Report

			Position	Contract	Stipend	Total
Name	Description	FTE	Days	Amount	Amount	Amount
Abel, Karen E	Literacy Interventionist	1.00	185	\$ 65,610	\$ 649	\$ 66,259
Aiossa, Carolyn T	Special Education Para Professional	0.60	192	\$ 15,319	\$-	\$ 15,319
Aiossa, Carolyn T	Literacy coach	0.40	185	\$ 24,024	\$ -	\$ 24,024
Allen, Christie D	Personal Care Para Professional	1.00	192		\$ -	\$ 21,695
Allen, Lottie J	Special Education Para Professional	1.00	179		\$ 1,000	\$ 19,795
Aubuchon, ChrisAnn	Personal Care Para Professional	0.46	27		\$ -	\$ 1,867
Baker, Erica J	REACH Site Coordinator	0.60	260		\$ 1,300	\$ 23,103
Baptiste, Brandon	Academic/Behavior Interventionist	1.00	36		\$ -	\$ 3,485
Barnes, Alyssa B	Out of Dist. Case Mgr / Ed. Diagnostician	1.00	185			\$ 61,908
Bassett, Jack	Technology Specialist	1.00	230		\$ 1,344	\$ 39,984
Beal, Lindzey SP	Special Education Para Professional	1.00	192			
Besett, Harry M	Behavior Specialist	1.00	197	. ,	\$ 6,799	\$ 31,227
Bickford, David	Flexible Pathways Driver	0.52	80		\$ -	\$ 9,509
Billings, Christina L	Para Professional	1.00	192		\$ -	\$ 22,015
Boyd, Jessica J	Personal Care Pre K Para Professional	0.46	122	. ,	\$ -	\$ 9,388
Boyd, William E	Personal Care Para Professional	1.00	192		\$ -	\$ 19,112
Bradford, Kelly J	Special Education Para Professional	1.00	192		\$ -	\$ 23,386
Brown, Tammy D	Early Childhood Special Educator	1.00	185		\$ -	\$ 41,858
Burgess, Jacqueline D	Special Education Teacher	1.00	128			\$ 28,836
Burgess, Jacqueline D	Pre K Para Educator	0.46	39	\$ 3,311		\$ 3,311
Burgess, Jacqueline D	REACH Site Coordinator	0.50	80	\$ 6,034	\$ -	\$ 6,034
Burgess, Matthew	REACH Site Coordinator	0.50	144		\$ -	\$ 8,640
Burnham, Cynthia A	Literacy Interventionist	1.00	185		\$ 900	\$ 64,196
Butler, Rebecca S	Occupational Therapist	1.00	185		\$ -	\$ 57,475
Clark, Nichole R	Personal Care Para Professional	1.00	105			\$ 20,451
Cosgrove, Patricia A	Special Education Teacher	1.00	192		\$ 3,114	\$ 65,587
Cournoyer, Stacy	Behavior Specialist	1.00	202	\$ 35,537	. ,	\$ 37,917
Cross, Monica R	Math Coach	1.00	185		\$ 2,500	\$ 61,836
Cross, Wendy L	Special Education Para Professional	1.00	185			\$ 19,636
Crum, MaryKate A	Early Childhood Para Professional	0.46	192		\$ 500	\$ 8,395
Crum, MaryKate A	Administrative Assistant	0.40	132			
Crytzer, Anna	ELL Teacher	0.30	132			
Darling, Sonja M		1.00	260			\$ 29,518 \$ 51,168
0. ,	Accounting Clerk	1.00	185			
Davis, Janis C	Special Education Teacher Para Professional					
DeKens, Joseph P		1.00	192 192			
Devenger, Leiah R	Personal Care Para Professional	1.00				
Doane, Marie L	Special Education Teacher	1.00	185			
Dopp, Cheryl L	Human Resources Manager	1.00	260			\$ 56,264
Drown, Marquise M	Behavior Specialist	1.00	197	. ,		
Dubuque, Dominique M	Special Education Teacher	1.00	185			\$ 62,339
Dutton, Jean E	Math Interventionist	0.40	185			\$ 26,244
Epinette, Cynthia H	Accounting Clerk	1.00	260			\$ 48,214
Ewen, Tonya	Special Education Para Professional	1.00	87			\$ 7,947
Fleer, Alice C	Personal Care Para Professional	1.00	192			\$ 22,295
Foster, Margaret M	Certified Occupational Therapist Assistant	1.00	185			\$ 38,941
Freeman, Heather M	Student Services Director	1.00	260			\$ 91,402
Garguilo, Stephanie	Personal Care Para Professional	1.00	192			\$ 18,708
Gates, Theodore O	Data Analyst	1.00	260			\$ 51,064
Gebbie, Aileen Shea	Para Professional	1.00	192			\$ 24,474
Gelineau, Beatrice E	Para Professional	1.00	192			\$ 21,695
Greene, Linda J	Special Education Para Professional	1.00	192			\$ 21,948
Grzebien, Christine A	Special Educator	1.00	185			\$ 42,009
Hadwen, Kirsten	Special Education Para Professional	1.00	192			
Hall, Della A	Para Professional	1.00	192			\$ 22,378
Hall, Jamie A	Personal Care Para Professional	1.00	192	\$ 22,052	\$ -	\$ 22,052

Orleans Southwest Supervisory Union

2017-2018 Employee Report

Hall, Mary R Special Education Para Professional 1.00 192 S 2.22 S S S Hancock, Elisa R Special Education Teacher 1.00 188 S 6.7/42 S 4.600 Harnder-McPhee, Aimeeu Special Education Teacher 1.00 188 S 4.7/49 S 4.604 Harnder-McPhee, Aimeeu Special Education Teacher 1.00 188 S 4.7/49 S 4.205 Hersary, Elisha J Personal Care Para Professional 1.00 192 S 5.7.01 S 5 Hill, Deborah A Personal Care Para Professional 1.00 192 S 5.4.81 S <t< th=""><th></th><th></th><th></th><th>Position</th><th></th><th>ontract</th><th></th><th>tipend</th><th>Total</th></t<>				Position		ontract		tipend	Total
Hanco, Cal Speech Language Pathologist 1.00 188 S 5 4.749 S 4.000 Harnden-McPhee, Aimee L. Special Education Teacher 1.00 1.85 S 6.2473 S 1.404 S Harnden-McPhee, Aimee L. Special Education Teacher 1.00 1.85 S 6.2473 S 1.404 S Harnden-McPhee, Aimee L. Special Education Teacher 1.00 1.82 S 1.404 S S 1.237 S 1.50 Hewitt, Colleen A Early Childhood Para Professional 0.40 1.22 S 2.2178 S 1.50 S Hill-Sartuell, Judith Special Education Para Professional 1.00 1.92 S 2.1248 S S 1.500 S 3.3042 S 1.500 S 3.3042 S 3.500 S	Name	Description	FTE				_	mount	Amount
Hanns, Gael M Literacy Interventionist 0.80 188 5 5.4.743 5 5.2.30 5 Harrd, Amada M Speech Language Pathologist 1.00 128 5 4.9.73 5 5.230 5 Hersey, Eisha J Personal Care Para Professional 1.00 129 5 7.231 5 5.230 5 Hill, Deborah A Personal Care Para Professional 1.00 129 5 5.131 5 <td>Hall, Mary R</td> <td>Special Education Para Professional</td> <td>1.00</td> <td></td> <td></td> <td></td> <td></td> <td>-</td> <td>22,821</td>	Hall, Mary R	Special Education Para Professional	1.00					-	22,821
Harnder-Michen, Aimed. Special Education Teacher 1.00 185 \$ 4.07, 473 \$ 5, 230 \$ Hersey, Elisha J Personal Care Para Professional 1.00 192 \$ 17,924 \$ - \$ Herwitt, Colleen A Early Childhood Para Professional 0.40 121 \$ 9,001 \$ - \$ Hill-Sartwell, Judith Special Education Para Professional 0.46 122 \$ 2,501 \$ - \$ Hulbon, Karen S File Clerk 0.25 226,021 \$ 1.00 122 \$ 1.05 \$ - \$ Jacobs, Inbrana A Special Education Para Professional 1.00 127 \$ 12,642 \$ - \$ Jacobs, Inbrana A Special Education Para Professional 1.00 127 \$ 12,642 \$ - \$ Jacobs, Inbrana A Special Education Para Professional 1.00 128 \$ 2,724 \$ - \$	Hancock, Elise R	Speech Language Pathologist	1.00	185	\$			4,000	\$ 66,742
Hart, Amanda M Speech Language Pathologist 1.00 115 S 17,927 S 5.20 S Hewitt, Colleen A Early Childhood Para Professional 0.00 121 S S 17,927 S 1.00 Hill, Botorah A Personal Care Para Professional 0.00 121 S S 5,01 S S 1.00 Hill, Sattvell, Judith Special Education Para Professional 1.00 122 S 5,164 S S 1.00 Lacobs, Braham A Personal Care Para Professional 1.00 122 S 22,821 S S 1.00 Lacobs, Braham A Special Education Para Professional 1.00 122 S 22,821 S S 1.00 Lacobs, Thomasina A Special Education Para Professional 1.00 122 S 23,747 S S 1.00 Larobinson, Teresa H Special Education Para Professional 1.00 123 S 5,750 S S 1.00 125 S 5,933 S S 1.00 125 S 5,667 S S 1.00 125 S 5,667 S S 1.00	Hanna, Gael M	Literacy Interventionist	0.80	185	\$	47,469		469	\$ 47,938
Hersey, Elicha J Personal Care Para Professional 1.00 192 S 17,924 S - S Hewitt, Colleen A Early Childhood Para Professional 0.40 121 S 9,801 S - S HIII-Sartwell, Judith Special Education Para Professional 0.46 122 S 22,821 S - S HUBbarok, Diame M Para Professional 1.00 122 S 21,578 S - S Hudson, Karen S File Clerk 0.25 200 S 21,646 S - S Jacobs, Barbara B Literacy Interventionist 0.50 185 S 33,042 S 1,500 S Jacobs, Thromasina A Special Education Para Professional 1.00 192 S 21,446 S - S Johnson, Maria Special Education Para Professional 1.00 192 S 21,747 S - S Kinduson, Kimberly G Special Education Para Professional 1.00 192 S 5,7503 S S 7,503 S S - S S S S S S S S	Harnden-McPhee, Aimee L.	Special Education Teacher	1.00	185	\$	62,473	\$	1,404	\$ 63,877
Hewith, Colleen A Early Childhood Para Professional 0.40 121 S 9.001 S S 9.01 Hill, Deborah A Personal Care Para Professional 0.06 122 S 22,821 S 3.025 3.025 3.025 3.025 3.025 3.025 3.025 3.025 3.025 3.025 3.025 5.016 3.025 <th< td=""><td>Hart, Amanda M</td><td>Speech Language Pathologist</td><td>1.00</td><td>185</td><td>\$</td><td>49,297</td><td>\$</td><td>5,230</td><td>\$ 54,527</td></th<>	Hart, Amanda M	Speech Language Pathologist	1.00	185	\$	49,297	\$	5,230	\$ 54,527
Hill, Debrah A Personal Care Para Professional 1.00 192 \$ 22,821 \$ 325 \$ Hill-Sartwell, Judith Special Education Para Professional 1.00 122 \$ 5,501 \$. \$ Hudson, Karen S File Clerk 0.25 22,60 \$ 3,402 \$ \$ Jacobs, Barbara B Literacy Interventionist 0.50 185 \$ 3,2042 \$ \$ Jacobs, Barbara B Special Education Para Professional 1.00 127 \$ 12,642 \$ \$ Johnson, Maria Special Education Para Professional 1.00 128 \$ 2,573 \$ <td< td=""><td>Hersey, Elisha J</td><td>Personal Care Para Professional</td><td>1.00</td><td>192</td><td>\$</td><td>17,924</td><td>\$</td><td>-</td><td>\$ 17,924</td></td<>	Hersey, Elisha J	Personal Care Para Professional	1.00	192	\$	17,924	\$	-	\$ 17,924
Hill-Sarvell, Judith Special Education Para Professional 0.46 122 \$ 5.01 \$. S Holbrook, Diane M Para Professional 0.02 \$ 5.46.8 \$. S Hurbut, Gailene M Personal Care Para Professional 1.00 1.02 \$ 2.1,64.6 \$. S Jacobs, Bribana Special Education Para Professional 1.00 1.02 \$ 2.2,82.1 \$. S S . S </td <td>Hewitt, Colleen A</td> <td>Early Childhood Para Professional</td> <td>0.40</td> <td>121</td> <td>\$</td> <td>9,801</td> <td>\$</td> <td>-</td> <td>\$ 9,801</td>	Hewitt, Colleen A	Early Childhood Para Professional	0.40	121	\$	9,801	\$	-	\$ 9,801
Holbrook, Diane M Para Professional 100 192 \$ 21,578 \$ S Hudson, Karen S File Clerk 0.25 260 \$ 5,468 \$ - \$ Jacobs, Barbara B Literacy Interventionist 0.50 185 \$ 33,042 \$ 1,500 \$ Jacobs, Tomasina A Special Education Para Professional 1.00 127 \$ 12,642 \$ - \$ Johnson, Maria Special Education Para Professional 1.00 188 \$ 59,336 \$ 2,220 \$	Hill, Deborah A	Personal Care Para Professional	1.00	192	\$	22,821	\$	325	\$ 23,146
Hudson, Karen S File Clerk 0.25 200 5 5.68 5 5 Hurlbut, Gailene M Personal Care Para Professional 1.00 1.92 5 2.1,464 5 - 5 Jacobs, Brhara B Literacy Interventionist 0.50 1.92 5 2.2,821 5 - 5 Jacobs, Brhara B Special Education Para Professional 1.00 1.92 5 2.2,821 5 - 5 Johnson, Maria Special Education Para Professional 1.00 1.92 5 2.1,248 5 - 5 Kittell, Laura JIII Special Education Para Professional 1.00 1.92 5 2.1,248 5 - 5 Karder, Alexis N Behavior Support Coordinator 1.00 1.92 5 4.000 5 - 5 Larguerand, Christine M Superi Interventionist 1.00 1.85 5 3.6,563 5 - 5 Larkin, Shannon Superinterdent 1.00 1.00	Hill-Sartwell, Judith	Special Education Para Professional	0.46	122	\$	5,501	\$	-	\$ 5,501
Hurlbur, Gailene M Personal Care Para Professional 1.00 192 \$ 2.1,464 \$. \$ 1.00 Jacobs, Barbara B Literacy Interventionist 0.00 182 \$ 3.3,042 \$ 1.500 \$ Jacobs, Thomasina A Special Education Para Professional 1.00 112 \$ 2.2,622 \$. \$ Johnson, Kimberly G Special Education Para Professional 1.00 112 \$ 2.2,243 \$. \$ Kittell, Laura JIII Special Education Para Professional 1.00 112 \$ 2.7,774 \$. . \$ Kordet, John Para Professional 1.00 1185 \$ 3.7,503 \$ Kamer, Alexis N Behavior Support Coordinator 1.00 1185 \$ 3.7,503 \$ Languerand, Christine M Superintendent 1.00 185 \$ 3.7,503 \$ Lavitt, Kerry M Special Education Para Professional 1.00 185 \$ 3.7,005 \$ <t< td=""><td>Holbrook, Diane M</td><td>Para Professional</td><td>1.00</td><td>192</td><td>\$</td><td>21,578</td><td>\$</td><td>-</td><td>\$ 21,578</td></t<>	Holbrook, Diane M	Para Professional	1.00	192	\$	21,578	\$	-	\$ 21,578
Jacobs, Barbara B Literacy Interventionist 0.50 185 \$ 33,042 \$ 1,500 \$ Jacobs, Thomasina A Special Education Para Professional 1.00 127 \$ 2,2421 \$. \$ Johnson, Maria Special Education Para Professional 1.00 1125 \$ 2,2421 \$. \$ Kittell, Laura JIII Special Education Para Professional 1.00 1125 \$ 1,334 \$ 7,503 \$ Kordet, John Para Professional 1.00 1125 \$ 1,500 \$ \$. \$ 1,500 \$ \$. \$. \$ \$. \$ \$. \$ \$. \$ \$. \$ \$ \$ \$ \$ \$ \$ \$ \$ \$ \$ \$. \$ \$ \$. \$ \$ \$ \$ \$ \$ \$	Hudson, Karen S	File Clerk	0.25	260	\$	5,468	\$	-	\$ 5,468
Jacobs, Thomasina A Special Education Para Professional 1.00 192 S 22,821 S - S Johnson, Maria Special Education Para Professional 1.00 127 S 1,2,642 S - S Johnson, Teresa H Special Education Para Professional 1.00 1122 S 2,220 S Kittell, Laura JIII Special Education Para Professional 1.00 1122 S 1,733 S 7,703 S Krudson, Kimberty G Special Education Para Professional 1.00 1185 S 7,503 S T S Larkin, Shannon Long Vernethionist 1.00 1185 S 4,000 S Leavitt, Kerry M Special Education Teacher 1.00 185 S 5,671 S Locke, Kelly O Special Education Para Professional 1.00 185 S 5,671 S Locke, Kelly O Special Education Para Professional 1.00 128 S S Locke, Kalm S S,6671 S Locke, Kelly O	Hurlbut, Gailene M	Personal Care Para Professional	1.00	192	\$	21,464	\$	-	\$ 21,464
Johnson, Maria Special Education Para Professional 1.00 127 \$ 12,642 \$ > 2	Jacobs, Barbara B	Literacy Interventionist	0.50	185	\$	33,042	\$	1,500	\$ 34,542
Johnson, Teresa H Special Education Para Professional 1.00 185 \$ 5.9,336 \$ 2.220 \$ Kittell, Laura Jill Special Education Para Professional 1.00 1122 \$ 21,724 \$ \$ \$ Knudson, Kimberly G Special Education Para Professional 1.00 1192 \$ 19,334 \$	Jacobs, Thomasina A	Special Education Para Professional	1.00	192	\$	22,821	\$	-	\$ 22,821
Kittell, Laura Jill Special Education Para Professional 1.00 192 S 2.1.7 S - S Knudson, Kimberly G Special Education Para Professional 1.00 192 S 25,774 S - S Kramer, Alexis N Behavior Support Coordinator 1.00 102 S 5.000.00 S - S Languerand, Christine M Math Interventionist 1.00 188 S 3.5835 S - S Lawit, Kerry M Special Education Teacher 1.00 188 S 3.5671 S - S Ladwit, Kerry M Special Education Teacher 1.00 122 S 2.01.60 S - S Ladwit, Adam T Technology Specialist 1.00 122 S 5.020 S - S Martin, Christine Special Education Para Professional 1.00 128 S 1.000 S 1.000 S 5.000 S 1.000 S Martin, Christine Special Education Para Professional <	Johnson, Maria	Special Education Para Professional	1.00	127	\$	12,642	\$	-	\$ 12,642
Knudson, Kimberly G Special Education Para Professional 1.00 192 \$ 25,774 \$ \$ \$ Kordet, John Para Professional 1.00 192 \$ 19,354 \$ 7,503 \$ Languerand, Christine M Math Interventionist 1.00 185 \$ 47,594 \$ - \$ Larkin, Shannon Long Term Substitute 1.00 185 \$ 47,594 \$ - \$ Leavitt, Kerry M Speech Language Pathologist 1.00 185 \$ 49,297 \$ 4,000 \$ 1.50 \$ 1,519 \$ 1 Locke, Kelly O Special Education Teacher 1.00 120 \$ \$ 5 5,671 \$ - \$ Lodewyk, Adam T Technology Specialist 1.00 120 \$ 3,117,000 \$ 1,500 \$ 5 3,4923 \$ - \$ Lodewyk, Adam T Technology Specialist 1.00 192 \$ 1,910 \$ 5,533 \$ Martin, Daniel <	Johnson, Teresa H	Special Education Teacher	1.00	185	\$	59,336	\$	2,220	\$ 61,556
Kordet, John Para Professional 1.00 192 S 19,354 S 7,503 S Kramer, Alexis N Behavior Support Coordinator 1.00 105 S 5,0000 S - S Languerand, Christine M Math Interventionist 1.00 185 S 47,594 S - S Leavitt, Kerry M Speech Language Pathologist 1.00 125 S 56,671 S - S Leavitt, Kerry M Speecial Education Teacher 1.00 125 S 56,671 S - S Lodewyk, Adam T Technology Specialist 1.00 122 20,150 S - S Martin, Christine Special Education Para Professional 1.00 122 S 14,000 S<	Kittell, Laura Jill	Special Education Para Professional	1.00	192	\$	21,249	\$	-	\$ 21,249
Kramer, Alexis N Behavior Support Coordinator 1.00 1.00 1.80 \$ 5 5 Languerand, Christine M Math Interventionist 1.00 1.85 \$ 47,594 \$ - \$ Larkin, Shannon Long Term Substitute 1.00 1.85 \$ 49,297 \$ 4,000 \$ Leavint, Kerry M Special Education Teacher 1.00 1.85 \$ 5,671 \$ \$ Locke, Kelly O Special Education Teacher 1.00 1.92 \$ 2,010 \$ \$ \$ Locke, Kelly O Special Education Para Professional 1.00 1.92 \$ 1,910 \$	Knudson, Kimberly G	Special Education Para Professional	1.00	192	\$	25,774	\$	-	\$ 25,774
Languerand, Christine M Math Interventionist 1.00 1.85 \$ 4.7,594 \$. \$ Larkin, Shannon Long Term Substitute 1.00 1.85 \$ 3,58.35 \$. \$. \$ Leavitt, Kerry M Speech Language Pathologist 1.00 1.85 \$ 1.17,000 \$ 1.17,000 \$ 1.17,000 \$ 1.17,000 \$ 1.17,000 \$ 1.17,000 \$ 1.17,000 \$ 1.17,000 \$ 1.17,000 \$ 1.10,000 \$ 1.17,000 \$ 1.10,000 \$ \$ 1.10,000 \$ \$ 1.10,000 \$ \$ 1.17,000 \$ 1.10,000 \$ \$ 1.10,000 \$ \$ 1.10,000 \$ \$ 1.10,000 \$ \$ 1.10,000 \$ \$ 1.10,000 \$ \$ 1.10,000 \$ \$ 1.10,000 \$ \$ 1.10,000 \$ \$ 1.10,000 \$ \$	Kordet, John	Para Professional	1.00	192	\$	19,354	\$	7,503	\$ 26,857
Larkin, Shannon Long Term Substitute 1.00 185 \$ 35,853 \$ - \$ Leavitt, Kerry M Speech Language Pathologist 1.00 185 \$ 49,297 \$ 4,000 \$ LeBlanc, Joanne M Superintendent 1.00 260 \$ 11,7000 \$ 1,519 \$ 1 Locke, Kelly O Special Education Teacher 1.00 260 \$ 31,200 \$ - \$ Maniatty, Grace E Accounting Manager 1.00 192 \$ 20,160 \$ - \$ Martin, Daniel Personal Care Para Professional 1.00 192 \$ 19,999 \$ 1,000 \$ Martin, David J Technology and Communications Director 1.00 260 \$ 47,008 \$ 2,195 \$ Martin, Therese M Executive Administrative Assistant 1.00 260 \$ 47,008 \$ 2,195 \$ Martin, Therese M Executive Administrative Assistant 1.00 260 \$ 4,126 \$ \$	Kramer, Alexis N	Behavior Support Coordinator	1.00	190	\$	50,000	\$	-	\$ 50,000
Larkin, Shannon Long Term Substitute 1.00 185 \$ 35,853 \$ - \$ Leavitt, Kerry M Speech Language Pathologist 1.00 185 \$ 49,297 \$ 4,000 \$ LeBlanc, Joanne M Superintendent 1.00 260 \$ 11,7000 \$ 1,519 \$ 1 Locke, Kelly O Special Education Teacher 1.00 260 \$ 31,200 \$ - \$ Maniatty, Grace E Accounting Manager 1.00 192 \$ 20,160 \$ - \$ Martin, Daniel Personal Care Para Professional 1.00 192 \$ 19,999 \$ 1,000 \$ Martin, David J Technology and Communications Director 1.00 260 \$ 47,008 \$ 2,195 \$ Martin, Therese M Executive Administrative Assistant 1.00 260 \$ 47,008 \$ 2,195 \$ Martin, Therese M Executive Administrative Assistant 1.00 260 \$ 4,126 \$ \$	Languerand, Christine M	Math Interventionist	1.00	185	\$	47,594	\$	-	47,594
Leavitt, Kerry M Speech Language Pathologist 1.00 185 \$ 49.297 \$ 4,000 \$ LeBlanc, Joanne M Superintendent 1.00 260 \$ 117,000 \$ 1,519 \$ 1 Locke, Kelly O Special Education Teacher 1.00 260 \$ 31,200 \$ - \$ Lodewyk, Adam T Technology Specialist 1.00 252 \$ 20,160 \$ - \$ Maniatty, Grace E Accounting Manager 1.00 192 \$ 19,999 \$ 1,000 \$ Martin, Christine Special Education Para Professional 1.00 108 \$ 11,930 \$ 5.03 \$ Martin, David J Technology and Communications Director 1.00 108 \$ 3,000 \$ \$ 3,000 \$ Martin, Therese M Executive Administrative Assistant 1.00 160 \$ 50,960 \$ 1,510 \$ Mitchen, Bride Merevenor		Long Term Substitute	1.00	185	\$	35,853		-	35,853
LeBlanc, Joanne M Superintendent 1.00 260 \$ 117,000 \$ 1,519 \$ 1 Locke, Kelly O Special Education Teacher 1.000 185 \$ 5,671 \$ - \$ Lodewyk, Adam T Technology Specialist 1.000 260 \$ 31,200 \$ - \$ Martin, Christine Personal Care Para Professional 1.00 192 \$ 19,999 \$ 1,000 \$ \$ 5 \$		Speech Language Pathologist	1.00					4,000	53,297
Locke, Kelly O Special Education Teacher 1.00 185 \$ 56,671 \$ \$ \$ Lodewyk, Adam T Technology Specialist 1.00 260 \$ 31,200 \$ \$ \$ Lowell, Alicia F Personal Care Para Professional 1.00 1292 \$ 54,923 \$ \$ \$ Maritin, Christine Special Education Para Professional 1.00 192 \$ 1,909 \$ 1,000 \$ \$ 5,63 \$ Martin, Daniel Personal Care Para Professional 1.000 1020 \$ 79,267 \$ 3,000 \$ Martin, David J Technology and Communications Director 1.000 1202 \$ 2,24,99 \$ 4,126 \$ Martin, Therese M Executive Administrative Assistant 1.00 1202 \$ 1,510 \$ \$ \$ \$ \$ \$ \$ \$ \$ \$ \$ \$ \$ \$ \$ \$ \$			1.00	260	-	•			118,519
Lodewyk, Adam T Technology Specialist 1.00 260 \$ 31,200 \$. \$ Lowell, Alicia F Personal Care Para Professional 1.00 192 \$ 20,160 \$. \$ Maniatty, Grace E Accounting Manager 1.00 192 \$ 5,4923 \$. \$ Martin, Christine Special Education Para Professional 1.00 102 \$ 79,267 \$ 3,000 \$ Martin, David J Technology and Communications Director 1.00 120 \$ 2,499 \$ 4,126 \$ Martin, Therese M Executive Administrative Assistant 1.00 260 \$ 7,088 \$ 2,195 \$ Martin, Therese M Executive Administrative Assistant 1.00 168 \$ 30,240 \$ - \$ McLean, Katie Payroll & Benefits Specialist 1.00 168 \$ 33,646 \$ 1,00 \$ \$ \$ \$ Mc	•			185			Ś		56,671
Lowell, Alicia F Personal Care Para Professional 1.00 1.92 \$ 2.0,160 \$ \$ Maniatty, Grace E Accounting Manager 1.00 1.25 \$ 5.4,923 \$ \$.000 255 \$ 5.4,923 \$ \$.000 \$ \$.000 \$ \$ 1.000 \$ \$ 1.000 \$ \$ 1.000 \$ \$ 1.000 \$ \$.000 \$ \$.000 \$ \$.000 \$ \$.000 \$ \$.000 \$ \$.000 \$ \$.000 \$ \$.000 \$ \$.000 \$ \$.000 \$ \$.000 \$.000 \$ \$.000 \$.000 \$.000 \$.000 \$.000 \$.000 \$.000 \$.000 \$.000 \$.0000 \$ <								-	31,200
Maniatty, Grace E Accounting Manager 1.00 255 \$ 54,923 \$. \$ Martin, Christine Special Education Para Professional 1.00 102 \$ 1,999 \$ 1,000 \$ \$ Martin, Daniel Personal Care Para Professional 1.00 100 260 \$ 79,267 \$ 3,000 \$ Martin, Lisa K Special Education Para Professional 1.00 260 \$ 47,008 \$ 2,125 \$ Martin, Therese M Executive Administrative Assistant 1.00 260 \$ 47,008 \$ 2,125 \$ Martin-Baker, Deirdre Personal Care Para Professional 1.00 260 \$ 5,0,660 \$ - \$ McLean, Katie Payroll & Benefits Specialist 1.00 260 \$ 33,640 \$ 1,000 \$ \$ \$ \$ \$ \$ \$ \$ \$ \$ \$ \$ \$ \$ \$ \$ <td>• •</td> <td></td> <td></td> <td></td> <td></td> <td></td> <td></td> <td>-</td> <td>20,160</td>	• •							-	20,160
Martin, Christine Special Education Para Professional 1.00 1.92 \$ 1.9,999 \$ 1.00 \$ Martin, Daniel Personal Care Para Professional 1.00 1.00 268 \$ 1.930 \$ 563 \$ Martin, David J Technology and Communications Director 1.00 260 \$ 79,267 \$ 3,000 \$ \$ Martin, Theres M Special Education Para Professional 1.00 100 192 \$ 16,352 \$ 1,510 \$ Martin, Therese M Executive Administrative Assistant 1.00 100 168 \$ 30,240 \$ \$ 1.510 \$								-	54,923
Martin, Daniel Personal Care Para Professional 1.00 108 \$ 11,930 \$ 563 \$ 503 Martin, David J Technology and Communications Director 1.00 260 \$ 79,267 \$ 3,000 \$ Martin, Lisa K Special Education Para Professional 1.00 122 \$ 22,499 \$ 4,126 \$ Martin, Therese M Executive Administrative Assistant 1.00 120 \$ 47,008 \$ 2,195 \$ Martin-Baker, Deirdre Personal Care Para Professional 1.00 170 \$ 16,352 \$ 1,510 \$ McIntosh, Brice N Technology Specialist 1.00 260 \$ 50,960 \$ - \$ McLure, Rhoda M Instruction, Assessment & Grants Director 1.00 122 \$ 21,164 \$ 400 \$ Millard, Kristen M Para Professional 1.00 129 \$ 33,646 \$ 1,000 \$ Miller, Nicole M REACH Coordinator 1.00 126 \$ 52,874 \$ - \$ Miller, Nicole M REACH Coordinator 1.00 128 \$ 33,065 \$ - \$ Modie, Christy Personal Car								1.000	20,999
Martin, David J Technology and Communications Director 1.00 260 \$ 79,267 \$ 3,000 \$ Martin, Lisa K Special Education Para Professional 1.00 192 \$ 22,499 \$ 4,126 \$ Martin, Therese M Executive Administrative Assistant 1.00 260 \$ 47,008 \$ 2,195 \$ Martin, Therese M Executive Administrative Assistant 1.00 170 \$ 16,352 \$ 1,510 \$ Martin, Brice N Technology Specialist 1.00 168 \$ 30,240 \$ - \$ McLean, Katie Payroll & Benefits Specialist 1.00 168 \$ 30,240 \$ - \$ McLure, Rhoda M Instruction, Assessment & Grants Director 1.00 192 \$ 33,646 \$ 1,000 \$ Miller, Nicole M REACH Coordinator 1.00 192 \$ 33,646 \$ 1,000 \$ \$ Mitchell, Katherine L Educational Diagnostician 0.45 185 \$ 33,055 \$ - \$ Moodie, Christy Personal Care Pre K Para Professional 0.46 77 \$ 5,024 \$ - <t< td=""><td></td><td>•</td><td></td><td></td><td></td><td></td><td></td><td></td><td>12,492</td></t<>		•							12,492
Martin, Lisa K Special Education Para Professional 1.00 192 \$ 22,499 \$ 4,126 \$ Martin, Therese M Executive Administrative Assistant 1.00 260 \$ 47,008 \$ 2,195 \$ Martin, Baker, Deirdre Personal Care Para Professional 1.00 170 \$ 16,352 \$ 1,510 \$ McIntosh, Brice N Technology Specialist 1.00 260 \$ 50,960 \$ - \$ McLean, Katie Payroll & Benefits Specialist 1.00 168 \$ 30,240 \$ - \$ McLure, Rhoda M Instruction, Assessment & Grants Director 1.00 192 \$ 21,164 \$ 540 \$ Millard, Kristen M Deaf & Blind Intervenor 1.00 192 \$ 23,3646 \$ 1,000 \$ \$ - \$ Miller, Nicole M REACH Coordinator 1.00 126 \$ 52,874 \$ - \$ Modie, Christy Personal Care Pre K Para Professional 0.46 77 \$ 5,024 \$ - \$ Negrin-Vartanian, Andrea Special Education Teacher <									82,267
Martin, Therese M Executive Administrative Assistant 1.00 260 \$ 47,008 \$ 2,195 \$ Martin-Baker, Deirdre Personal Care Para Professional 1.00 170 \$ 16,352 \$ 1,510 \$ McIntosh, Brice N Technology Specialist 1.00 260 \$ 50,960 \$ - \$ McLean, Katie Payroll & Benefits Specialist 1.00 260 \$ 81,891 \$ - \$ McLean, Katie Para Professional 1.00 192 \$ 21,164 \$ 540 \$ Millard, Kristen M Deaf & Blind Intervenor 1.00 192 \$ 33,646 \$ 1.00 \$ Miller, Nicole M REACH Coordinator 1.00 192 \$ 33,645 \$ - \$ Modie, Christy Personal Care Pre K Para Professional 0.45 185 \$ 33,065 - \$ Negrin-Vartanian, Andrea Special Education Teacher 1.00 185 \$ 65,610 \$ - \$ Nichols, Pet						•		•	26,625
Martin-Baker, Deirdre Personal Care Para Professional 1.00 170 \$ 16,352 \$ 1,510 \$ McIntosh, Brice N Technology Specialist 1.00 260 \$ 50,960 \$ - \$ McLean, Katie Payroll & Benefits Specialist 1.00 168 \$ 30,240 \$ - \$ McLure, Rhoda M Instruction, Assessment & Grants Director 1.00 168 \$ 31,646 \$ 5 1,000 \$ 33,646 \$ 1,000 \$ 33,646 \$ 1,000 \$ \$ 33,646 \$ 1,000 \$ \$ 33,646 \$ 1,000 \$		•				•			49,203
McIntosh, Brice N Technology Specialist 1.00 260 \$ 50,960 \$ - \$ McLean, Katie Payroll & Benefits Specialist 1.00 168 \$ 30,240 \$ - \$ McLure, Rhoda M Instruction, Assessment & Grants Director 1.00 260 \$ 81,891 \$ - \$ Meservey, Annette M Para Professional 1.00 192 \$ 21,164 \$ 540 \$ Millard, Kristen M Deaf & Blind Intervenor 1.00 192 \$ 33,646 \$ 1,000 \$ Miltchell, Katherine L Educational Diagnostician 0.45 1.85 \$ 33,065 \$ - \$ Moodie, Christy Personal Care Pre K Para Professional 0.46 77 \$ 5,024 \$ - \$ Nelson, Danya J Literacy/Math Interventionist 1.00 188 \$ 44,457 \$ 200 \$ Nichols, Peter J Long Term Substitute 1.00 180 \$ 27,600 \$ - \$,					•			17,862
McLean, Katie Payroll & Benefits Specialist 1.00 168 \$ 30,240 \$ - \$ McLure, Rhoda M Instruction, Assessment & Grants Director 1.00 260 \$ 81,891 \$ - \$ Meservey, Annette M Para Professional 1.00 192 \$ 21,164 \$ 540 \$ Millard, Kristen M Deaf & Blind Intervenor 1.00 192 \$ 33,646 \$ 1,000 \$ Miller, Nicole M REACH Coordinator 1.00 260 \$ 52,874 \$ - \$ Moodie, Christy Personal Care Pre K Para Professional 0.45 185 \$ 33,065 \$ - \$ Negrin-Vartanian, Andrea Special Education Teacher 1.00 185 \$ 65,610 \$ - \$ Nelson, Danya J Literacy/Math Interventionist 1.00 185 \$ 44,457 \$ 200 \$ Norheim, Carter J Long Term Substitute 1.00 230 \$ 27,600 \$ - \$ <									50,960
McLure, Rhoda M Instruction, Assessment & Grants Director 1.00 260 \$ 81,891 \$ - \$ Meservey, Annette M Para Professional 1.00 192 \$ 21,164 \$ 540 \$ Millard, Kristen M Deaf & Blind Intervenor 1.00 192 \$ 33,646 \$ 1,000 \$ Miller, Nicole M REACH Coordinator 1.00 260 \$ 52,874 \$ - \$ Mitchell, Katherine L Educational Diagnostician 0.45 185 \$ 33,065 \$ - \$ Moodie, Christy Personal Care Pre K Para Professional 0.46 77 \$ 5,024 \$ - \$ Negrin-Vartanian, Andrea Special Education Teacher 1.00 185 \$ 65,610 \$ - \$ Nelson, Danya J Literacy/Math Interventionist 1.00 185 \$ 44,457 \$ 200 \$ Nichols, Peter J Long Term Substitute 1.00 260 \$ - \$ 4,000 \$ O'Neill, Beverly A Personal Care Para Professional 1.00 203 \$ 27,600 \$ - \$ Olson, Jennifer A Work Based Learning Coordinator <td></td> <td></td> <td></td> <td></td> <td>-</td> <td>•</td> <td></td> <td></td> <td>30,240</td>					-	•			30,240
Meservey, Annette M Para Professional 1.00 192 \$ 21,164 \$ 540 \$ Millard, Kristen M Deaf & Blind Intervenor 1.00 192 \$ 33,646 \$ 1,000 \$ Millard, Kristen M Deaf & Blind Intervenor 1.00 260 \$ 52,874 \$ - \$ Miller, Nicole M REACH Coordinator 0.01 260 \$ 52,874 \$ - \$ Mitchell, Katherine L Educational Diagnostician 0.45 185 \$ 33,065 \$ - \$ Moodie, Christy Personal Care Pre K Para Professional 0.46 77 \$ 5,024 \$ - \$ Negrin-Vartanian, Andrea Special Education Teacher 1.00 185 \$ 65,610 \$ - \$ Nelson, Danya J Literacy/Math Interventionist 1.00 185 \$ 44,457 \$ 200 \$ Nichols, Peter J Long Term Substitute 1.00 260 \$ - \$ 4,000 \$ O'Neill, Beverly A Personal Care Para Professional 1.00 230 \$ 27,600 \$ - \$ Olson, Jennifer A Work Based Learning Coordinator 1.0	· · · · · · · · · · · · · · · · · · ·								81,891
Millard, Kristen MDeaf & Blind Intervenor1.00192\$33,646\$1,000\$Miller, Nicole MREACH Coordinator1.00260\$52,874\$-\$Mitchell, Katherine LEducational Diagnostician0.45185\$33,065\$-\$Moodie, ChristyPersonal Care Pre K Para Professional0.4677\$5,024\$-\$Negrin-Vartanian, AndreaSpecial Education Teacher1.00185\$65,610\$-\$Nelson, Danya JLiteracy/Math Interventionist1.00185\$44,457\$200\$\$Nichols, Peter JLong Term Substitute1.00260\$-\$									21,704
Miller, Nicole MREACH Coordinator1.00260\$52,874\$.\$Mitchell, Katherine LEducational Diagnostician0.451.85\$33,065\$.\$Moodie, ChristyPersonal Care Pre K Para Professional0.46777\$5,024\$.\$Negrin-Vartanian, AndreaSpecial Education Teacher1.001.85\$65,610\$.\$.\$Nelson, Danya JLiteracy/Math Interventionist1.001.85\$44,457\$200\$\$.\$.\$.\$.\$.\$.\$.\$.\$.\$\$\$\$\$\$\$\$\$	•								34,646
Mitchell, Katherine LEducational Diagnostician0.451.85\$33,065\$.<\$.\$Moodie, ChristyPersonal Care Pre K Para Professional0.4677\$5,024\$.\$\$\$\$\$\$\$<									52,874
Moodie, ChristyPersonal Care Pre K Para Professional0.4677\$5,024\$\$\$Negrin-Vartanian, AndreaSpecial Education Teacher1.00185\$65,610\$\$\$\$Nelson, Danya JLiteracy/Math Interventionist1.00185\$44,457\$200\$\$Nichols, Peter JLong Term Substitute1.00260\$-\$ <td></td> <td></td> <td></td> <td></td> <td></td> <td></td> <td></td> <td></td> <td>33,065</td>									33,065
Negrin-Vartanian, AndreaSpecial Education Teacher1.00185\$65,610\$\$\$\$Nelson, Danya JLiteracy/Math Interventionist1.00185\$44,457\$200\$\$Nichols, Peter JLong Term Substitute1.00260\$-\$4,000\$\$Norheim, Carter JTechnology Specialist1.00230\$27,600\$-\$ </td <td></td> <td>ç</td> <td></td> <td></td> <td>-</td> <td></td> <td></td> <td></td> <td>5,005</td>		ç			-				5,005
Nelson, Danya JLiteracy/Math Interventionist1.00185\$ 44,457\$ 200\$Nichols, Peter JLong Term Substitute1.00260\$-\$ 4,000\$Norheim, Carter JTechnology Specialist1.00230\$ 27,600\$-\$\$O'Neill, Beverly APersonal Care Para Professional1.00192\$ 22,835\$ 325\$\$Olson, Jennifer AWork Based Learning Coordinator1.00185\$ 51,897\$ -\$\$Osgood, Cynthia LSpecial Education Teacher1.00185\$ 49,835\$ 1,520\$\$Parent, Kate EPara educator1.0089\$ 10,579\$ -\$\$Pembroke, Richard Jr.Chief Financial Officer1.00260\$ 105,000\$ 6,452\$ 1Picard, Judith WPersonal Care Para Professional1.00185\$ 37,464\$ 1,380\$									65,610
Nichols, Peter JLong Term Substitute1.00260\$\$4,000\$Norheim, Carter JTechnology Specialist1.00230\$27,600\$\$\$\$O'Neill, Beverly APersonal Care Para Professional1.001.001.02\$22,833\$325\$\$Olson, Jennifer AWork Based Learning Coordinator1.001.001.85\$51,897\$-\$\$Osgood, Cynthia LSpecial Education Teacher1.001.85\$49,835\$1,520\$\$\$Parent, Kate EPara educator1.0088\$105,790\$-\$ </td <td>0 /</td> <td></td> <td></td> <td></td> <td></td> <td>•</td> <td></td> <td></td> <td>44,657</td>	0 /					•			44,657
Norheim, Carter JTechnology Specialist1.00230\$27,600\$.\$O'Neill, Beverly APersonal Care Para Professional1.00192\$22,835\$325\$Olson, Jennifer AWork Based Learning Coordinator1.00185\$51,897\$-\$Osgood, Cynthia LSpecial Education Teacher1.00185\$49,835\$1,520\$Parent, Kate EPara educator1.0089\$10,579\$-\$Pembroke, Richard Jr.Chief Financial Officer1.00260\$105,000\$6,452\$1Picard, Judith WPersonal Care Para Professional1.00192\$24,481\$60\$Price, Erika MSpeech Language Pathologist Assistant1.00185\$37,464\$1,380\$	•	• •							 4,000
O'Neill, Beverly APersonal Care Para Professional1.00192\$22,835\$325\$Olson, Jennifer AWork Based Learning Coordinator1.00185\$51,897\$\$\$\$Osgood, Cynthia LSpecial Education Teacher1.00185\$49,835\$1,520\$Parent, Kate EPara educator1.0089\$10,579\$-\$Pembroke, Richard Jr.Chief Financial Officer1.00260\$105,000\$6,452\$1Picard, Judith WPersonal Care Para Professional1.00192\$24,481\$60\$Price, Erika MSpeech Language Pathologist Assistant1.00185\$37,464\$1,380\$		-			-			•	
Olson, Jennifer AWork Based Learning Coordinator1.00185\$51,897\$\$\$\$Osgood, Cynthia LSpecial Education Teacher1.00185\$49,835\$1,520\$Parent, Kate EPara educator1.0089\$10,579\$\$\$\$Pembroke, Richard Jr.Chief Financial Officer1.00260\$105,000\$6,452\$1Picard, Judith WPersonal Care Para Professional1.00192\$24,481\$60\$Price, Erika MSpeech Language Pathologist Assistant1.00185\$37,464\$1,380\$	·	5, 1							27,600
Osgood, Cynthia LSpecial Education Teacher1.00185\$ 49,835\$ 1,520\$Parent, Kate EPara educator1.0089\$ 10,579\$ -\$\$Pembroke, Richard Jr.Chief Financial Officer1.00260\$ 105,000\$ 6,452\$ 10Picard, Judith WPersonal Care Para Professional1.00192\$ 24,481\$ 60\$Price, Erika MSpeech Language Pathologist Assistant1.00185\$ 37,464\$ 1,380\$	· ·								23,160
Parent, Kate EPara educator1.0089\$10,579\$\$\$Pembroke, Richard Jr.Chief Financial Officer1.00260\$105,000\$6,452\$1Picard, Judith WPersonal Care Para Professional1.00192\$24,481\$60\$Price, Erika MSpeech Language Pathologist Assistant1.00185\$37,464\$1,380\$	•	5							51,897
Pembroke, Richard Jr.Chief Financial Officer1.00260\$ 105,000\$ 6,452\$ 1Picard, Judith WPersonal Care Para Professional1.00192\$ 24,481\$ 60\$Price, Erika MSpeech Language Pathologist Assistant1.00185\$ 37,464\$ 1,380\$		•						1,520	 51,355
Picard, Judith WPersonal Care Para Professional1.00192\$ 24,481\$ 60\$Price, Erika MSpeech Language Pathologist Assistant1.00185\$ 37,464\$ 1,380\$								-	10,579
Price, Erika MSpeech Language Pathologist Assistant1.00185\$ 37,464\$ 1,380\$					-				111,452
									24,541
	•								38,844
	Putvain, Kelly A	Personal Care Para Professional	1.00					-	\$ 21,948 22,464

Orleans Southwest Supervisory Union

2017-2018 Employee Report

			Position	Contract	S	tipend		Total
Name	Description	FTE	Days	Amount	A	mount	4	Amount
Roy, Ruth M	Physical Therapist	0.60	185	\$ 45,165	\$	-	\$	45,165
Safford, Douglas W	Special Education Para Professional	1.00	158	\$ 18,780	\$	-	\$	18,780
Sciara, Rebecca	ELL Tutor/Translator	0.52	57	\$ 4,104	\$	-	\$	4,104
Shedd, Sonya M	Special Education Teacher	1.00	185	\$ 59,605	\$	-	\$	59,605
Simpson, Jennifer L	Behavior Specialist	1.00	202	\$ 26,597	\$	10,119	\$	36,716
Smith , John JR	Chief Financial Officer	1.00	20	\$ 7,538	\$	-	\$	7,538
Smith, Angela	Payroll & Benefits Specialist	1.00	95	\$ 15,200	\$	-	\$	15,200
Smith, Kevin J	Special Education Teacher	1.00	185	\$ 55,034	\$	1,770	\$	56,804
Smith, Tammi S	Personal Care Para Professional	1.00	192	\$ 21,164	\$	350	\$	21,514
Smith, Valerie L	Special Education Para Professional	1.00	192	\$ 21,464	\$	-	\$	21,464
Steenkamp, Susanna M	Special Education Teacher	1.00	185	\$ 65,610	\$	-	\$	65,610
Stoudt, Lisa M	Educational Diagnostician	1.00	185	\$ 52,434	\$	-	\$	52,434
Thompson, Amy C	Special Education Para Professional	0.50	159	\$ 11,720	\$	-	\$	11,720
Tousant, Diana D	Special Education Para Professional	1.00	192	\$ 19,931	\$	-	\$	19,931
Valcour, Francinne D	Work Based Learning Coordinator	0.50	185	\$ 30,654	\$	-	\$	30,654
Ward, Jennifer L	Special Education Para Professional	1.00	192	\$ 23,386	\$	1,000	\$	24,386
Webster, Wanda J	Administrative Assistant	1.00	260	\$ 35,547	\$	-	\$	35,547
Williams, Amy J	Special Education Para Professional	1.00	192	\$ 26,342	\$	2,055	\$	28,398
Wilson, Craig A	Special Education Teacher	1.00	185	\$ 59,336	\$	4,545	\$	63,881
Wright, Heather D	Special Education Teacher	1.00	185	\$ 62,473	\$	3,300	\$	65,773
Young, Tara R	Early Childhood Para Professional	0.43	124	\$ 10,528	\$	-	\$	10,528
Young, Tara R	REACH Site Coordinator	0.50	260	\$ 15,256	\$	-	\$	15,256
			Total:	\$ 4,357,035	\$	138,886	\$ 4	1,495,920

Craftsbury School District Craftsbury Academy Craftsbury Common, VT 05827 Non-Profit Organization U.S. Postage Paid Craftsbury Common, VT Permit NO. 4